Grantee: New Orleans, LA

Grant: B-13-MS-22-0001

January 1, 2018 thru March 31, 2018 Performance Report





Grant Number:

B-13-MS-22-0001

Grantee Name: New Orleans, LA

Grant Award Amount: \$15,031,000.00

LOCCS Authorized Amount: \$15,031,000.00

Total Budget: \$15,031,000.00

Disasters:

Declaration Number

FEMA-4080-LA FEMA-4041-LA FEMA-4015-LA

Narratives

Disaster Damage:

On Wednesday, August 29, 2012, Hurricane Isaac made landfall on the Louisiana Coast as a Category 1 Hurricane causing substantial and widespread wind damage and flooding in the City of New Orleans, leaving the majority of the city's residents, businesses, and streets without electrical power for days. The storm stalled over Southern Louisiana over a 48-hour period, at times moving as slowly as 6 miles per hour. During the storm high winds and continuous rainfall produced by Hurricane Isaac caused significant damage to the City of New Orleans. The hurricane force winds downed power lines, trees, and light poles, and created massive disaster related debris within the City's rights of way. Storm surges caused serious damages to facilities and infrastructure located outside of the City's levee protection systems.

Obligation Date:

Contract End Date:

Estimated PI/RL Funds:

04/21/2016

Active

\$0.00

Grant Status:

Recovery Needs:

Hurricane Isaac was primarily a slow moving, heavy rain and high wind event. As a result, substantial costs were incurred in repairing damage to the City's drainage system, which had been clogged with debris from the storm, removing debris from roadways and public areas, collecting debris from private property, repairing water damage to public buildings, restoring street signals and street lights, and performing other repair and cleanup activities.

These activities were undertaken with the assistance of the Federal Emergency Management Agency (FEMA) which assisted in assessing damage and providing funding to begin the recovery process. Therefore, the bulk of the funds subject to this Action Plan will be utilized to meet the City's cost share responsibilities to FEMA, to reimburse the City for eligible expenses of storm recovery, and to complete the activities that were not fully funded by FEMA.

The City took actions to provide temporary housing to persons displaced by Hurricane Isaac. In addition, the City's housing officials conducted field visits and site visits of assisted housing units across the City and found no significant damage.

The City obtained from HUD, FEMA, and the State of Louisiana additional data for estimates of damage to Owner Occupied Housing and Rental Units. That information confirmed the field inspections conducted by the City after the Hurricane. The vast majority of the damage to owner occupied properties was minor – 92% of the Owner Occupied Housing had losses that averaged \$687.00. HUD ESTIMATE OF DAMAGE TO OWNER OCCUPIED PROPERTIES

Damage Category Count Total Loss Average Loss Minor-Low 7876 \$ 5,412,345 \$ 687 Minor-High 471

Award Date:

Review by HUD: Original - In Progress

QPR Contact: No QPR Contact Found



```
$ 2,151,139
$ 4,567
Major-High
52
$
   533.275
$10,255
Major-Low
74
$
   793,167
$10,718
Severe
25
$
   802,434
$32.097
Grand Total
8498
$9,692,359
$ 1,141
```

Nearly 80% of the estimated 3441 rental units damaged during the Storm had moderate damage. FEMA ESTIMATE OF DAMAGED RENTAL UNITS

ORLEANS PARISH Moderate Major Substantial Destroyed Grand Total Grand Total 2750 154 533 4 3441

In an effort to utilize the scarce resources available for housing activities, the City has implemented a comprehensive approach to improving substandard housing, particularly those units damaged by declared disasters. To that end, the City works with its stakeholders to identify both disaster and also non-disaster federal, state, corporate, and nonprofit funding sources available to assist residents in their recovery efforts.

In December 2012, the City issued a Request for Proposals to award HOME funds for eligible activities including rehabilitation of substandard occupied rental properties. None of the applications identified Hurricane Isaac as a factor in the need for rehabilitation funding.

Recently the City awarded nearly \$5 million of its HOME allocation to not-for-profit organizations who perform Owner Occupied Rehabilitation programs. These organizations assist low-income homeowners who either are displaced because they do not have sufficient resources to complete repairs to their homes or are living in substandard conditions because they do not have the financial resources to undertake repairs to their homes. These organizations will prioritize low-income homeowners who are unable to return to their homes because of damage caused by disasters including Hurricane Isaac.

These organizations received funding based upon performance under prior contracts and have demonstrated the capacity to manage these funds, to complete rehabilitation of homes, and to serve those households with the greatest need.

Overall Total Projected Budget from All Sources	This Report Period N/A	To Date \$15,031,000.00
Total Budget	\$0.00	\$15,031,000.00
Total Obligated	\$0.00	\$15,031,000.00
Total Funds Drawdown	\$430,748.40	\$7,392,531.06
Program Funds Drawdown	\$430,748.40	\$7,392,531.06
Program Income Drawdown	\$0.00	\$0.00
Program Income Received	\$0.00	\$0.00
Total Funds Expended	\$0.00	\$6,046,010.12
Most Impacted and Distressed Expended	\$0.00	\$0.00
Match Contributed	\$0.00	\$0.00



Progress Toward Required Numeric Targets

Requirement	Target	Actual
Overall Benefit Percentage (Projected)		63.00%
Overall Benefit Percentage (Actual)		37.80%
Minimum Non-Federal Match	\$0.00	\$0.00
Limit on Public Services	\$2,254,650.00	\$0.00
Limit on Admin/Planning	\$3,006,200.00	\$508,907.33
Limit on State Admin	\$0.00	\$508,907.33
Most Impacted and Distressed Threshold (Projected)	\$9,138,848.00	\$0.00

Overall Progress Narrative:

The City of New Orleans has continued to focus on the implementation of the Round 2 activities during this quarter. Construction is ongoing at all three sites and all are scheduled to be completed in 2018. Contracts and amendments were executed during the previous quarter for construction, geotechnical engineering and materials testing services, and AE services. The first expenditures were submitted for reimbursement during this quarter. The City had expenditures totaling \$430,748.40. Funds requested this quarter were for the following Round 2 expenses: Administrative - \$7,722.31;

Infrastructure - Drainage Point Repairs - \$203,482.21; and

Public Facilities - DPW Maintenance Administration Building - \$219,543.88.

In addition, the City has completed the revisions to the DRGR data requested by HUD on April 6, 2018, in order to implement the Cumulative Disbursement Process.

Project Summary			
Project #, Project Title	This Report Period	To Date	
	Program Funds Drawdown	Project Funds Budgeted	Program Funds Drawdown
9999, Restricted Balance	\$0.00	\$0.00	\$0.00
GO, Grant Oversight Round 1	\$0.00	\$0.00	\$0.00
R1-ADMIN, Administrative-Round 1	\$0.00	\$639,402.36	\$258,980.59
R1-ADMIN(Ext), Administrative-Round 1(Ext)	\$0.00	\$0.00	\$35,784.45
R1-ADMIN(Ext2), Administrative-Round 1(Ext2)	\$0.00	\$0.00	\$206,419.98
R1-CB, Infrastructure Round 1	\$0.00	\$1,616,745.25	\$1,616,745.25
R1-DEMO, Public Services Round 1	\$0.00	\$660,136.14	\$660,136.14
R1-DPR, Public Facilities Round 1	\$0.00	\$256,644.20	\$223,444.20
R1-DPR(Ext), Public Facilities Round 1 (Ext)	\$0.00	\$0.00	\$33,200.00
R1-DRM, Infrastructure Round 1	\$0.00	\$1,790,757.31	\$1,790,757.31
R1-EFPR-JOC, Public Facilities Round 1	\$0.00	\$94,996.67	\$94,996.67
R1-FAL, Public Services Round 1	\$0.00	\$2,041,318.07	\$2,041,318.07



R1-NOMA-ER, NOMA-Emergency Repairs	\$0.00	\$0.00	\$0.00
R2 INF, Infrastructure Round 2	\$203,482.21	\$6,598,010.00	\$203,482.21
R2-Administration, Administrative-Round 2	\$7,722.31	\$112,147.64	\$7,722.31
R2-PF, Public Facilities Round 2	\$219,543.88	\$1,220,842.36	\$219,543.88



Activities

Project # / Title: GO / Grant Oversight Round 1

Grantee Activity Number:	GO-CB
Activity Title:	Grant Oversight-CB
Activitiy Category:	Activity Status:
Planning	Under Way
Project Number:	Project Title:
GO	Grant Oversight Round 1
Projected Start Date:	Projected End Date:
04/22/2014	04/21/2016
Benefit Type: Area Benefit (Census)	Completed Activity Actual End Date:

National Objective: N/A Responsible Organization:

City of New Orleans

Overall	Jan 1 thru Mar 31, 2018	To Date
Total Projected Budget from All Sources	N/A	\$0.00
Total Budget	\$0.00	\$0.00
Total Obligated	\$0.00	\$0.00
Total Funds Drawdown	\$0.00	\$0.00
Program Funds Drawdown	\$0.00	\$0.00
Program Income Drawdown	\$0.00	\$0.00
Program Income Received	\$0.00	\$0.00
Total Funds Expended	\$0.00	\$0.00
City of New Orleans	\$0.00	\$0.00
Most Impacted and Distressed Expended	\$0.00	\$0.00
Match Contributed	\$0.00	\$0.00

Activity Description:

The City of New Orleans procured Jacobs CSRS to identify and manage all of the grant related task for Isaac projects/Isaac repair work.

Location Description:

Citywide

Activity Progress Narrative:

There were no expenditures or activity to report for this quarter.



Accomplishments Performance Measures

No Accomplishments Performance Measures

Beneficiaries Performance Measures No Beneficiaries Performance Measures found.

Activity Locations No Activity Locations found.

Other Funding Sources Budgeted - Detail

No Other Match Funding Sources Found

Other Funding Sources

No Other Funding Sources Found Total Other Funding Sources



GO-DEMO

Activitiy Category:	Activity Status:
Planning	Under Way
Project Number:	Project Title:
GO	Grant Oversight Round 1
Projected Start Date:	Projected End Date:
04/22/2014	04/21/2016
Benefit Type: Area Benefit (Survey)	Completed Activity Actual End Date:
National Objective:	Responsible Organization:
N/A	City of New Orleans

Overall	Jan 1 thru Mar 31, 2018	To Date
Total Projected Budget from All Sources	N/A	\$0.00
Total Budget	\$0.00	\$0.00
Total Obligated	\$0.00	\$0.00
Total Funds Drawdown	\$0.00	\$0.00
Program Funds Drawdown	\$0.00	\$0.00
Program Income Drawdown	\$0.00	\$0.00
Program Income Received	\$0.00	\$0.00
Total Funds Expended	\$0.00	\$0.00
City of New Orleans	\$0.00	\$0.00
Most Impacted and Distressed Expended	\$0.00	\$0.00
Match Contributed	\$0.00	\$0.00

Activity Description:

The City of New Orleans procured Jacobs CSRS to identify and manage all of the grant related task for Isaac projects/Isaac repair work.

Location Description:

Citywide

Activity Progress Narrative:

There were no expenditures or activity to report during this quarter. There were no funds budgeted for this activity.

Accomplishments Performance Measures

No Accomplishments Performance Measures



Beneficiaries Performance Measures

No Beneficiaries Performance Measures found.

Activity Locations

No Activity Locations found.

Other Funding Sources Budgeted - Detail

No Other Match Funding Sources Found

Other Funding Sources No Other Funding Sources Found Total Other Funding Sources



GO-DR

Grants Oversight-DR

Activitiy Category:	Activity Status:
Planning	Under Way
Project Number:	Project Title:
GO	Grant Oversight Round 1
Projected Start Date:	Projected End Date:
04/22/2014	04/21/2016
Benefit Type: Area Benefit (Census)	Completed Activity Actual End Date:
National Objective:	Responsible Organization:
N/A	City of New Orleans

Overall	Jan 1 thru Mar 31, 2018	To Date
Total Projected Budget from All Sources	N/A	\$0.00
Total Budget	\$0.00	\$0.00
Total Obligated	\$0.00	\$0.00
Total Funds Drawdown	\$0.00	\$0.00
Program Funds Drawdown	\$0.00	\$0.00
Program Income Drawdown	\$0.00	\$0.00
Program Income Received	\$0.00	\$0.00
Total Funds Expended	\$0.00	\$0.00
City of New Orleans	\$0.00	\$0.00
Most Impacted and Distressed Expended	\$0.00	\$0.00
Match Contributed	\$0.00	\$0.00

Activity Description:

The City of New Orleans procured Jacobs CSRS to identify and manage all of the grant related task for Isaac projects/repair work.

Location Description:

Citywide

Activity Progress Narrative:

There were no expenditures or activity to report for this quarter. There were not funds budgeted for this activity.

Accomplishments Performance Measures

No Accomplishments Performance Measures



Beneficiaries Performance Measures

No Beneficiaries Performance Measures found.

Activity Locations

No Activity Locations found.

Other Funding Sources Budgeted - Detail

No Other Match Funding Sources Found

Other Funding Sources No Other Funding Sources Found Total Other Funding Sources



GO-FAL

Activitiy Category:	Activity Status:
Planning	Under Way
Project Number:	Project Title:
GO	Grant Oversight Round 1
Projected Start Date:	Projected End Date:
04/22/2014	04/21/2016
Benefit Type: Area Benefit (Census)	Completed Activity Actual End Date:
National Objective:	Responsible Organization:
N/A	City of New Orleans

Overall	Jan 1 thru Mar 31, 2018	To Date
Total Projected Budget from All Sources	N/A	\$0.00
Total Budget	\$0.00	\$0.00
Total Obligated	\$0.00	\$0.00
Total Funds Drawdown	\$0.00	\$0.00
Program Funds Drawdown	\$0.00	\$0.00
Program Income Drawdown	\$0.00	\$0.00
Program Income Received	\$0.00	\$0.00
Total Funds Expended	\$0.00	\$0.00
City of New Orleans	\$0.00	\$0.00
Most Impacted and Distressed Expended	\$0.00	\$0.00
Match Contributed	\$0.00	\$0.00

Activity Description:

Grant oversight costs associated with the Force Account Labor project.

Location Description:

Citywide

Activity Progress Narrative:

There were no activities or expenditures to report for this quarter. There were no funds budgeted for this activity.

Accomplishments Performance Measures

No Accomplishments Performance Measures



Beneficiaries Performance Measures

No Beneficiaries Performance Measures found.

Activity Locations

No Activity Locations found.

Other Funding Sources Budgeted - Detail

No Other Match Funding Sources Found

Other Funding Sources No Other Funding Sources Found Total Other Funding Sources Amount

Project # / Title: R1-ADMIN / Administrative-Round 1

Grantee Activity Number:	Admin-PD	
Activity Title:	Administration-Project Delivery	
Activitiy Category:	Activity Status:	
Administration	Under Way	
Project Number:	Project Title:	
R1-ADMIN	Administrative-Round 1	
Projected Start Date:	Projected End Date:	
04/21/2014	04/20/2016	
Benefit Type: N/A	Completed Activity Actual End Date:	
National Objective:	Responsible Organization:	
N/A	City of New Orleans	

Overall	Jan 1 thru Mar 31, 2018	To Date
Total Projected Budget from All Sources	N/A	\$152,897.12
Total Budget	\$0.00	\$152,897.12
Total Obligated	\$0.00	\$152,897.12
Total Funds Drawdown	\$0.00	\$152,897.12
Program Funds Drawdown	\$0.00	\$152,897.12
Program Income Drawdown	\$0.00	\$0.00
Program Income Received	\$0.00	\$0.00
Total Funds Expended	\$0.00	\$152,897.12
City of New Orleans	\$0.00	\$152,897.12



Most Impacted and Distressed Expended	\$0.00	\$0.00
Match Contributed	\$0.00	\$0.00

The City of New Orleans will use a project manager to directly manage and deliver all Hurricane Isaac projects as outlined in the City's action plan. Major tasks will include meetings with A/E to provide design guidance on City Standards/Specifications, perform routine site visits to ensure contractors are performing adequately and following City standards, process invoices and all project paperwork needed to implement a project from start to closeout, etc.

Location Description:

Citywide

Activity Progress Narrative:

There were no expenditures to report for this quarter. All funds budgeted have been expended.

Accomplishments Performance Measures

No Accomplishments Performance Measures

Beneficiaries Performance Measures

No Beneficiaries Performance Measures found.

Activity Locations

No Activity Locations found.

Other Funding Sources Budgeted - Detail

No Other Match Funding Sources Found

Other Funding Sources No Other Funding Sources Found

Total Other Funding Sources



GEN ADM-1 Administrative Activities

Activitiy Category:	Activity Status:
Administration	Under Way
Project Number:	Project Title:
R1-ADMIN	Administrative-Round 1
Projected Start Date:	Projected End Date:
04/22/2014	04/21/2016
Benefit Type: N/A	Completed Activity Actual End Date:
National Objective:	Responsible Organization:
N/A	City of New Orleans

Overall	Jan 1 thru Mar 31, 2018	To Date
Total Projected Budget from All Sources	N/A	\$106,083.47
Total Budget	\$0.00	\$106,083.47
Total Obligated	\$0.00	\$106,083.47
Total Funds Drawdown	\$0.00	\$106,083.47
Program Funds Drawdown	\$0.00	\$106,083.47
Program Income Drawdown	\$0.00	\$0.00
Program Income Received	\$0.00	\$0.00
Total Funds Expended	\$0.00	\$141,456.41
City of New Orleans	\$0.00	\$141,456.41
Most Impacted and Distressed Expended	\$0.00	\$0.00
Match Contributed	\$0.00	\$0.00

Activity Description:

The City of New Orleans will use a Disaster Recovery Analyst in conjunction with the project manager to ensure that all documentation for the Isaac program is filed correctly (both electronic and hard copies), to input information into DRGR in a timely and appropriate fashion in order to comply with federal regulations and drawdown funds.

Other expenses include travel and training for the PM and DR Analyst. In order to spend CDBG Funds, all activities must be environmentally cleared prior to spending the funds. Expenses were incurred as a result of this ERR process. The use of the grant management team, Jacobs CSRS, was needed to help identify the proper documentation needed to draw down CDBG grant funds.

Location Description:

Citywide

Activity Progress Narrative:

There were no expenditures to report for this quarter. All funds budgeted have been expended.



Accomplishments Performance Measures

No Accomplishments Performance Measures

Beneficiaries Performance Measures

No Beneficiaries Performance Measures found.

Activity Locations

No Activity Locations found.

Other Funding Sources Budgeted - Detail

No Other Match Funding Sources Found

Other Funding Sources No Other Funding Sources Found Total Other Funding Sources Amount

Project # / Title: R1-ADMIN(Ext) / Administrative-Round 1(Ext)

Grantee Activity Number:	Admin-PDE	
Activity Title:	Administrative Activities-E	
Activitiy Category:	Activity Status:	
Administration	Under Way	
Project Number:	Project Title:	
R1-ADMIN(Ext)	Administrative-Round 1(Ext)	
Projected Start Date:	Projected End Date:	
04/22/2014	12/31/2016	
Benefit Type: N/A	Completed Activity Actual End Date:	
National Objective:	Responsible Organization:	
N/A	City of New Orleans	

Overall	Jan 1 thru Mar 31, 2018	To Date
Total Projected Budget from All Sources	N/A	\$14,288.99
Total Budget	\$0.00	\$14,288.99
Total Obligated	\$0.00	\$14,288.99
Total Funds Drawdown	\$0.00	\$14,288.99
Program Funds Drawdown	\$0.00	\$14,288.99



Program Income Drawdown	\$0.00	\$0.00
Program Income Received	\$0.00	\$0.00
Total Funds Expended	\$0.00	\$12,310.90
City of New Orleans	\$0.00	\$12,310.90
Most Impacted and Distressed Expended	\$0.00	\$0.00
Match Contributed	\$0.00	\$0.00

The City of New Orleans will use a project manager to directly manage and deliver all Hurricane Isaac projects as outlined in the City's action plan. Major tasks will include meetings with A/E to provide design guidance on City Standards/Specifications, perform routine site visits to ensure contractors are performing adequately and following City standards, process invoices and all project paperwork needed to implement a project from start to closeout, etc.

17

Location Description:

Citywide

Activity Progress Narrative:

There were no activities or expenditures to report for this quarter.

Accomplishments Performance Measures

No Accomplishments Performance Measures

Beneficiaries Performance Measures

No Beneficiaries Performance Measures found.

Activity Locations

No Activity Locations found.

Other Funding Sources Budgeted - Detail

No Other Match Funding Sources Found

Other Funding Sources

No Other Funding Sources Found Total Other Funding Sources





GEN-ADM-1E Administrative Activities-E

Activitiy Category:	Activity Status:
Administration	Under Way
Project Number:	Project Title:
R1-ADMIN(Ext)	Administrative-Round 1(Ext)
Projected Start Date:	Projected End Date:
04/22/2014	12/31/2016
Benefit Type: N/A	Completed Activity Actual End Date:
National Objective:	Responsible Organization:
N/A	City of New Orleans

Overall	Jan 1 thru Mar 31, 2018	To Date
Total Projected Budget from All Sources	N/A	\$21,495.46
Total Budget	\$0.00	\$21,495.46
Total Obligated	\$0.00	\$21,495.46
Total Funds Drawdown	\$0.00	\$21,495.46
Program Funds Drawdown	\$0.00	\$21,495.46
Program Income Drawdown	\$0.00	\$0.00
Program Income Received	\$0.00	\$0.00
Total Funds Expended	\$0.00	\$21,495.46
City of New Orleans	\$0.00	\$21,495.46
Most Impacted and Distressed Expended	\$0.00	\$0.00
Match Contributed	\$0.00	\$0.00

Activity Description:

The City of New Orleans will use a Disaster Recovery Analyst in conjunction with the project manager to ensure that all documentation for the Isaac program is filed correctly (both electronic and hard copies), to input information into DRGR in a timely and appropriate fashion in order to comply with federal regulations and drawdown funds.

Other expenses include travel and training for the PM and DR Analyst. In order to spend CDBG Funds, all activities must be environmentally cleared prior to spending the funds. Expenses were incurred as a result of this ERR process. The use of the grant management team, Jacobs CSRS, was needed to help identify the proper documentation needed to draw down CDBG grant funds.

Location Description:

Citywide

Activity Progress Narrative:

There were no expenditures or activity to report for this quarter. All funds budgeted have been expended.



Accomplishments Performance Measures

No Accomplishments Performance Measures

Beneficiaries Performance Measures

No Beneficiaries Performance Measures found.

Activity Locations

No Activity Locations found.

Other Funding Sources Budgeted - Detail

No Other Match Funding Sources Found

Other Funding Sources No Other Funding Sources Found Total Other Funding Sources Amount

Project # / Title: R1-ADMIN(Ext2) / Administrative-Round 1(Ext2)

Grantee Activity Number:	Admin-PD E2	
Activity Title:	Admin -Prog Delivery E2	
Activitiy Category:	Activity Status:	
Administration	Under Way	
Project Number:	Project Title:	
R1-ADMIN(Ext2)	Administrative-Round 1(Ext2)	
Projected Start Date:	Projected End Date:	
04/22/2014	12/31/2017	
Benefit Type: N/A	Completed Activity Actual End Date:	
National Objective:	Responsible Organization:	
N/A	City of New Orleans	

Overall	Jan 1 thru Mar 31, 2018	To Date
Total Projected Budget from All Sources	N/A	\$117,216.25
Total Budget	\$0.00	\$117,216.25
Total Obligated	\$0.00	\$117,216.25
Total Funds Drawdown	\$0.00	\$115,640.14
Program Funds Drawdown	\$0.00	\$115,640.14



Program Income Drawdown	\$0.00	\$0.00
Program Income Received	\$0.00	\$0.00
Total Funds Expended	\$0.00	\$115,640.14
City of New Orleans	\$0.00	\$115,640.14
Most Impacted and Distressed Expended	\$0.00	\$0.00
Match Contributed	\$0.00	\$0.00

The City of New Orleans will use a project manager to directly manage and deliver all Hurricane Isaac projects as outlined in the City's action plan. Major tasks will include meetings with A/E to provide design guidance on City Standards/Specifications, perform routine site visits to ensure contractors are performing adequately and following City standards, process invoices and all project paperwork needed to implement a project from start to closeout, etc.

Location Description:

Citywide

Activity Progress Narrative:

There were no expenditures or activites for report for this quarter.

Accomplishments Performance Measures

No Accomplishments Performance Measures

Beneficiaries Performance Measures

No Beneficiaries Performance Measures found.

Activity Locations

No Activity Locations found.

Other Funding Sources Budgeted - Detail

No Other Match Funding Sources Found

Other Funding Sources No Other Funding Sources Found Total Other Funding Sources



Activitiy Category:	Activity Status:
Administration	Under Way
Project Number:	Project Title:
R1-ADMIN(Ext2)	Administrative-Round 1(Ext2)
Projected Start Date:	Projected End Date:
04/22/2014	12/31/2017
Benefit Type: N/A	Completed Activity Actual End Date:
National Objective:	Responsible Organization:
N/A	City of New Orleans

Overall	Jan 1 thru Mar 31, 2018	To Date
Total Projected Budget from All Sources	N/A	\$227,421.07
Total Budget	\$0.00	\$227,421.07
Total Obligated	\$0.00	\$227,421.07
Total Funds Drawdown	\$0.00	\$90,779.84
Program Funds Drawdown	\$0.00	\$90,779.84
Program Income Drawdown	\$0.00	\$0.00
Program Income Received	\$0.00	\$0.00
Total Funds Expended	\$0.00	\$90,729.84
City of New Orleans	\$0.00	\$90,729.84
Most Impacted and Distressed Expended	\$0.00	\$0.00
Match Contributed	\$0.00	\$0.00

The City of New Orleans will use a Disaster Recovery Analyst in conjunction with the project manager to ensure that all documentation for the Isaac program is filed correctly (both electronic and hard copies), to input information into DRGR in a timely and appropriate fashion in order to comply with federal regulations and drawdown funds.

Other expenses include travel and training for the PM and DR Analyst. In order to spend CDBG Funds, all activities must be environmentally cleared prior to spending the funds. Expenses were incurred as a result of this ERR process. The use of the grant management team, GCR, was needed to help develop and update Procurement policies and procedures as well as provide training for staff.

Location Description:

Citywide

Activity Progress Narrative:

There were no expenditures or activity to report for this quarter.





Accomplishments Performance Measures

No Accomplishments Performance Measures

Beneficiaries Performance Measures

No Beneficiaries Performance Measures found.

Activity Locations

No Activity Locations found.

Other Funding Sources Budgeted - Detail

No Other Match Funding Sources Found

Other Funding Sources No Other Funding Sources Found Total Other Funding Sources Amount

Project # / Title: R1-CB / Infrastructure Round 1

Grantee Activity Number:	CB-1
Activity Title:	Catch Basins
Activitiy Category:	Activity Status:
Debris removal	Under Way
Project Number:	Project Title:
R1-CB	Infrastructure Round 1
Projected Start Date:	Projected End Date:
04/22/2014	04/21/2016
Benefit Type: Area Benefit (Census)	Completed Activity Actual End Date:
National Objective:	Responsible Organization:
Low/Mod	City of New Orleans

Overall Total Projected Budget from All Sources	Jan 1 thru Mar 31, 2018 N/A	To Date \$1,616,745.25
Total Budget	\$0.00	\$1,616,745.25
Total Obligated	\$0.00	\$1,616,745.25
Total Funds Drawdown	\$0.00	\$1,616,745.25
Program Funds Drawdown	\$0.00	\$1,616,745.25



Program Income Drawdown	\$0.00	\$0.00
Program Income Received	\$0.00	\$0.00
Total Funds Expended	\$0.00	\$1,616,745.25
City of New Orleans	\$0.00	\$1,616,745.25
Most Impacted and Distressed Expended	\$0.00	\$0.00
Match Contributed	\$0.00	\$0.00

With the assistance of local 311 records (the City's non-emergency phone center), cleaning of catch basins and associated drain lines took place throughout the City to ensure that all Isaac-related debris was removed to prevent any impacts of future flooding from a major rain event. Typically, the use of equipment for vacuuming and water jetting the catch basins/drain lines was used to provide the necessary cleaning required, unclogging the basin/drain line.

Location Description:

The cleaning of the catch basins and drain lines focused primarily in low to moderate income neighborhoods/zones throughout the entire City. See supporting documents for maps showing exact locations of all cleanings, including those cleaned in LMI areas. By cleaning in areas City-wide, this provided an adequate cleaning of the overall drainage network lowering the risk for potential flooding in future rain events.

Activity Progress Narrative:

There were no activities or expenditures to report for this activity. All funds budgeted have been expended.

Accomplishments Performance Measures

No Accomplishments Performance Measures

Beneficiaries Performance Measures

	Beneficiaries - Are	a Benefit Ce	ensus Method	1
	Low	Mod	Total	Low/Mod
# of Persons	93917	93916	343829	54.63
LMI%:				54.63
LIVII 70.				54.65

Activity Locations

No Activity Locations found.

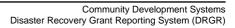
Other Funding Sources Budgeted - Detail

No Other Match Funding Sources Found

Other Funding Sources

No Other Funding Sources Found Total Other Funding Sources







CB-1E

Activitiy Category:	Activity Status:
Debris removal	Under Way
Project Number:	Project Title:
R1-CB	Infrastructure Round 1
Projected Start Date:	Projected End Date:
04/22/2014	12/31/2016
Benefit Type: N/A	Completed Activity Actual End Date:
National Objective:	Responsible Organization:
Low/Mod	City of New Orleans

Overall	Jan 1 thru Mar 31, 2018	To Date
Total Projected Budget from All Sources	N/A	\$0.00
Total Budget	\$0.00	\$0.00
Total Obligated	\$0.00	\$0.00
Total Funds Drawdown	\$0.00	\$0.00
Program Funds Drawdown	\$0.00	\$0.00
Program Income Drawdown	\$0.00	\$0.00
Program Income Received	\$0.00	\$0.00
Total Funds Expended	\$0.00	\$0.00
City of New Orleans	\$0.00	\$0.00
Most Impacted and Distressed Expended	\$0.00	\$0.00
Match Contributed	\$0.00	\$0.00

Activity Description:

With the assistance of local 311 records (the City's non-emergency phone center), cleaning of catch basins and associated drain lines took place throughout the City to ensure that all Isaac-related debris was removed to prevent any impacts of future flooding from a major rain event. Typically, the use of equipment for vacuuming and water jetting the catch basins/drain lines was used to provide the necessary cleaning required, unclogging the basin/drain line.

Location Description:

The cleaning of the catch basins and drain lines focused primarily in low to moderate income neighborhoods/zones throughout the entire City. See supporting documents for maps showing exact locations of all cleanings, including those cleaned in LMI areas. By cleaning in areas City-wide, this provided an adequate cleaning of the overall drainage network lowering the risk for potential flooding in future rain events.

Activity Progress Narrative:

There was no activity during this quarter. No funds were budgeted for this activity.



Accomplishments Performance Measures

No Accomplishments Performance Measures

Beneficiaries Performance Measures

No Beneficiaries Performance Measures found.

Activity Locations

No Activity Locations found.

Other Funding Sources Budgeted - Detail

No Other Match Funding Sources Found

Other Funding Sources No Other Funding Sources Found Total Other Funding Sources Amount

Project # / Title: R1-DEMO / Public Services Round 1

Grantee Activity Number:	DEMO-LMI
Activity Title:	Demolitions-LMI
Activitiy Category:	Activity Status:
Clearance and Demolition	Under Way
Project Number:	Project Title:
R1-DEMO	Public Services Round 1
Projected Start Date:	Projected End Date:
04/22/2014	04/21/2016
Benefit Type: Area Benefit (Census)	Completed Activity Actual End Date:
National Objective:	Responsible Organization:
Low/Mod	City of New Orleans
Overall	Jan 1 thru Mar 31, 2018 To Date

Total Projected Budget from All Sources
Total Budget
Total Obligated
Total Funds Drawdown

Jan 1 thru Mar 31, 2018	To Date
N/A	\$525,066.55
\$0.00	\$525,066.55
\$0.00	\$525,066.55
\$0.00	\$525,066.55



Program Funds Drawdown	\$0.00	\$525,066.55
Program Income Drawdown	\$0.00	\$0.00
Program Income Received	\$0.00	\$0.00
Total Funds Expended	\$0.00	\$650,542.65
City of New Orleans	\$0.00	\$650,542.65
Most Impacted and Distressed Expended	\$0.00	\$0.00
Match Contributed	\$0.00	\$0.00

Due to the high winds of Hurricane Isaac, several private residential structures sustained damage to an extent that they became Imminent Dangers of Collapse (IDC) and were an immediate threat to the public. The City of New Orleans is responsible for eliminating these public threats by demolishing the structures declared as IDCs. Following Hurricane Isaac, The City of New Orleans determined that 41 structures were IDCs and will have them all demolished. A total of 32 structures have been demolished to date in this category.

Location Description:

The location of the residential structures deemed IDC were selcted based on the most imminent danager to the public and safety. They are located throughout the City. Please see supporting documentation for addresses.

Activity Progress Narrative:

There were no expenditures or activity to report during this quarter.

Accomplishments Performance Measures

	This Report Period	Cumulative Actual Total / Expected
	Total	Total
# of Properties	0	32/32
	This Report Period	Cumulative Actual Total / Expected
	Total	Total
# of Housing Units	0	32/32
# of Singlefamily Units	0	32/32

Beneficiaries Performance Measures

No Beneficiaries Performance Measures found.

Activity Locations

No Activity Locations found.


Other Funding Sources Budgeted - Detail

No Other Match Funding Sources Found

Other Funding Sources

No Other Funding Sources Found Total Other Funding Sources







RD-UN

Residential Demolitions

Activitiy Category:	Activity Status:
Clearance and Demolition	Under Way
Project Number:	Project Title:
R1-DEMO	Public Services Round 1
Projected Start Date:	Projected End Date:
04/21/2014	04/20/2016
Benefit Type: Direct Benefit (Households)	Completed Activity Actual End Date:
National Objective:	Responsible Organization:
Urgent Need	City of New Orleans

Overall	Jan 1 thru Mar 31, 2018	To Date
Total Projected Budget from All Sources	N/A	\$135,069.59
Total Budget	\$0.00	\$135,069.59
Total Obligated	\$0.00	\$135,069.59
Total Funds Drawdown	\$0.00	\$135,069.59
Program Funds Drawdown	\$0.00	\$135,069.59
Program Income Drawdown	\$0.00	\$0.00
Program Income Received	\$0.00	\$0.00
Total Funds Expended	\$0.00	\$125,476.10
City of New Orleans	\$0.00	\$125,476.10
Most Impacted and Distressed Expended	\$0.00	\$0.00
Match Contributed	\$0.00	\$0.00

Activity Description:

Due to the high winds of Hurricane Isaac, several private residential structures sustained damage to an extent that they became Imminent Dangers of Collapse (IDC) and were an immediate threat to the public. The City of New Orleans is responsible for eliminating these public threats by demolishing the structures declared as IDCs. Following Hurricane Isaac, The City of New Orleans determined that 41 structures were IDCs and will have them all demolished. A total of 9 structures have been demolished to date in this category.

Location Description:

The location of the residential structures deemed IDC were selcted based on the most imminent danager to the public and safety. They are located throughout the City. Please see supporting documentation for addresses.

Activity Progress Narrative:

There were no expenditures or activity to report for this quarter.

Accomplishments Performance Measures

	This Report Period	Cumulative Actual Total / Expected
	Total	Total
# of Properties	0	9/9



	This Report Period	Cumulative Actual Total / Expected
	Total	Total
# of Housing Units	0	9/9
# of Singlefamily Units	0	9/9

Beneficiaries Performance Measures

	This	This Report Period		Cumulative	Actual Total / Ex	cpected	
	Low	Mod	Total	Low	Mod	Total	Low/Mod
# of Households	0	0	0	0/0	0/0	0/9	0

Activity Locations

No Activity Locations found.

Other Funding Sources Budgeted - Detail

No Other Match Funding Sources Found

Other Funding Sources

No Other Funding Sources Found Total Other Funding Sources

Project # / Title: R1-DPR / Public Facilities Round 1

Grantee Activity Number:	DPR-D
Activity Title:	Drainage Point Repair Design
Activitiy Category:	Activity Status:
Rehabilitation/reconstruction of public facilities	Under Way
Project Number:	Project Title:
R1-DPR	Public Facilities Round 1
Projected Start Date:	Projected End Date:
07/20/2015	07/19/2017
Benefit Type: Area Benefit (Census)	Completed Activity Actual End Date:
National Objective:	Responsible Organization:
Low/Mod	City of New Orleans

Overall Total Projected Budget from All Sources Total Budget
 Jan 1 thru Mar 31, 2018
 To

 N/A
 \$2

 \$0.00
 \$2

To Date \$223,444.20 \$223,444.20



Total Obligated	\$0.00	\$223,444.20
Total Funds Drawdown	\$0.00	\$223,444.20
Program Funds Drawdown	\$0.00	\$223,444.20
Program Income Drawdown	\$0.00	\$0.00
Program Income Received	\$0.00	\$0.00
Total Funds Expended	\$0.00	\$223,444.20
City of New Orleans	\$0.00	\$223,444.20
Most Impacted and Distressed Expended	\$0.00	\$0.00
Match Contributed	\$0.00	\$0.00

The City has located 167 damaged drain lines throughout the City that will require point repairs. The poor condition of these drainage points was exacerbated by Hurricane Isaac. These drain lines are the primary way that the City fights flooding. Damaged drain lines compromise the integrity of the City's storm water drainage system by preventing water from draining as designed, causing unnecessary flooding and allowing storm water to infiltrate into the roadway foundation, creating sinkholes and undermining the structural integrity of the roadway and damaging water, sewer, and other underground utility lines. These repairs will restore drainage system capacity and repair damaged roadway foundations in the area of the drain line failure to reduce the potential of the type of flooding that was experienced during Hurricane Isaac. These repairs will allow storm water to drain off streets quicker in future storms and reduce flooding. They will prevent future damage to roadways, waterlines, and sewer lines due to settlement and erosion from water leaks in the drain lines.


A properly sized and functioning storm water drainage system is essential to the protection of the public, property, and infrastructure of any metropolitan area. This is especially true in the City of New Orleans, where a significant portion of the city is at or below sea level. This topography presents a unique challenge for storm water drainage.

The City's storm water drainage system is one of the most extensive and complex systems in existence. It consists of approximately 117,770 drainage manholes, catch basins, and inlets, 2,700 miles of underground drainage pipes and canals, 90 miles of open canals, 13 underpass pumping stations, and 22 drainage pumping stations. When it rains, the system is designed to drain an inch of rainfall off the streets in the first hour, and then an additional half-inch of rainfall each additional hour. Rain fall is intended to drain off the streets along curbs gutters and open ditches into catch basins which flow into small drainage pipes that are less than 18 inches in diameter. The small drainage pipes drain the water into larger drainage pipes and canals which take the water to pumping stations. There are two West Bank pumping stations and two stations in Eastern New Orleans that pump rainwater into the Intracoastal Waterway and the Industrial Canal.

Damage to the catch basins and/or small drainage pipes that are designed to drain rainwater off neighborhood streets and into larger drainage pipes and canals so that it can be pumped out of the City has been identified in 167 locations city-wide. This damage consists of cracked, partially collapsed, or fully collapsed drainage pipes and/or catch basins. This damage prevents water in these areas from draining as rapidly as possible, causing unnecessary and prolonged flooding of streets and property. In the underground drainage pipes themselves, cracks in the pipes allow water to seep out into the foundation of the roadway, causing it to weaken and erode, creating voids underneath the roadways and eventually causing sinkholes to form and/or other catastrophic damage to occur. On the surface, damaged drainage pipes can cause cracks in the pavement and settlement in the pavement and on property adjacent to roadways. Underneath the surface, water from damaged drainage pipes can undermine and cause leaks to water lines, sewer lines, and underground utilities. Significant amounts of rainfall such as those experienced during Hurricane Isaac and other storm events cause existing cracks and other damage to the drainage pipes to become much worse. If these drainage pipe repairs are not completed now, another hurricane or storm could cause additional unnecessary flooding of streets and property damage. As the likelihood of increased flooding and damages becomes greater, and the more the cost of needed repairs increases, the longer these repairs are delayed.

Each location with a damaged drainage pipe or catch basin will be assessed to determine what repairs need to be made in order to ensure the catch basin and/or drainage pipe is fully functional so that it can drain water as designed. The majority of the repairs will require the damaged section of drainage pipe to be dug up and removed, and a new drainage pipe to be installed in its place Once this is complete, the roadway foundation will be rebuilt and new pavement will be placed over the area. When possible, the work underground will be completed prior to any planned repaving of the roadway as part of the City's capital improvement construction program. And, as with the catch basin cleaning above, any problem in the drainage capacity and proper operation affect the entire City's infrastructure, thereby meeting the LMI national objective.







Location Description:

The City of New Orleans will be making point repairs to the drainage system city wide. Based on 311 calls/logs, the Department of Public Works has compiled a list of 523 known drainage issues that will use this funding to make the necessary repairs. Repairs will be made equally throughout the five council districts (A-E).

Activity Progress Narrative:

There is no activity to report for this quarter. All funds budgeted have been expended.

Accomplishments Performance Measures

No Accomplishments Performance Measures

Beneficiaries Performance Measures

	Beneficiaries	Beneficiaries - Area Benefit Census Method		
	Low	Mod	Total	Low/Mod
# of Persons	93917	93916	343829	54.63
LMI%:				54.63

Activity Locations

No Activity Locations found.

Other Funding Sources Budgeted - Detail

No Other Match Funding Sources Found

Other Funding Sources

No Other Funding Sources Found Total Other Funding Sources





Activitiy Category:	Activity Status:
Rehabilitation/reconstruction of a public improvement	Under Way
Project Number:	Project Title:
R1-DPR	Public Facilities Round 1
Projected Start Date:	Projected End Date:
02/01/2017	01/31/2022
Benefit Type: Area Benefit (Census)	Completed Activity Actual End Date:
National Objective:	Responsible Organization:
Low/Mod	City of New Orleans

Overall	Jan 1 thru Mar 31, 2018	To Date
Total Projected Budget from All Sources	N/A	\$0.00
Total Budget	\$0.00	\$0.00
Total Obligated	\$0.00	\$0.00
Total Funds Drawdown	\$0.00	\$0.00
Program Funds Drawdown	\$0.00	\$0.00
Program Income Drawdown	\$0.00	\$0.00
Program Income Received	\$0.00	\$0.00
Total Funds Expended	\$0.00	\$0.00
City of New Orleans	\$0.00	\$0.00
Most Impacted and Distressed Expended	\$0.00	\$0.00
Match Contributed	\$0.00	\$0.00

The City has located 167 damaged drain lines throughout the City that will require point repairs. The poor condition of these drainage points was exacerbated by Hurricane Isaac. These drain lines are the primary way that the City fights flooding. Damaged drain lines compromise the integrity of the City's storm water drainage system by preventing water from draining as designed, causing unnecessary flooding and allowing storm water to infiltrate into the roadway foundation, creating sinkholes and undermining the structural integrity of the roadway and damaging water, sewer, and other underground utility lines. These repairs will restore drainage system capacity and repair damaged roadway foundations in the area of the drain line failure to reduce the potential of the type of flooding that was experienced during Hurricane Isaac. These repairs will allow storm water to drain off streets quicker in future storms and reduce flooding. They will prevent future damage to roadways, waterlines, and sewer lines due to settlement and erosion from water leaks in the drain lines.

A properly sized and functioning storm water drainage system is essential to the protection of the public, property, and infrastructure of any metropolitan area. This is especially true in the City of New Orleans, where a significant portion of the city is at or below sea level. This topography presents a unique challenge for storm water drainage.

The City's storm water drainage system is one of the most extensive and complex systems in existence. It consists of approximately 117,770 drainage manholes, catch basins, and inlets, 2,700 miles of underground drainage pipes and canals, 90 miles of open canals, 13 underpass pumping stations, and 22 drainage pumping stations. When it rains, the system is designed to drain an inch of rainfall off the streets in the first hour, and then an additional half-inch of rainfall each additional hour. Rain fall is intended to drain off the streets along curbs gutters and open ditches into catch basins which flow into small drainage pipes that are less than 18 inches in diameter. The small



drainage pipes drain the water into larger drainage pipes and canals which take the water to pumping stations. There are two West Bank pumping stations and two stations in Eastern New Orleans that pump rainwater into the Intracoastal Waterway and the Industrial Canal.

Damage to the catch basins and/or small drainage pipes that are designed to drain rainwater off neighborhood streets and into larger drainage pipes and canals so that it can be pumped out of the City has been identified in 167 locations city-wide. This damage consists of cracked, partially collapsed, or fully collapsed drainage pipes and/or catch basins. This damage prevents water in these areas from draining as rapidly as possible, causing unnecessary and prolonged flooding of streets and property. In the underground drainage pipes themselves, cracks in the pipes allow water to seep out into the foundation of the roadway, causing it to weaken and erode, creating voids underneath the roadways and eventually causing sinkholes to form and/or other catastrophic damage to occur. On the surface, damaged drainage pipes can cause cracks in the pavement and settlement in the pavement and on property adjacent to roadways. Underneath the surface, water from damaged drainage pipes can undermine and cause leaks to water lines, sewer lines, and underground utilities. Significant amounts of rainfall such as those experienced during Hurricane Isaac and other storm events cause existing cracks and other damage to the drainage pipes to become much worse. If these drainage pipe repairs are not completed now, another hurricane or storm could cause additional unnecessary flooding of streets and property damage. As the likelihood of increased flooding and damages becomes greater, and the more the cost of needed repairs increases, the longer these repairs are delayed.

Each location with a damaged drainage pipe or catch basin will be assessed to determine what repairs need to be made in order to ensure the catch basin and/or drainage pipe is fully functional so that it can drain water as designed. The majority of the repairs will require the damaged section of drainage pipe to be dug up and removed, and a new drainage pipe to be installed in its place Once this is complete, the roadway foundation will be rebuilt and new pavement will be placed over the area. When possible, the work underground will be completed prior to any planned repaving of the roadway as part of the City's capital improvement construction program. And, as with the catch basin cleaning above, any problem in the drainage capacity and proper operation affect the entire City's infrastructure, thereby meeting the LMI national objective.

Location Description:

The City of New Orleans will be making point repairs to the drainage system citywide. Based on 311 calss/logs, the Department of Public Works has compiled a list of 523 known drainage issues that will use this funding to make the necessary repairs. Repairs will be made equally throughout the five council districts (A-E)

Activity Progress Narrative:

The repayment plan was approved and the City of New Orleans has submitted two payments totaling \$1,278,204.00. Funds have not been appropriated. The third payment is due 6/30/2018.

Accomplishments Performance Measures

No Accomplishments Performance Measures

Beneficiaries Performance Measures

	Beneficiaries - /	Beneficiaries - Area Benefit Census Method		
	Low	Mod	Total	Low/Mod
# of Persons	93917	93916	343829	54.63
I MI%-				

Activity Locations

No Activity Locations found.



Other Funding Sources Budgeted - Detail

No Other Match Funding Sources Found

Other Funding Sources

No Other Funding Sources Found Total Other Funding Sources

Project # / Title: R1-DPR(Ext) / Public Facilities Round 1 (Ext)

Grantee Activity Number:	DPR-D-E	
Activity Title:	Drainage Point Repair Design-E	
Activitiy Category:	Activity Status:	
Debris removal	Under Way	
Project Number:	Project Title:	
R1-DPR(Ext)	Public Facilities Round 1 (Ext)	
Projected Start Date:	Projected End Date:	
07/20/2015	12/31/2016	
Benefit Type: N/A	Completed Activity Actual End Date:	
National Objective:	Responsible Organization:	
Low/Mod	City of New Orleans	

Overall	Jan 1 thru Mar 31, 2018	To Date
Total Projected Budget from All Sources	N/A	\$33,200.00
Total Budget	\$0.00	\$33,200.00
Total Obligated	\$0.00	\$33,200.00
Total Funds Drawdown	\$0.00	\$33,200.00
Program Funds Drawdown	\$0.00	\$33,200.00
Program Income Drawdown	\$0.00	\$0.00
Program Income Received	\$0.00	\$0.00
Total Funds Expended	\$0.00	\$33,200.00
City of New Orleans	\$0.00	\$33,200.00
Most Impacted and Distressed Expended	\$0.00	\$0.00
Match Contributed	\$0.00	\$0.00

Activity Description:

The City has located 167 damaged drain lines throughout the City that will require point repairs. The poor condition of these drainage points was exacerbated by Hurricane Isaac. These drain lines are the primary way that the City fights flooding. Damaged drain lines compromise the integrity of the City's storm water drainage system



by preventing water from draining as designed, causing unnecessary flooding and allowing storm water to infiltrate into the roadway foundation, creating sinkholes and undermining the structural integrity of the roadway and damaging water, sewer, and other underground utility lines. These repairs will restore drainage system capacity and repair damaged roadway foundations in the area of the drain line failure to reduce the potential of the type of flooding that was experienced during Hurricane Isaac. These repairs will allow storm water to drain off streets quicker in future storms and reduce flooding. They will prevent future damage to roadways, waterlines, and sewer lines due to settlement and erosion from water leaks in the drain lines.

A properly sized and functioning storm water drainage system is essential to the protection of the public, property, and infrastructure of any metropolitan area. This is especially true in the City of New Orleans, where a significant portion of the city is at or below sea level. This topography presents a unique challenge for storm water drainage.

The City's storm water drainage system is one of the most extensive and complex systems in existence. It consists of approximately 117,770 drainage manholes, catch basins, and inlets, 2,700 miles of underground drainage pipes and canals, 90 miles of open canals, 13 underpass pumping stations, and 22 drainage pumping stations. When it rains, the system is designed to drain an inch of rainfall off the streets in the first hour, and then an additional half-inch of rainfall each additional hour. Rain fall is intended to drain off the streets along curbs gutters and open ditches into catch basins which flow into small drainage pipes that are less than 18 inches in diameter. The small drainage pipes drain the water into larger drainage pipes and canals which take the water to pumping stations. There are two West Bank pumping stations and two stations in Eastern New Orleans that pump rainwater into the Intracoastal Waterway and the Industrial Canal.

Damage to the catch basins and/or small drainage pipes that are designed to drain rainwater off neighborhood streets and into larger drainage pipes and canals so that it can be pumped out of the City has been identified in 167 locations city-wide. This damage consists of cracked, partially collapsed, or fully collapsed drainage pipes and/or catch basins. This damage prevents water in these areas from draining as rapidly as possible, causing unnecessary and prolonged flooding of streets and property. In the underground drainage pipes themselves, cracks in the pipes allow water to seep out into the foundation of the roadway, causing it to weaken and erode, creating voids underneath the roadways and eventually causing sinkholes to form and/or other catastrophic damage to occur. On the surface, damaged drainage pipes can cause cracks in the pavement and settlement in the pavement and on property adjacent to roadways. Underneath the surface, water from damaged drainage pipes can undermine and cause leaks to water lines, sewer lines, and underground utilities. Significant amounts of rainfall such as those experienced during Hurricane Isaac and other storm events cause existing cracks and other damage to the drainage pipes to become much worse. If these drainage pipe repairs are not completed now, another hurricane or storm could cause additional unnecessary flooding of streets and property damage. As the likelihood of increased flooding and damages becomes greater, and the more the cost of needed repairs increases, the longer these repairs are delayed.

Each location with a damaged drainage pipe or catch basin will be assessed to determine what repairs need to be made in order to ensure the catch basin and/or drainage pipe is fully functional so that it can drain water as designed. The majority of the repairs will require the damaged section of drainage pipe to be dug up and removed, and a new drainage pipe to be installed in its place once this is complete, the roadway foundation will be rebuilt and new pavement will be placed over the area. When possible, the work underground will be completed prior to any planned repaving of the roadway as part of the City's capital improvement construction program. And, as with the catch basin cleaning above, any problem in the drainage capacity and proper operation affect the entire City's infrastructure, thereby meeting the LMI national objective.

Location Description:

The City of New Orleans will be making point repairs to the drainage system city wide. Based on 311 calls/logs, the Department of Public Works has compiled a list of 523 known drainage issues that will use this funding to make the necessary repairs. Repairs will be made equally throughout the five council districts (A-E).

Activity Progress Narrative:



There is no activity to report for this quarter. All funds budgeted have been expended.

Accomplishments Performance Measures

No Accomplishments Performance Measures

Beneficiaries Performance Measures

No Beneficiaries Performance Measures found.

Activity Locations

No Activity Locations found.

Other Funding Sources Budgeted - Detail

No Other Match Funding Sources Found

Other Funding Sources

No Other Funding Sources Found Total Other Funding Sources

Project # / Title: R1-DRM / Infrastructure Round 1

Grantee Activity Number:	DRM-1
Activity Title:	Debris Removal/Monitoring
Activitiy Category:	Activity Status:
Debris removal	Under Way
Project Number:	Project Title:
R1-DRM	Infrastructure Round 1
Projected Start Date:	Projected End Date:
04/22/2014	04/21/2016
Benefit Type: N/A	Completed Activity Actual End Date:
National Objective:	Responsible Organization:
Urgent Need	City of New Orleans

Overall	Jan 1 thru Mar 31, 2018	To Date
Total Projected Budget from All Sources	N/A	\$1,790,757.31
Total Budget	\$0.00	\$1,790,757.31



Total Obligated Total Funds Drawdown	\$0.00 \$0.00	\$1,790,757.31 \$1,790,757.31
Program Funds Drawdown	\$0.00	\$1,790,757.31
Program Income Drawdown Program Income Received	\$0.00 \$0.00	\$0.00 \$0.00
Total Funds Expended	\$0.00	\$1,790,757.31
City of New Orleans	\$0.00	\$1,790,757.31
Most Impacted and Distressed Expended	\$0.00	\$0.00
Match Contributed	\$0.00	\$0.00

Immediately following Hurricane Isaac, contractors removed several cubic yards of debris from the public right of way. This debris, consisting of vegetative material, loose construction materials, spoiled or damaged household goods, marsh grass and mud, was a threat to the health and safety of the citizens of New Orleans and was expeditiously removed in order to eliminate the danger. Although the City performed a lot of this work itself, it also had to procure and engage debris removal contractors and debris monitoring experts to perform the massive debris removal program.

Location Description:

Debris removal/monitoring took place city-wide to remove debris caused by Hurricane Isaac. In general, the contractor removed debris from the public right of way including roadways and parks. The amount of debris totaled over 200,000 cubic yards.

Activity Progress Narrative:

There was no activity to report for this quarter. All funds budgeted have been expended.

Accomplishments Performance Measures

No Accomplishments Performance Measures

Beneficiaries Performance Measures

No Beneficiaries Performance Measures found.

Activity Locations

No Activity Locations found.

Other Funding Sources Budgeted - Detail

No Other Match Funding Sources Found

Other Funding Sources

No Other Funding Sources Found Total Other Funding Sources



Project # / Title: R1-EFPR-JOC / Public Facilities Round 1

Grantee Activity Number: Activity Title:

EFPR-CHML City High Mass Lighting

Activitiy Category:	Activity Status:
Rehabilitation/reconstruction of public facilities	Under Way
Project Number:	Project Title:
R1-EFPR-JOC	Public Facilities Round 1
Projected Start Date:	Projected End Date:
04/22/2014	04/21/2016
Benefit Type: Area Benefit (Census)	Completed Activity Actual End Date:
National Objective:	Responsible Organization:
Urgent Need	City of New Orleans

Overall	Jan 1 thru Mar 31, 2018	To Date
Total Projected Budget from All Sources	N/A	\$9,623.78
Total Budget	\$0.00	\$9,623.78
Total Obligated	\$0.00	\$9,623.78
Total Funds Drawdown	\$0.00	\$9,623.78
Program Funds Drawdown	\$0.00	\$9,623.78
Program Income Drawdown	\$0.00	\$0.00
Program Income Received	\$0.00	\$0.00
Total Funds Expended	\$0.00	\$9,623.78
City of New Orleans	\$0.00	\$9,623.78
Most Impacted and Distressed Expended	\$0.00	\$0.00
Match Contributed	\$0.00	\$0.00

Activity Description:

The hurricane force winds from Hurricane Isaac caused major damage to the City's facilities. The damages mostly consisted of wind-driven rain penetrating building envelopes causing water damage to building interiors and high winds damaging the buildings' roofing, glazing, cladding, lighting and fencing.

Location Description:

High Mast Lighting and Park Fencing High winds caused structural failure of high mast lighting and fencing through the City park and playground facilities.



Activity Progress Narrative:

There is no activity to report for this quarter. All funds budgeted for this activity have been expended.

Accomplishments Performance Measures No Accomplishments Performance Measures

Beneficiaries Performance Measures No Beneficiaries Performance Measures found.

Activity Locations No Activity Locations found.

Other Funding Sources Budgeted - Detail

No Other Match Funding Sources Found

Other Funding Sources No Other Funding Sources Found Total Other Funding Sources



EFPR-JOC

Activitiy Category:	Activity Status:
Rehabilitation/reconstruction of public facilities	Under Way
Project Number:	Project Title:
R1-EFPR-JOC	Public Facilities Round 1
Projected Start Date:	Projected End Date:
04/22/2014	04/21/2016
Benefit Type: Area Benefit (Census)	Completed Activity Actual End Date:
National Objective:	Responsible Organization:
Urgent Need	City of New Orleans

Overall	Jan 1 thru Mar 31, 2018	To Date
Total Projected Budget from All Sources	N/A	\$34,684.57
Total Budget	\$0.00	\$34,684.57
Total Obligated	\$0.00	\$34,684.57
Total Funds Drawdown	\$0.00	\$34,684.57
Program Funds Drawdown	\$0.00	\$34,684.57
Program Income Drawdown	\$0.00	\$0.00
Program Income Received	\$0.00	\$0.00
Total Funds Expended	\$0.00	\$34,684.57
City of New Orleans	\$0.00	\$34,684.57
Most Impacted and Distressed Expended	\$0.00	\$0.00
Match Contributed	\$0.00	\$0.00

Activity Description:

The hurricane force winds from Hurricane Isaac caused major damage to the City's facilities. The damages mostly consisted of wind-driven rain penetrating building envelopes causing water damage to building interiors and high winds damaging the buildings' roofing, glazing, and cladding.

Location Description:

Several City building components were damaged during Hurricane Isaac as a result of wind damage, rain saturation, and electrical power surges. These buildings were located city wide.

Activity Progress Narrative:

There is no activity to report for this quarter. All funds budgeted for this activity have been expended.

Accomplishments Performance Measures

No Accomplishments Performance Measures

Beneficiaries Performance Measures

No Beneficiaries Performance Measures found.

Activity Locations

No Activity Locations found.

Other Funding Sources Budgeted - Detail

No Other Match Funding Sources Found

Other Funding Sources No Other Funding Sources Found Total Other Funding Sources



EFPR-NOMA

NOMA Permanent Repairs

Activitiy Category:	Activity Status:
Rehabilitation/reconstruction of public facilities	Under Way
Project Number:	Project Title:
R1-EFPR-JOC	Public Facilities Round 1
Projected Start Date:	Projected End Date:
04/22/2014	04/21/2016
Benefit Type: Area Benefit (Census)	Completed Activity Actual End Date:
National Objective:	Responsible Organization:
Urgent Need	City of New Orleans

Overall	Jan 1 thru Mar 31, 2018	To Date
Total Projected Budget from All Sources	N/A	\$29,273.61
Total Budget	\$0.00	\$29,273.61
Total Obligated	\$0.00	\$29,273.61
Total Funds Drawdown	\$0.00	\$29,273.61
Program Funds Drawdown	\$0.00	\$29,273.61
Program Income Drawdown	\$0.00	\$0.00
Program Income Received	\$0.00	\$0.00
Total Funds Expended	\$0.00	\$29,273.61
City of New Orleans	\$0.00	\$29,273.61
Most Impacted and Distressed Expended	\$0.00	\$0.00
Match Contributed	\$0.00	\$0.00

Activity Description:

The hurricane force winds from Hurricane Isaac caused major damage to the City's facilities. The damages mostly consisted of wind-driven rain penetrating building envelopes causing water damage to building interiors and high winds damaging the buildings' roofing, glazing, and cladding.

Location Description:

New Orleans Museum of Art-Wind-driven rain penetrated the NOMA exterior envelope causing water damage to the basement's interior finishes.

Activity Progress Narrative:

There is no activity to report for this quarter. All funds budgeted for this activity have been expended.





Accomplishments Performance Measures

No Accomplishments Performance Measures

Beneficiaries Performance Measures

No Beneficiaries Performance Measures found.

Activity Locations

No Activity Locations found.

Other Funding Sources Budgeted - Detail

No Other Match Funding Sources Found

Other Funding Sources

No Other Funding Sources Found Total Other Funding Sources



Grantee Activity Number: Activity Title:

EFPR-NOMA WAREHOUSE NOMA Warehouse Repairs

Activitiy Category:	Activity Status:
Rehabilitation/reconstruction of public facilities	Under Way
Project Number:	Project Title:
R1-EFPR-JOC	Public Facilities Round 1
Projected Start Date:	Projected End Date:
04/22/2014	04/21/2016
Benefit Type: Area Benefit (Census)	Completed Activity Actual End Date:
National Objective:	Responsible Organization:
Urgent Need	City of New Orleans

Overall	Jan 1 thru Mar 31, 2018	To Date
Total Projected Budget from All Sources	N/A	\$21,414.71
Total Budget	\$0.00	\$21,414.71
Total Obligated	\$0.00	\$21,414.71
Total Funds Drawdown	\$0.00	\$21,414.71
Program Funds Drawdown	\$0.00	\$21,414.71
Program Income Drawdown	\$0.00	\$0.00
Program Income Received	\$0.00	\$0.00
Total Funds Expended	\$0.00	\$21,414.71
City of New Orleans	\$0.00	\$21,414.71
Most Impacted and Distressed Expended	\$0.00	\$0.00
Match Contributed	\$0.00	\$0.00

Activity Description:

The hurricane force winds from Hurricane Isaac caused major damage to the City's facilities. The damages mostly consisted of wind-driven rain penetrating building envelopes causing water damage to building interiors and high winds damaging the buildings' roofing, glazing, and cladding.

Location Description:

New Orleans Museum of Art Warehouse -High winds caused significant roof damage allowing massive water penetration which caused water damages to the interior including mold.

Activity Progress Narrative:

There is no activity to report for this quarter. All funds budgeted for this activity have been expended.

Accomplishments Performance Measures

No Accomplishments Performance Measures



Beneficiaries Performance Measures

No Beneficiaries Performance Measures found.

Activity Locations

No Activity Locations found.

Other Funding Sources Budgeted - Detail

No Other Match Funding Sources Found

Other Funding Sources No Other Funding Sources Found Total Other Funding Sources Amount

Project # / Title: R1-FAL / Public Services Round 1

Grantee Activity Number:	FAL-1
Activity Title:	Force Account Labor
Activitiy Category:	Activity Status:
Public services	Under Way
Project Number:	Project Title:
R1-FAL	Public Services Round 1
Projected Start Date:	Projected End Date:
04/22/2014	04/21/2016
Benefit Type: Area Benefit (Census)	Completed Activity Actual End Date:
National Objective:	Responsible Organization:
Urgent Need	City of New Orleans

Overall	Jan 1 thru Mar 31, 2018	To Date
Total Projected Budget from All Sources	N/A	\$2,041,318.07
Total Budget	\$0.00	\$2,041,318.07
Total Obligated	\$0.00	\$2,041,318.07
Total Funds Drawdown	\$0.00	\$2,041,318.07
Program Funds Drawdown	\$0.00	\$2,041,318.07
Program Funds Drawdown	\$0.00	\$2,041,318.07
Program Income Drawdown	\$0.00	\$0.00
Program Income Received	\$0.00	\$0.00
Total Funds Expended	\$0.00	\$976,318.07



City of New Orleans	\$0.00	\$976,318.07
Most Impacted and Distressed Expended	\$0.00	\$0.00
Match Contributed	\$0.00	\$0.00

The City of New Orleans provided force account labor to keep the citizens and the City's assets safe during and immediately after the storm. The City's emergency personnel performed safety patrols, responded to hurricane related emergency scenarios, helped citizens in need to find shelter, and performed other emergency response duties.

Location Description:

The City of New Orleans provided force account labor including but not limited to the Police Department and Fire Department to prepare and respond accordingly to the public need both during and after Hurricane Isaac. Public assistance was given city wide to protect both the citizens and the City's assets during and following Hurricane Isaac.

Activity Progress Narrative:

There were no activities or expenditures to report for this quarter.

Accomplishments Performance Measures

No Accomplishments Performance Measures

Beneficiaries Performance Measures

No Beneficiaries Performance Measures found.

Activity Locations

No Activity Locations found.

Other Funding Sources Budgeted - Detail

No Other Match Funding Sources Found

Other Funding Sources No Other Funding Sources Found Total Other Funding Sources Amount

Project # / Title: R1-NOMA-ER / NOMA-Emergency Repairs

Grantee Activity Number: Activity Title:

NOMA-ER NOMA-Emergency Repairs



Activitiy Category:	Activity Status:
Rehabilitation/reconstruction of public facilities	Under Way
Project Number:	Project Title:
R1-NOMA-ER	NOMA-Emergency Repairs
Projected Start Date:	Projected End Date:
04/22/2014	04/21/2016
Benefit Type: Area Benefit (Census)	Completed Activity Actual End Date:
National Objective:	Responsible Organization:
Urgent Need	City of New Orleans

Overall	Jan 1 thru Mar 31, 2018	To Date
Total Projected Budget from All Sources	N/A	\$0.00
Total Budget	\$0.00	\$0.00
Total Obligated	\$0.00	\$0.00
Total Funds Drawdown	\$0.00	\$0.00
Program Funds Drawdown	\$0.00	\$0.00
Program Income Drawdown	\$0.00	\$0.00
Program Income Received	\$0.00	\$0.00
Total Funds Expended	\$0.00	\$0.00
City of New Orleans	\$0.00	\$0.00
Most Impacted and Distressed Expended	\$0.00	\$0.00
Match Contributed	\$0.00	\$0.00

During Hurricane Isaac, electrical power was lost for 13 days with intermittent service between. The power loss caused the building temperature and humidity to exceed levels required to maintain art objects. Rain water caused water to seep through cracks in the basement slab floor and wind driven rain penetrated the roofs and windows. The water damaged carpet, vinyl cove molding and drywall at multiple locations. Mold also began to form. The contractor provided generators for temporary electric power, containment of affected areas, water extraction, dehumidifiers, and air handlers, provided mold remediation, and replaced drywall and carpet in several rooms of the building.

Location Description:

The NOMA building located at 1 Collins Diboll Circle, New Orleans, LA 70124 was damaged due to high winds and rain caused by Hurricane Isaac.

Activity Progress Narrative:

There was no activity to report during this quarter. There are no funds budgeted for this activity.



Accomplishments Performance Measures

No Accomplishments Performance Measures

Beneficiaries Performance Measures

No Beneficiaries Performance Measures found.

Activity Locations

No Activity Locations found.

Other Funding Sources Budgeted - Detail No Other Match Funding Sources Found

Other Funding Sources No Other Funding Sources Found Total Other Funding Sources

Amount

Project # / Title: R2 INF / Infrastructure Round 2

Grantee Activity Number:	DPR R2		
Activity Title:	Drainage Po	oint Repair Round 2	
		A stinite Otation	
Activitiy Category:		Activity Status:	
Rehabilitation/reconstruction of a public improve	ement	Under Way	
Project Number:		Project Title:	
R2 INF		Infrastructure Round 2	
Projected Start Date:		Projected End Date:	
08/22/2017		08/21/2019	
Benefit Type: Area Benefit (Census)		Completed Activity Actual E	nd Date:
National Objective:		Responsible Organization:	
Low/Mod		City of New Orleans	
Overall		Jan 1 thru Mar 31, 2018	To Date
Total Projected Budget from All Sources		N/A	\$6,598,010.00
Total Budget		\$0.00	\$6,598,010.00
Total Obligated		\$0.00	\$6,598,010.00



Total Funds Drawdown	\$203,482.21	\$203,482.21
Program Funds Drawdown	\$203,482.21	\$203,482.21
Program Income Drawdown	\$0.00	\$0.00
Program Income Received	\$0.00	\$0.00
Total Funds Expended	\$0.00	\$0.00
City of New Orleans	\$0.00	\$0.00
Most Impacted and Distressed Expended	\$0.00	\$0.00
Match Contributed	\$0.00	\$0.00

The City has located 167 damanged drain lines throughout the City that will require point repairs. Damaged drain lines compromise the integrity of the City's storm water drainage system by proventing water from draining as designed.

Location Description:

Activity Progress Narrative:

Construction, construction management, and geotechnical engineering and materials testing were ongoing during this quarter. The first drawdown of \$203,482.21 was requested during this quarter for construction (\$122,922.87) and construction management (\$80,559.34).

Accomplishments Performance Measures

	This Report Period	Cumulative Actual Total / Expected
	Total	Total
# of Linear miles of Public	0	0/15888

Beneficiaries Performance Measures

	Beneficiaries -	Area Benefit Ce	ensus Method	ł
	Low	Mod	Total	Low/Mod
# of Persons	98705	48875	343829	42.92

Activity Locations

No Activity Locations found.

Other Funding Sources Budgeted - Detail

No Other Match Funding Sources Found



LMI%:

Project # / Title: R2-Administration / Administrative-Round 2

Grantee Activity	Number:
Activity Title:	

Admin. R2 Administration Round 2

Activitiy Category:	Activity Status:
Administration	Under Way
Project Number:	Project Title:
R2-Administration	Administrative-Round 2
Projected Start Date:	Projected End Date:
08/22/2017	08/21/2019
Benefit Type: N/A	Completed Activity Actual End Date:
National Objective:	Responsible Organization:
N/A	City of New Orleans

Overall	Jan 1 thru Mar 31, 2018	To Date
Total Projected Budget from All Sources	N/A	\$112,147.64
Total Budget	\$0.00	\$112,147.64
Total Obligated	\$0.00	\$112,147.64
Total Funds Drawdown	\$7,722.31	\$7,722.31
Program Funds Drawdown	\$7,722.31	\$7,722.31
Program Income Drawdown	\$0.00	\$0.00
Program Income Received	\$0.00	\$0.00
Total Funds Expended	\$0.00	\$0.00
City of New Orleans	\$0.00	\$0.00
Most Impacted and Distressed Expended	\$0.00	\$0.00
Match Contributed	\$0.00	\$0.00

Activity Description:

Cost associated with the administration of the Hurricane Isaac allocation.

Location Description:

Activity Progress Narrative:





Program funds for this activity totaled \$7,722.31 during this quarter. The expenses were as follows: \$922.31 - Purchase, delivery and installation of a bookcase and lateral file cabinet; and \$6,800.00 - Environmental Assessment.

Accomplishments Performance Measures

No Accomplishments Performance Measures

Beneficiaries Performance Measures

No Beneficiaries Performance Measures found.

Activity Locations

No Activity Locations found.

Other Funding Sources Budgeted - Detail

No Other Match Funding Sources Found

Other Funding Sources No Other Funding Sources Found Total Other Funding Sources Amount

Project # / Title: R2-PF / Public Facilities Round 2

Grantee Activity Number: Activity Title:	CDC R2 Criminal District Court Round 2
Activitiy Category:	Activity Status:
Rehabilitation/reconstruction of public facilities	Under Way
Project Number:	Project Title:

R2-PF

Projected Start Date: 08/22/2017

Benefit Type: Area Benefit (Census)

National Objective: Urgent Need Under Way **Project Title:** Public Facilities Round 2 **Projected End Date:** 08/21/2019 **Completed Activity Actual End Date:**

Responsible Organization: City of New Orleans

Overall

Jan 1 thru Mar 31, 2018 To Date



Total Projected Budget from All Sources	N/A	\$36,440.00
Total Budget	\$0.00	\$36,440.00
Total Obligated	\$0.00	\$36,440.00
Total Funds Drawdown	\$0.00	\$0.00
Program Funds Drawdown	\$0.00	\$0.00
Program Income Drawdown	\$0.00	\$0.00
Program Income Received	\$0.00	\$0.00
Total Funds Expended	\$0.00	\$0.00
City of New Orleans	\$0.00	\$0.00
Most Impacted and Distressed Expended	\$0.00	\$0.00
Match Contributed	\$0.00	\$0.00

Wind driven rain penetrated the building envelope causing significant damage to interior ceilings, walls, flooring and lighting.

Location Description:

Activity Progress Narrative:

This project is ongoing; however, there has been no drawdown of funds allocated for this activity.

Accomplishments Performance Measures

	This Report Period	Cumulative Actual Total / Expected
	Total	Total
# of public facilities	0	0/1

Beneficiaries Performance Measures

	Beneficiarie	Beneficiaries - Area Benefit Census Method		
	Low	Mod	Total	Low/Mod
# of Persons	98705	48875	343829	42.92

Activity Locations

LMI%:

No Activity Locations found.

Other Funding Sources Budgeted - Detail

No Other Match Funding Sources Found



Other Funding Sources

No Other Funding Sources Found Total Other Funding Sources



Grantee Activity Number: Activity Title:

Activitiy Category:	Activity Status:
Rehabilitation/reconstruction of public facilities	Under Way
Project Number:	Project Title:
R2-PF	Public Facilities Round 2
Projected Start Date:	Projected End Date:
08/22/2017	08/21/2019
Benefit Type: Area Benefit (Census)	Completed Activity Actual End Date:
National Objective:	Responsible Organization:
Urgent Need	City of New Orleans

Overall	Jan 1 thru Mar 31, 2018	To Date
Total Projected Budget from All Sources	N/A	\$1,184,402.36
Total Budget	\$0.00	\$1,184,402.36
Total Obligated	\$0.00	\$1,184,402.36
Total Funds Drawdown	\$219,543.88	\$219,543.88
Program Funds Drawdown	\$219,543.88	\$219,543.88
Program Income Drawdown	\$0.00	\$0.00
Program Income Received	\$0.00	\$0.00
Total Funds Expended	\$0.00	\$0.00
City of New Orleans	\$0.00	\$0.00
Most Impacted and Distressed Expended	\$0.00	\$0.00
Match Contributed	\$0.00	\$0.00

Activity Description:

DPW will construct a new Maintenance Administration Building with warehouse space consolidated into one structure and associated site work.

Location Description:

Activity Progress Narrative:

Construction of the new facility is ongoing and first drawdown of funds occurred during this quarter for construction expenses. Weekly meetings with the construction contractor have been implemented to ensure that the project continues to progress at an acceptable pace.

Accomplishments Performance Measures

	This Report Period	Cumulative Actual Total / Expected
	Total	Total
# of public facilities	0	0/1



Beneficiaries Performance Measures

	Beneficiaries - Area Benefit Census Method			
	Low	Mod	Total	Low/Mod
# of Persons	98705	48875	343829	42.92

LMI%:

Activity Locations

No Activity Locations found.

Other Funding Sources Budgeted - Detail

No Other Match Funding Sources Found

Other Funding Sources

No Other Funding Sources Found Total Other Funding Sources

