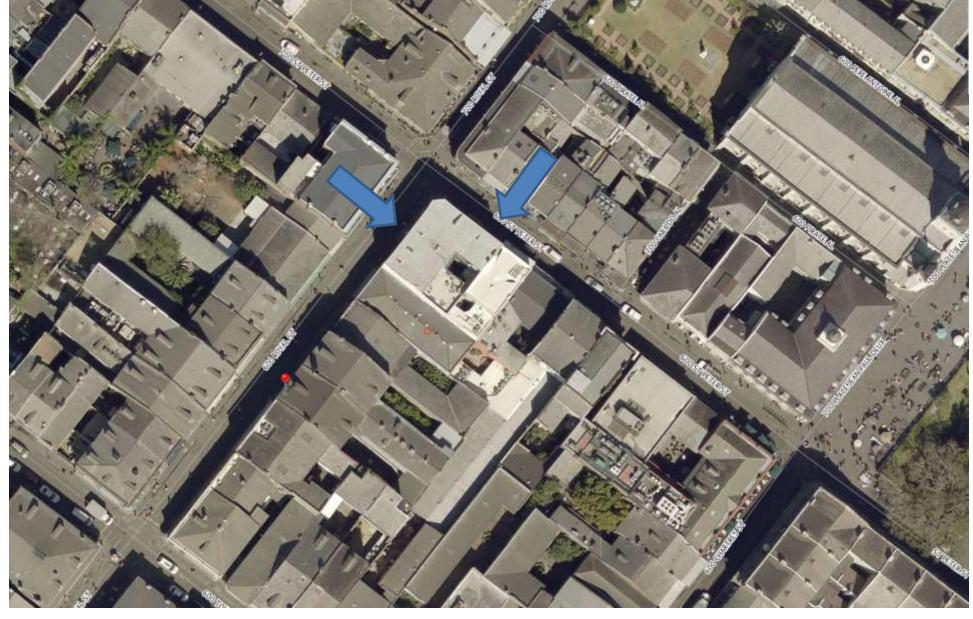
## Vieux Carré Commission Architectural Committee Meeting

Tuesday, March 27, 2018







636-40 Royal





636-40 Royal





636-40 Royal






636-40 Royal





636-40 Royal

































VCC Architectural Committee


March 13, 2018











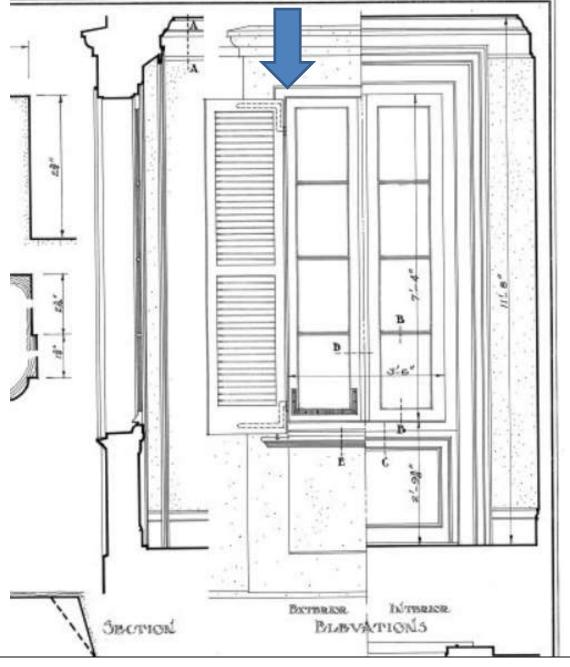


VCC Architectural Committee March 13, 2018

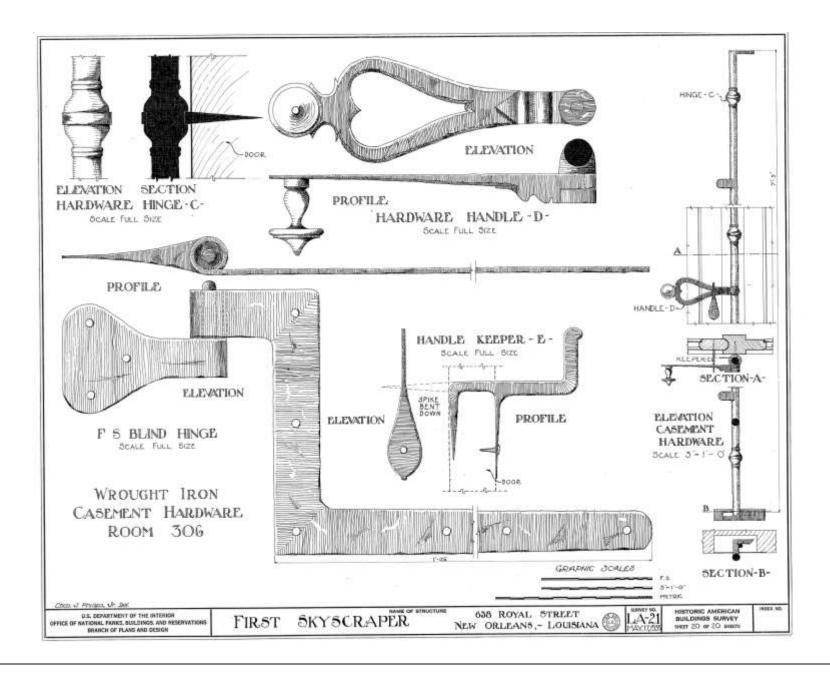




VCC Architectural Committee March 13, 2018













636-40 Royal




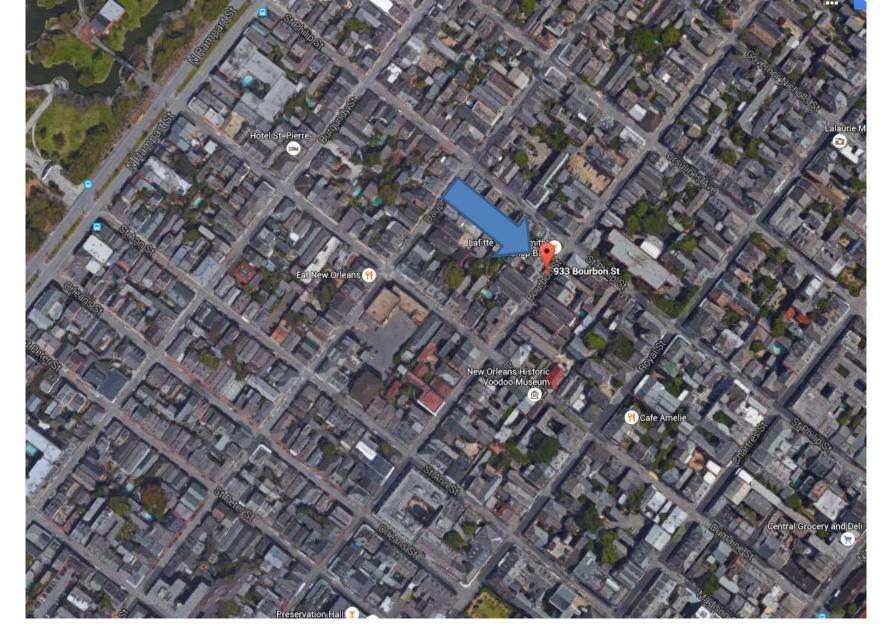


636-40 Royal






















922-35 Bourbon























922-35 Bourbon










922-35 Bourbon






922-35 Bourbon





922-35 Bourbon





922-35 Bourbon

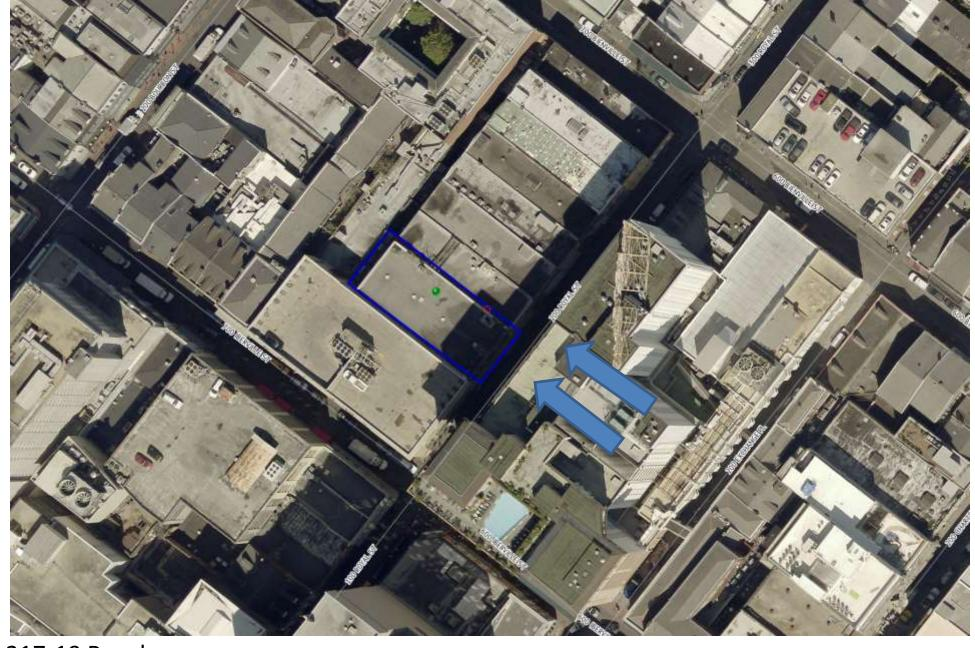




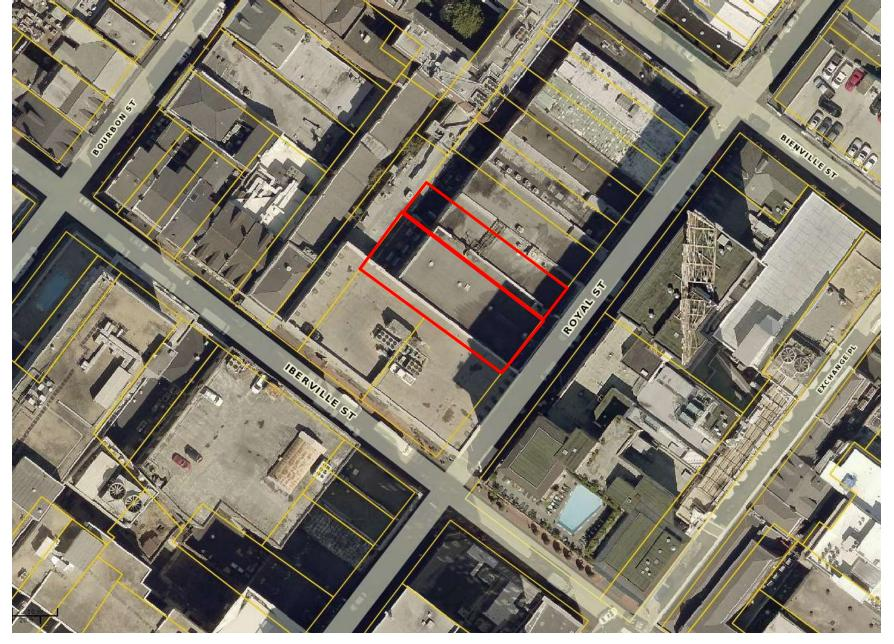
922-35 Bourbon

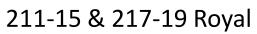







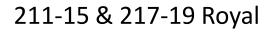
211-15 & 217-19 Royal















211-15 & 217-19 Royal

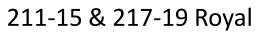




211-15 & 217-19 Royal

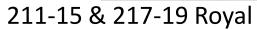






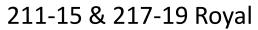






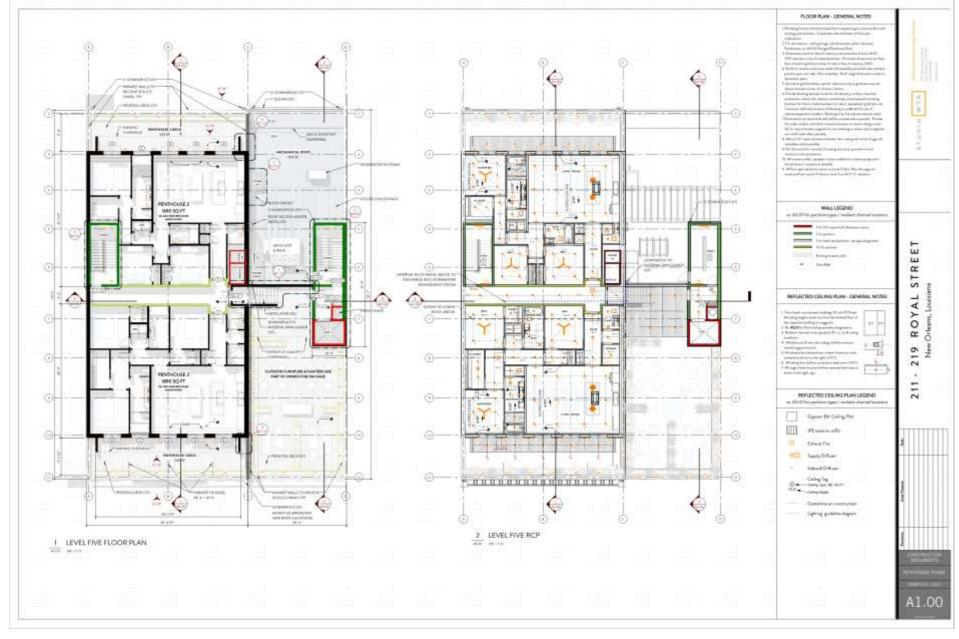


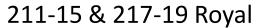






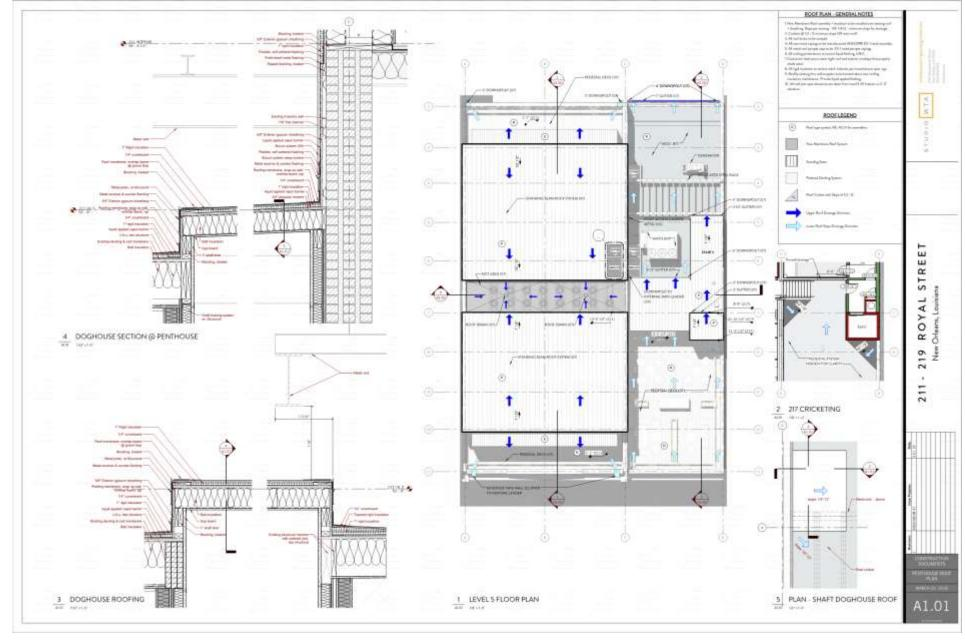
VCC Architectural Committee March 13, 2018

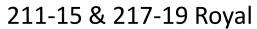






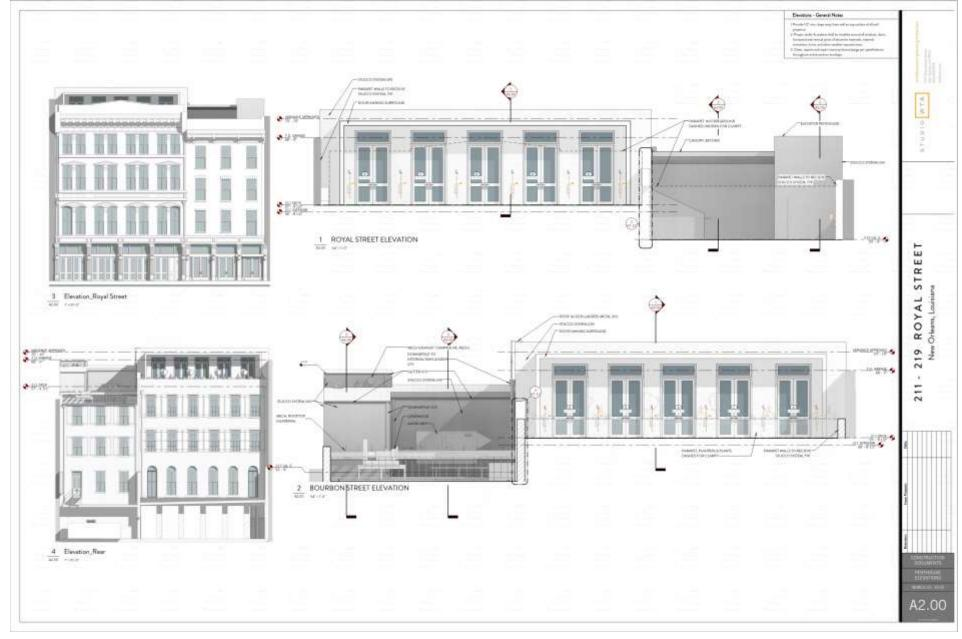
March 13, 2018

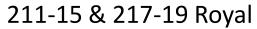






March 13, 2018



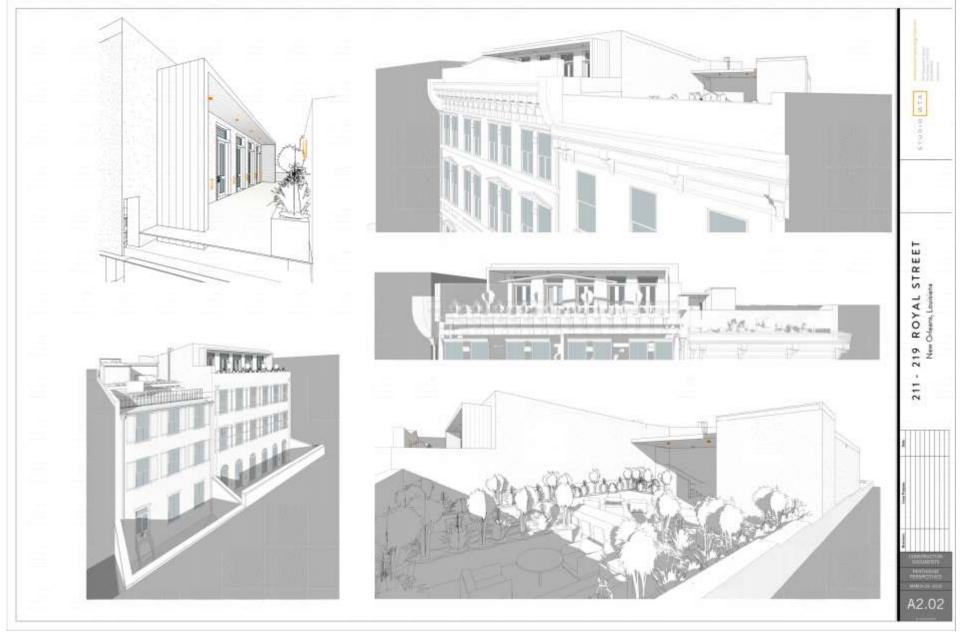






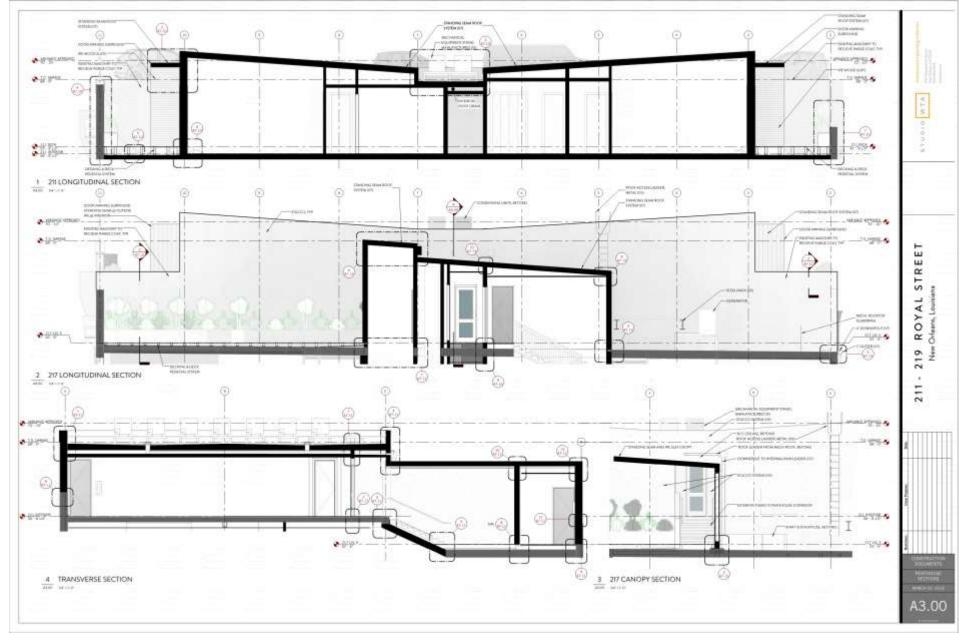
211-15 & 217-19 Royal






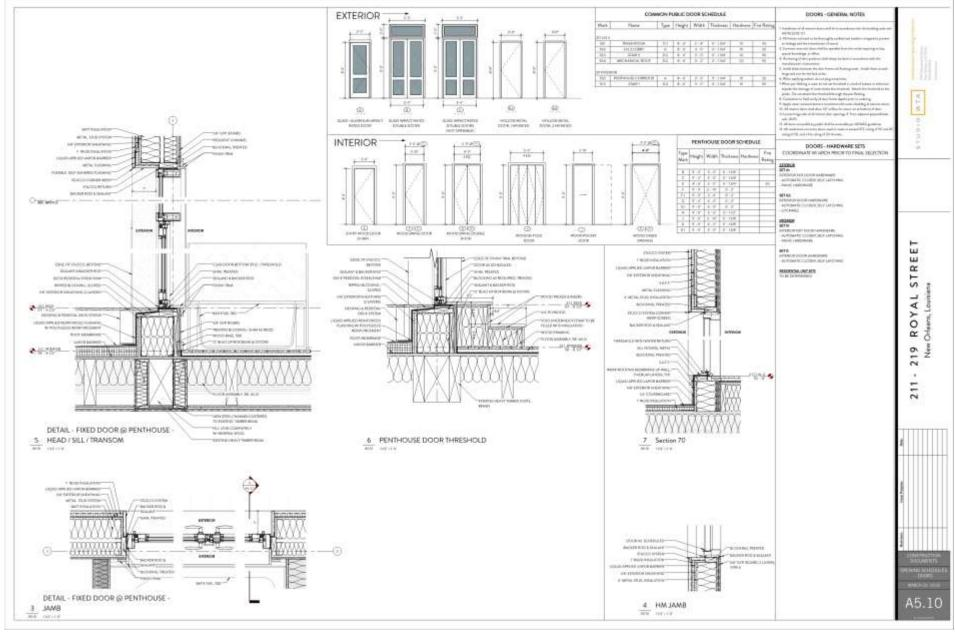
211-15 & 217-19 Royal







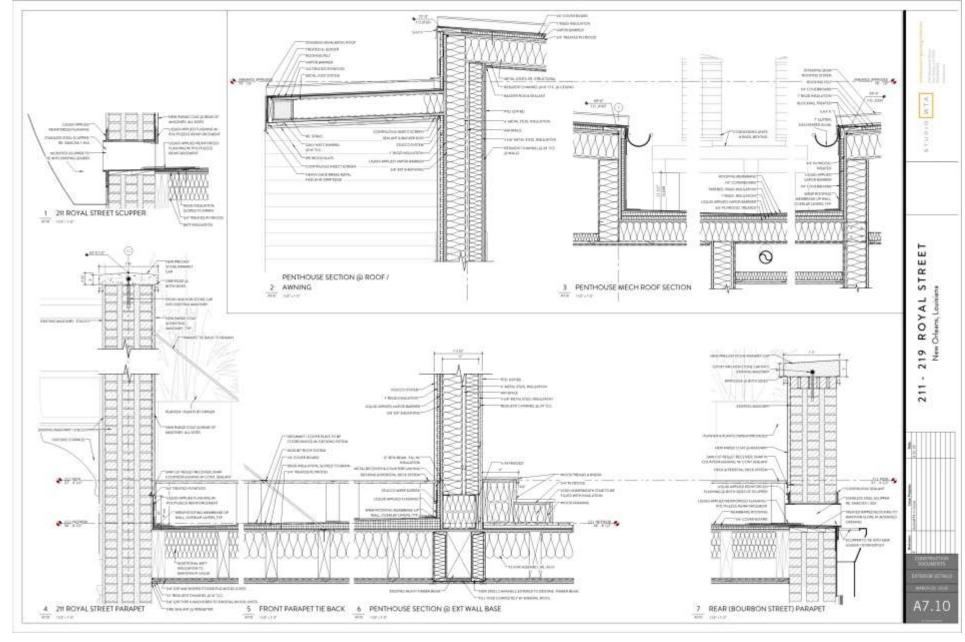


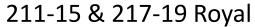


211-15 & 217-19 Royal

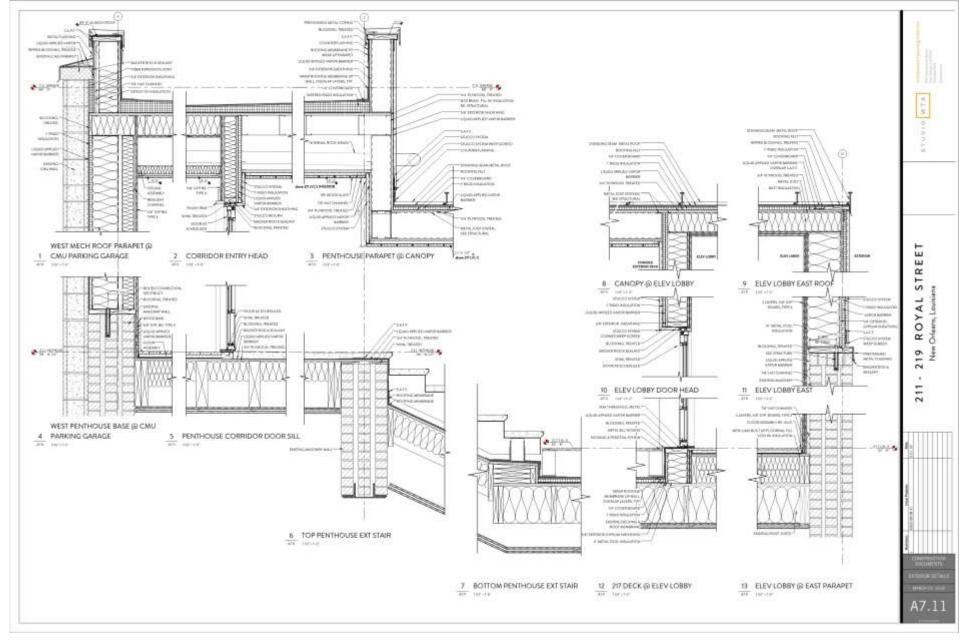


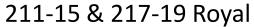
VCC Architectural Committee March 13, 2018





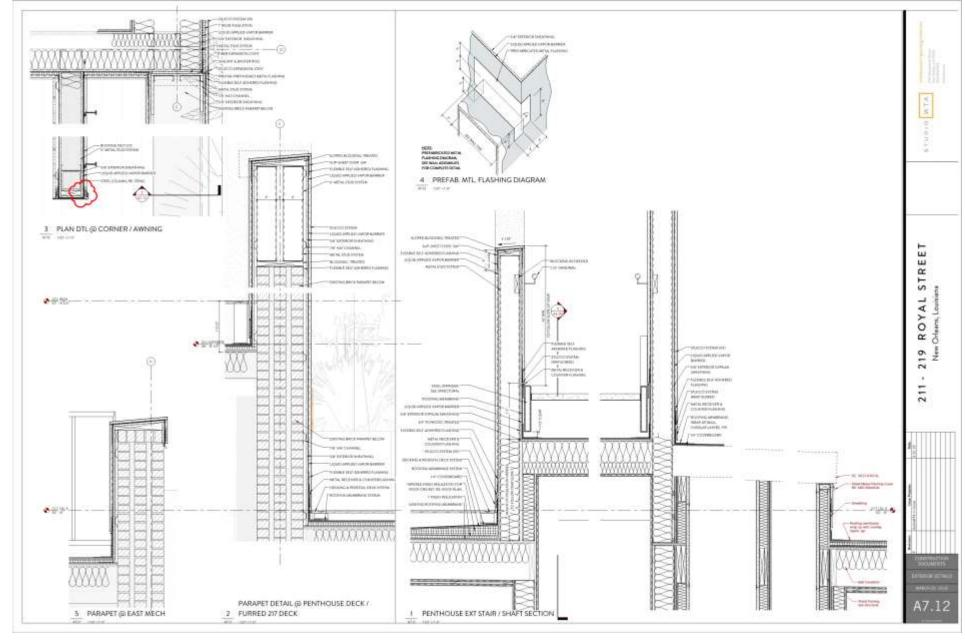










VCC Architectural Committee March 13, 2018





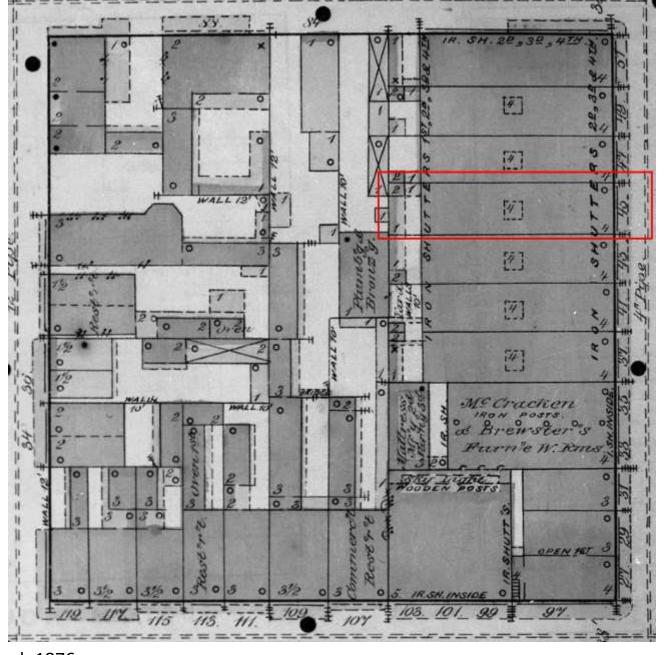

















1963




















229 Royal






229 Royal







229 Royal















229 Royal











229 Royal



229 Royal





229 Royal





229 Royal



229 Royal





229 Royal



229 Royal





229 Royal





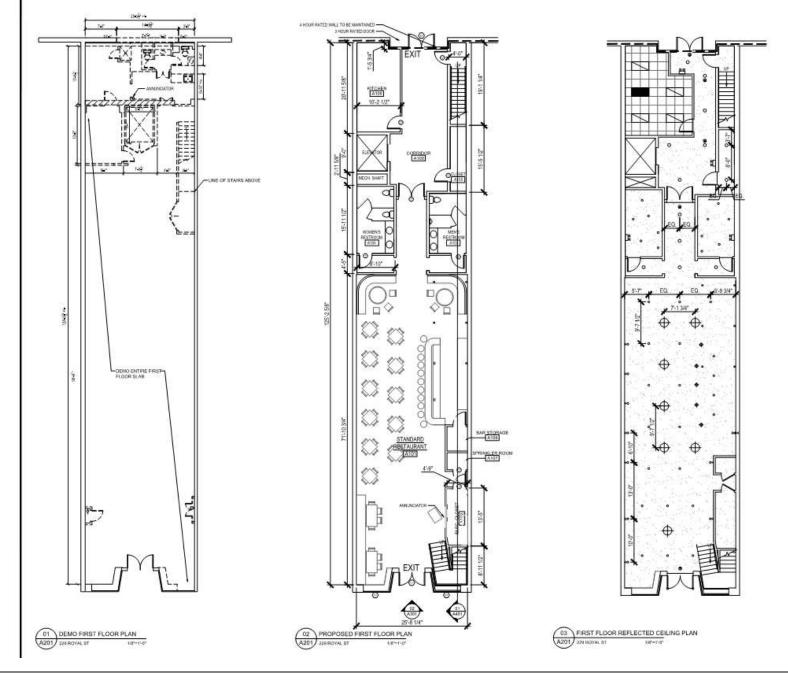
229 Royal



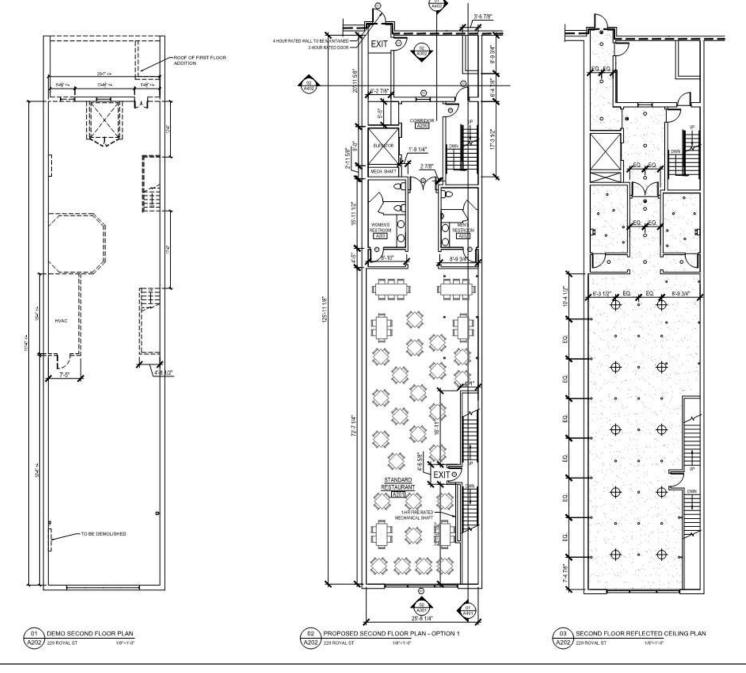




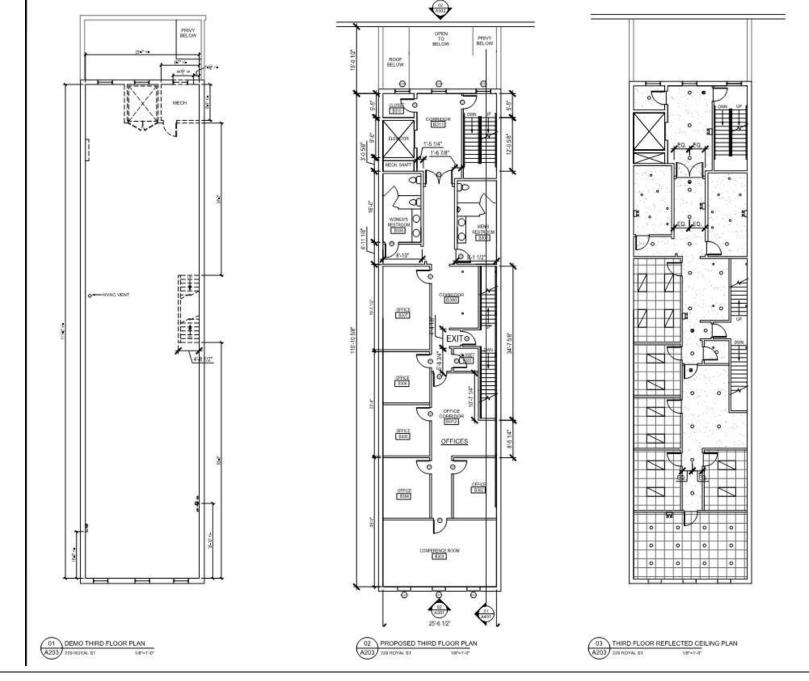




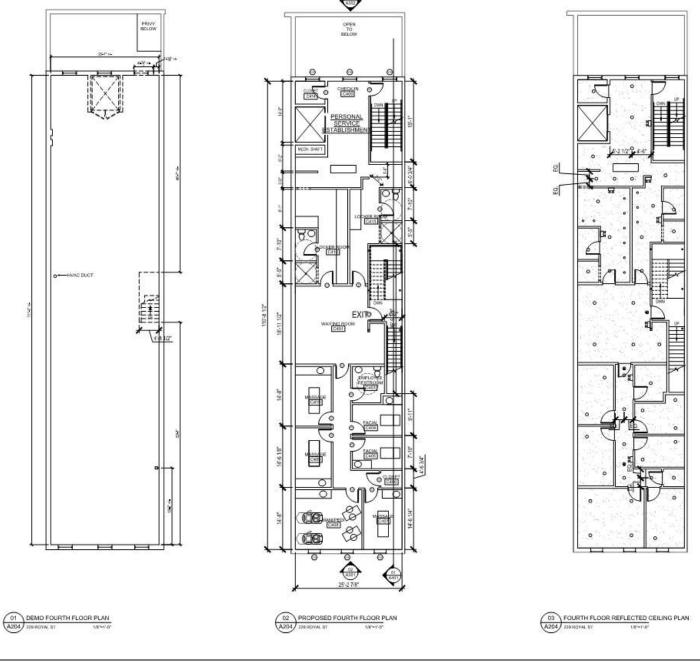




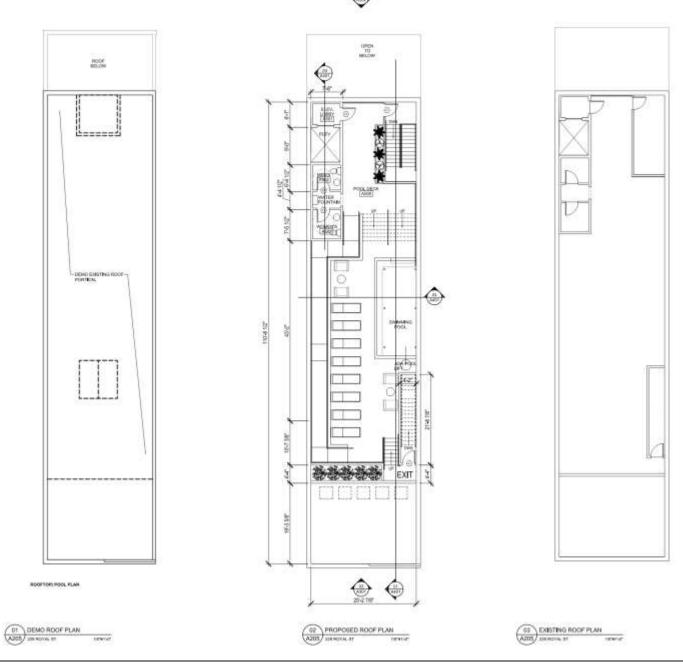










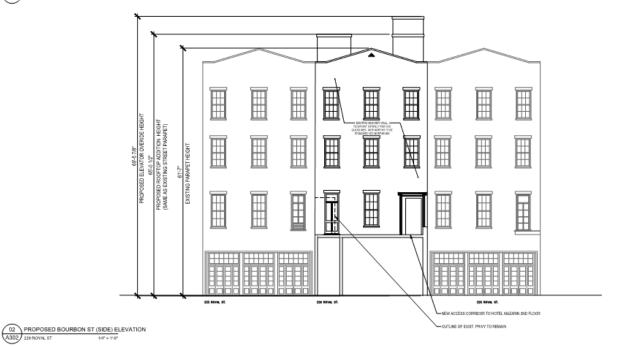


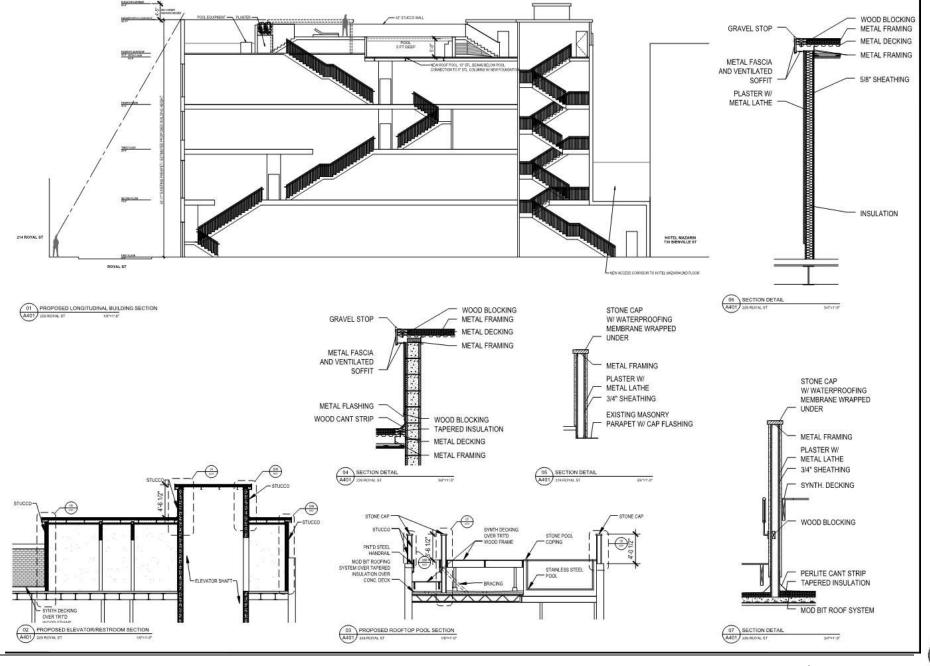




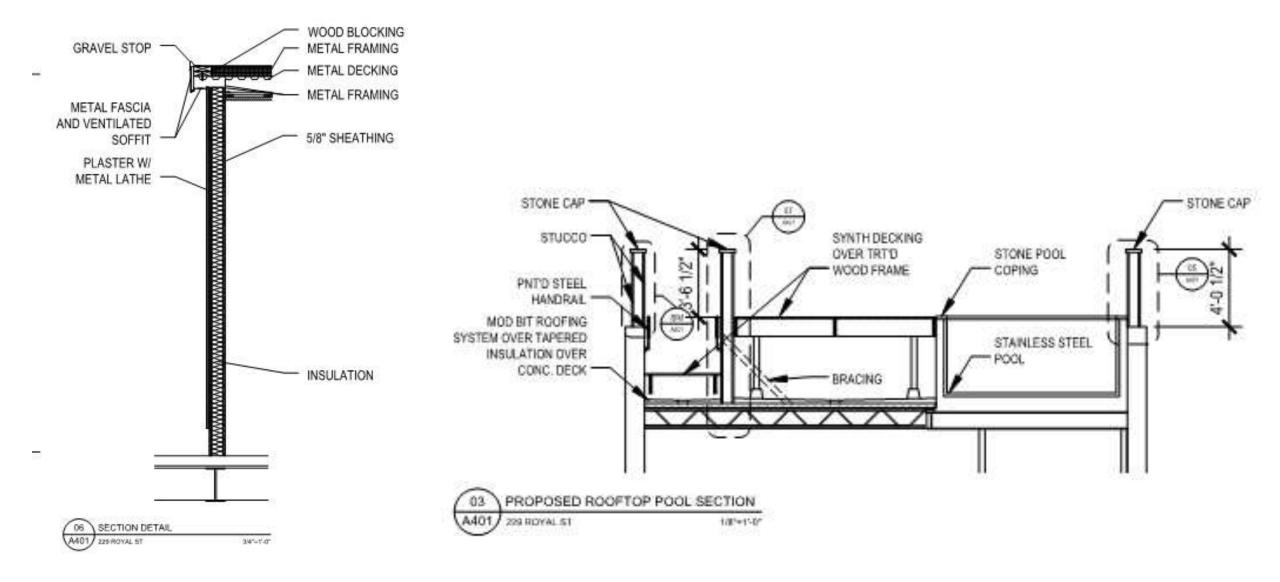


01 EXISTING BOURBON ST (SIDE) ELEVATION
A302 229 ROYAL ST 1H" = 1'-0"



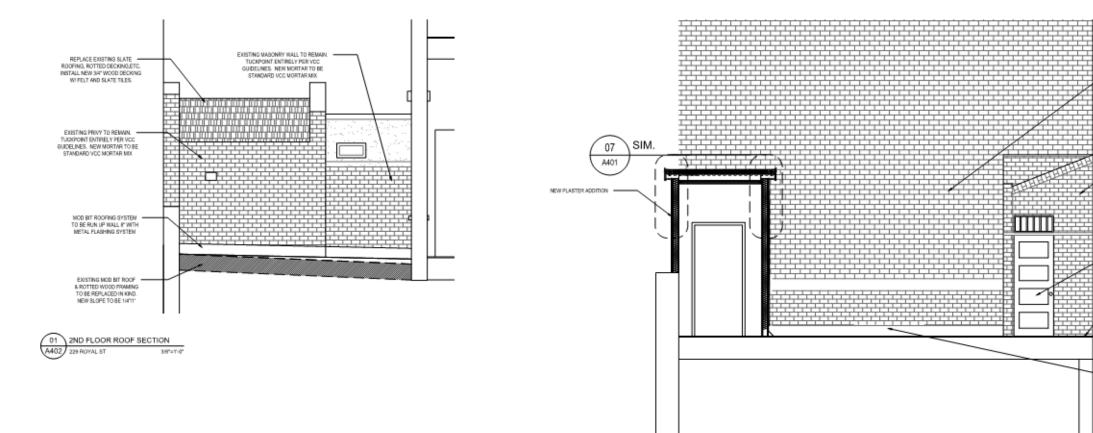


March 27, 2018









02 2ND FLOOR ROOF SECTION A402 229 ROYAL ST 385\*\*



EXISTING MAGONRY WALL.
 TUCKPOINT AS NEEDED PER VCC.

GUDELINES, NEW MORTAR TO NE STANDARD VCC MORTAR MIX

TUCKPOINT ENTIRELY PER VCC GUIDELINES. NEW MORTAR TO BE STANDARD VCC MORTAR MIX

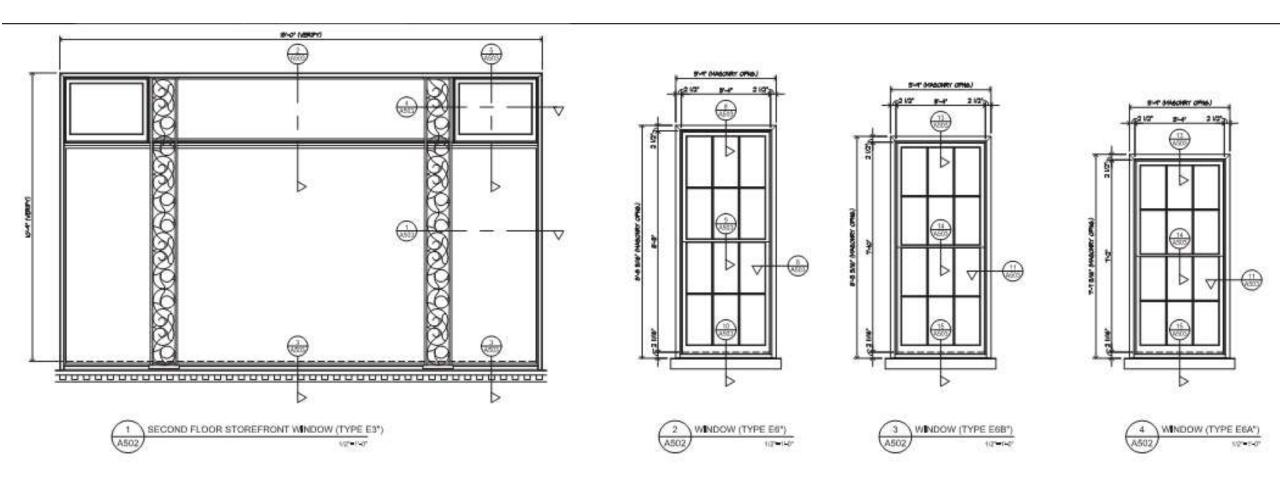
EXISTING WOOD DOOR & TRANSON TO BE REPLACED IN KIND.

EXISTING MOD BIT ROOF

A ROTTED WOOD FRAMING TO BE REPLACED IN KIND.


MEW SLOPE TO BE 1/4711

MOD BIT ROOFING SYSTEM TO BE RUN UP WALL 6" WITH METAL FLASHING SYSTEM











# **Wide Range of Capacities**



 6-30 ton RN Series Air-Cooled Condenser Packaged Rooftop Unit





 Dimpled heat exchanger provides energy efficient heat transfer and has no internal turbulator, which can corrode over time.



# Type GRV Gravity Relief/Intake Ventilator

# **General Information**

The GRV series relief ventilators are low silhouette spun aluminum units that match the appearance of the spun aluminum power roof ventilators.

The GRV provides for natural gravity ventilation and may also be used as an intake. For intake units, a minimum curb height of 12" is recommended.

# Sizes & Capacities

GRV relief ventilators are available in 12 sizes, models 090B through 480B. Performance capabilities include a broad capacity range from 250 to 25,100 CFM, with static pressure capabilities to % in. w.g.

# QuickShip Program

All GRV models and most optional accessories are available on the Twin City Fan & Blower QuickShip program. The QuickShip program provides rapid delivery of standard products so that tight project deadlines can be met and downtime on replacement work can be held to a minimum. Delivery options include shipments as quick as 48-hours. See Bulletin 4900 or contact your local sales representative for further information on the Twin City Fan & Blower QuickShip program.



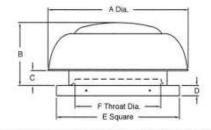
# **Construction Features**

- · Spun aluminum cover
- . Curb base constructed of aluminum
- · Galvanized steel bird screen is standard on all units

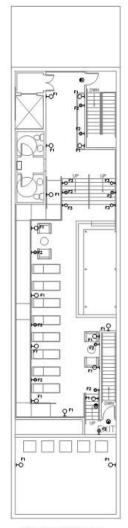
# **Options**

- · Backdraft damper (motorized and non-motorized)
- · Roof curbs
- Curb hinge
- · Special coatings
- · Aluminum bird screen
- · Aluminum insect screen

# **Dimensional Data**







ROOF TOP LIGHTING PLAN

## LIGHTING FIXTURES

- F1 COOPER XTOR28-Y WALL MOUNTED LED FIXTURE.
- F2 COOPER SURE-LITES AEL2-31-BZ EMERGENCY BATTERY FIXTURE.
- F3 VISTA SL-4243-Z-W-LBSND WALL MOUNTED LED PATH LIGHT.
- F4 PORTFOLIO 4.5 WATT, SPECIALTY TEXTURED BRONZE LED LOW VOLTAGE SPOT LIGHT. PROVIDE MOUNTING STAKES AND LOW VOLTAGE TRANSFORMER AS REQUIRED.

## ELECTRICAL SPECIFICATIONS

- All naterials used shall be new and shall bear a UL label
- All work shall be performed in a workmanlike namer by mechanics skilled in the trade.
- All work shall conform to the requirements of the Mational Electric Code and the rules, codes and regulations of City of New Driesns.
- All conductors shall be copper, minimum size AWG 12.
- All conduits shall be EMT, made up with compression fittings.
- Grounding shall be in accordance with NEC Article 250. Install ground conductor sized as per Table 250-95 in all receways.
- Verify exact requirements of equipment, requiring electrical connections, furnished by Dener or under other divisions prior to rough-in. Make necessary provisions for proper rough-in and final connection.
- Note the allowance for relocating any lighting fixture, wiring device, disconnect switch or equipment item prior to installation, whether furnished by others or by the electrical contractor, a distance of 10°0° or less from the locations indicated on the drowings without additional cost to the Damer.
- Visit the site of the proposed work, inspect the facilities and become familiar with the existing circuiting, possible installation difficulties, and restrictions attending the execution of the Contract. No additional compensation for failure to be so informed will be allowed.
- Re-use existing conduit and wiring where practical. Re-arrange circuitry as necessary to achieve the layout and switching as shown.
- Remove all electrical devices, fixtures, raceways, conductors, etc. not to be re-used or to remain.
- Perform an insulation test prior to energizing any port of the electrical system.
- At the completion of the project, furnish one (1) marked-up set of drawings showing 'as installed' conditions. At the completion of all work, apply for and deliver to Daner at no additional cost a Certificate of Approval from the City of New Driesns Inspection Section of the Department of Sofety and Permits.

Guarantee the entire installation for a period of one year from the date of acceptance.

- 20A, 120-277V, SPST WALL TOGGLE SWITCH, MOUNT AT 48" AFF, COLOR BY ARCHITECT HUBBELL C5120.
- 20A, 120-277V, 3 WAY WALL TOGGLE SWITCH, MOUNT AT 48" AFF, COLOR BY ARCHITECT.
- 20A, 120-277V, 4 WAY WALL TOSSILE SWITCH, MOUNT 48" AFF, COLOR BY ARCHITECT HUBBELL C5420.

- 15A, 2P, 3W, 125 Y DUPLEX RECEPTACLE, MOUNT AT 18" AFF, COLOR BY ARCHTECT. HUBBELL 5252.
- SAME AS ABOVE EXCEPT TWO RECEPTACLES MOUNTED ON ONE TWO GANG RING WITH TWO GANG PLATE.
- DUPLEX RECEPTACLE MOUNTED ABOVE COUNTER TOP, VERIFY EXACT MOUNTING HEIGHT WITH ARCHITECT PRIOR TO ROUGH-IN.

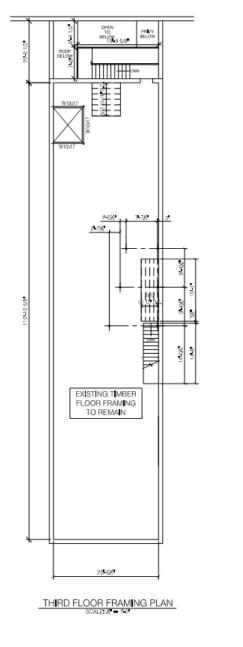
- TELEPHONE WALL ROUGH—IN. 4" SQUARE BOX WITH 1 GANG RING AND 1 GANG DEVICE PLATE, MOUNT AT 18" AFF, UNLESS NOTED OTHERWISE, PROVIDE PULL STRING IN 3/4"C FROM BOX TO ABOVE REJAINEST ACCESSIBLE CELING.
- DATA WALL ROUGH-IN. 4" SQUARE BOX WITH 1 CANC RING AND 1 CANC DEVICE PLUTE, MOUNT AT 18" AFF, UNLESS HOTED OTHERWISE. PROVIDE PULL STRING IN 3/4"C FROM BOX TO ABOVE HOMEST ACCESSIBLE COLLING.
- NOICHTES WEATHERPROOF DEVICE OR PIECE OF EQUIPMENT.
- NEXCATES DEVICE MOUNTED ABOVE COUNTER TOP SPLASH, COORDINATE WITH ARCHITECTURAL
- 4" OR 4-11/16" SQUARE JUNCTION BOX.

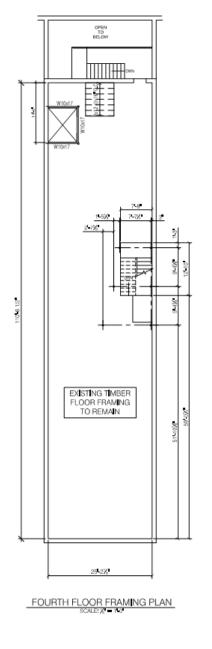
- MACHETIC MOTOR STAFTER, FWAR, HOA SWITCH, RUN PLOT LIGHT, 120V COL, 2 HO & 2 HC AUGULURY CONTACTS, & FUSED CONTROL TRANSFORMER.

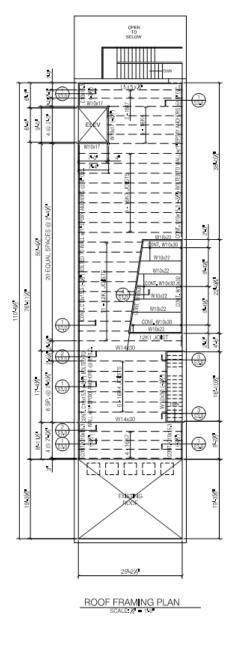
ALL TEMP REFRIGERATION SERVICES 271 HICHMAY 1085, MACESCHWILLE, LA 70447 PH (888) 626-1277 / FAX (985) 893-1568

NOTE:
THIS COMMING IS THE PROPERTY OF ALL TEMP
REFERGERATION SERVICES, ITS TO BE USED ONLY IN
COMMINCTION WITH LECTROAL INSTALLATION WORK
PEPFORMED BY ALL TEMP. SLUES BY ANY OTHER
PARTY IS STRICTLY PROHESTED.

	RE	VISIONS	
HO.	DESCRI	PTION	DATE
_			_
_			_
			-
ALTE		O 229 ROY RLEANS, LA	(AL ST.
	ROOF TOP	LIGHTING PL	AN
ALL TEM	PREFRIGERAT	TON SERVICES	E-5.0
3.20.2018	Code	Proj. Haz	Soule: NOTED
Beva	LO. By	Drawn Byt	Gid. By









504 BARCHINE STREET HOW ORLEANS, LA 70113 504 806 888 PHONE 584 585 6897 PAX

These destroys and specification have be proposed by one or white my line parameter against the contract of the parameter against the same of the first of the parameter and build married, who applicable accordance to planning against a contract or parameter against the parameter agains

229 Royal

**VCC Architectural Committee** 

March 27, 2018



The patented Lumark Crosstour -- LED Wall Pack Series of luminaries provides an architectural style with super bright, energy efficient LEDs. The low-profile, rugged die-cast aluminum construction, universal back box, stainless steel hardware along with a sealed and gasketed optical compartment make the Crosstour impervious to contaminants. The Crosstour wall luminaire is ideal for wall/surface, inverted mount for façade/canopy illumination, post/bollard, site lighting, floodlight and low level pathway illumination including stairs. Typical applications include building entrances, multi-use facilities, apartment buildings, institutions, schools, stairways and loading docks test.

Catalog #	Туре
Project	
Comments:	Date
Prepared by	

## SPECIFICATION FEATURES

Construction Slim, low-profile LED design with rugged one-piece, die-cast aluminum hinged removable door and back box. Matching housing styles incorporate both a small and medium design. The small housing is available in 12W, 18W and 26W. The medium housing is available in the 38W model. Patented secure lock hinge feature allows for safe and easy tool-less electrical connections with the supplied push-in connectors. Back box includes three half-inch, NPT threaded conduit entry points. The universal back box supports both the small and medium forms and mounts to standard 3-1/2" to 4" round and octagonal, 4" square, single gang and masonry junction boxes. Key hole gasket allows for adaptation to junction box or wall. External fin design extracts heat from the fixture surface. Onepiece silicone gasket seals door and back box. Minimum 5" wide pole for site lighting application. Not recommended for car wash applications.

# Optical

Silicone sealed optical LED chamber incorporates a custom engineered mirrored anodized reflector providing high-efficiency illumination. Optical assembly includes impact-resistant tempered glass and meets IESNA requirements for full cutoff compliance. Available in seven lumen packages; 5000K, 4000K and

## Electrical

LED driver is mounted to the die-cast housing for optimal heat sinking, LED thermal management system incorporates both conduction and natural convection to transfer heat rapidly away from the LED source, 12W, 18W, 26W and 38W series operate in -40°C to 40°C [-40°F to 104°F], High ambient 50°C models available. Crosstour luminaires maintain greater than 89% of initial light output after 72,000 hours of operation. Three half-inch NPT threaded conduit entry points allow for thru-branch wiring. Back box is an authorized

electrical wiring compartment. incorporates surge protection, 120-277V 50/60Hz or 347V 60Hz models.

# Finish

Crosstour is protected with a Super durable TGIC carbon bronze or summit white polyester powder coat paint. Super durable TGIC powder coat paint finishes withstand extreme climate conditions while providing optimal color and gloss retention of the installed life.

## Warranty

Five-year warranty.

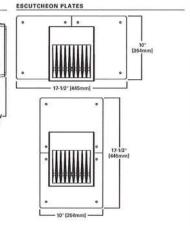


Lumark

XTOR **CROSSTOUR LED** 

APPLICATIONS: WALL / SURFACE POST / BOLLARD LOW LEVEL FLOODLIGHT INVERTED SITE LIGHTING

# DIMENSIONS 12W, 18W, 26W 6-3/4" [171mm] 38W -12W, 18W, 26W-5-3/4" (146mm) 38W 6-5/8" (168mm) -12W, 18W, 26W 38W 4" [102mm]





## CERTIFICATION DATA UL/cUL Wet Location Listed LM79 / LM80 Compliant

**ROHS Compliant** ADA Compliant NOM Compliant Models IP66 Ingressed Protection Rated Title 24 Compliant DesignLights Consortium\* Qualified\*

## TECHNICAL DATA 40°C Maximum Ambient Temperature

External Supply Wiring 90°C Minimum

Effective Projected Area (Sq. Ft.): XTOR1B, XTOR2B, XTOR3B=0.34 XTOR48=0.45

# SHIPPING DATA: Approximate Net Weight: 3,7 - 5.25 lbs. [1.7 - 2.4 kgs.]

TD514013EN 2017-07-25 12:21:59



\*www.designlights.org







## DESCRIPTION

**COOPER LIGHTING - SURE-LITES®** 

The Sure-Lites Architectural Emergency Light is designed to provide superior illumination while blending into the surrounding space. The housing is constructed of die-cast aluminum with an integral refractive polycarbonate lens and advanced optical design, which in conjunction with energy-efficient, long-lesting LEDs provides maximum path of egress lighting performance. The Sure-Lites Architectural Emergency Light is wet listed for temperatures between -30°C and 50°C (-22°F and 122°F). AEL2 has an always on mode and is available with Eegle Eye self diagnostics.

Catalog #	Туре
Project	
Comments	Date
Prepared by	

# SPECIFICATION FEATURES

## Electrical

- Dual Voltage Input, 120/277 VAC, 60Hz
- Line-latching - Solid-state Voltage Limited
- Charger
- Low-Voltage Disconnect
- Overload/Short Circuit Protection - Test Switch/Power Indicator Light
- Test Switch/Power Indicator
   Fully Recharged in 24 hours
- Self diagnostics

# **Housing Construction**

- Die-cast Aluminum Housing
   Universal Pattern Knockouts on rear of housing for direct
- mounting to junction box
   1/2" Threaded Conduit Access on
- 1/2" Inreaded Conduit Access of top surface
- Powder Coat Paint Finish - UV Stable Polycarbonate Lens
- Silicone Gaskets

# ry

- Sealed Nickel Cadmium - Maintenance free, long life
- Full Recharge Time, 24 hrs

# **Code Compliance**

- UL924 Listed
   UL Outdoor Wet Location Listed
- (suitable for wet and damp locations) - Life Safety NFPA 101
- Life Safety NFPA 10 - NEC/OSHA
- Most State and Local Codes
- City of Chicago Code
- New York City Code

## Warranty - Unit: 5-Year

- Battery: 15-year pro-rata

## Lamp Data

- 10 High Power LEDs
- Two color temperatures: 3000K and 5000K



# AEL 2 ARCHITECTURAL EMERGENCY LIGHT SERIES 2

DIE-CAST ALUMINUM

SURFACE MOUNT

SEALED NICKEL

LED LAMPS

EAGLE EYE SELF DIAGNOSTICS ALWAYS ON FEATURE

EMERGENCY LIGHTING

# RELIABILITY

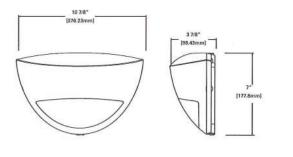
# ENERGY DATA

# Sealed Nickel Cadmium Battery

Input Current: (Used as emergency light only): 120V = 2.0 Watts 277V = 2.3 Watts

Input Current: (Used as dual purpose emergency light & always-on light fixture): 120V=5.2 Watts 277V=5.0 Watts

> ADX131226 2014-07-02 15:09:59



# Family AEL2 - Architectural Emergency Light 2 Color Temperature 31 - 3000K Ave 46 - 5000K Ave 46 - 5000K Ave 46 - 5000K Ave 47 - 5000K Ave 48 - 5000K Ave 49 - 5000K Ave 40 - 5000K Ave 4


# Cooper Lighting

Specifications and dimensions subject to change without notice.

Consult your representative for additional options and finishes.







Lamp Type: T3, LED Max Wattage: 20W Material: Aluminum

# Support Material

Accessories (productAcc.aspx?prodid=165)

4243-LED Specification Sheet (Files/Specs/4243-LED-spec.pdf)

4243 Specification Sheet (Files/Specs/4243-spec.pdf)



# SHOP ALL SPRING BLACK FRIDAY DEALS + FREE PARCEL SHIPPING WITH MYLOWE'S, SHOP NOW>



Prices, promotions, styles, and availability may vary. Our local stores do not honor online pricing. Prices and availability of products and services are subject to change without notice. Errors will be corrected where discovered, and Lowe's reserves the right to revoke any stated offer and to correct any errors, inaccuracies or omissions including after an order has been submitted.

Item # 475573 Model # 00694

Portfolio 4.5-Watt (20 W Equivalent) Specialty Textured Bronze Low Voltage LED Spot Light



85% Recommend







Buy 3, Get 10% Off



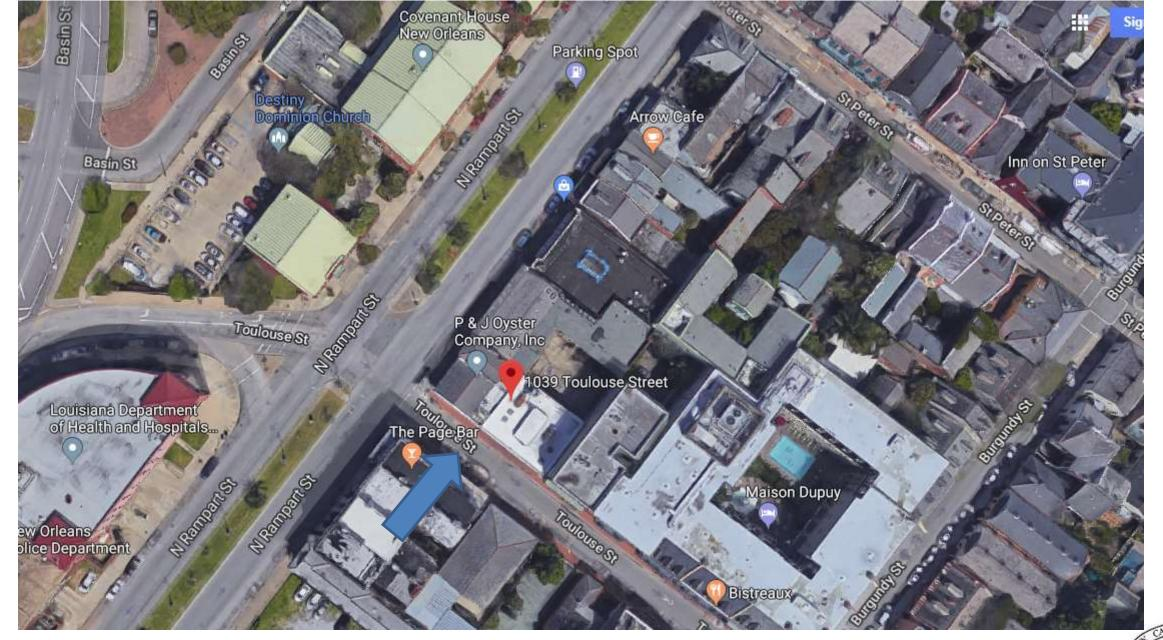
today at Metairie

Lowe's!

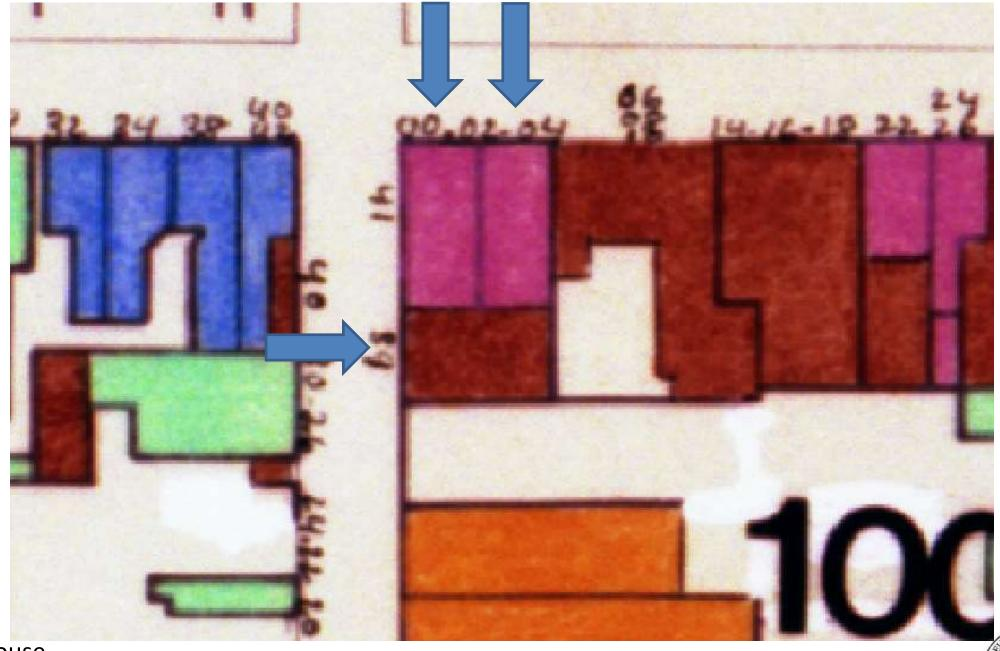
Aisle 8, Bay 9








1039 Toulouse



1039 Toulouse









1039 Toulous



VCC Architectural Committee March 27, 2018



1039 Toulouse






1039 Toulouse







VCC Architectural Committee March 27, 2018






















VCC Architectural Committee March 27, 2018







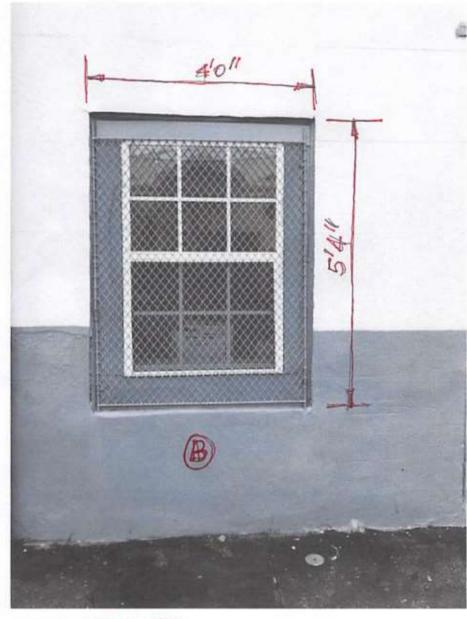




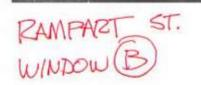










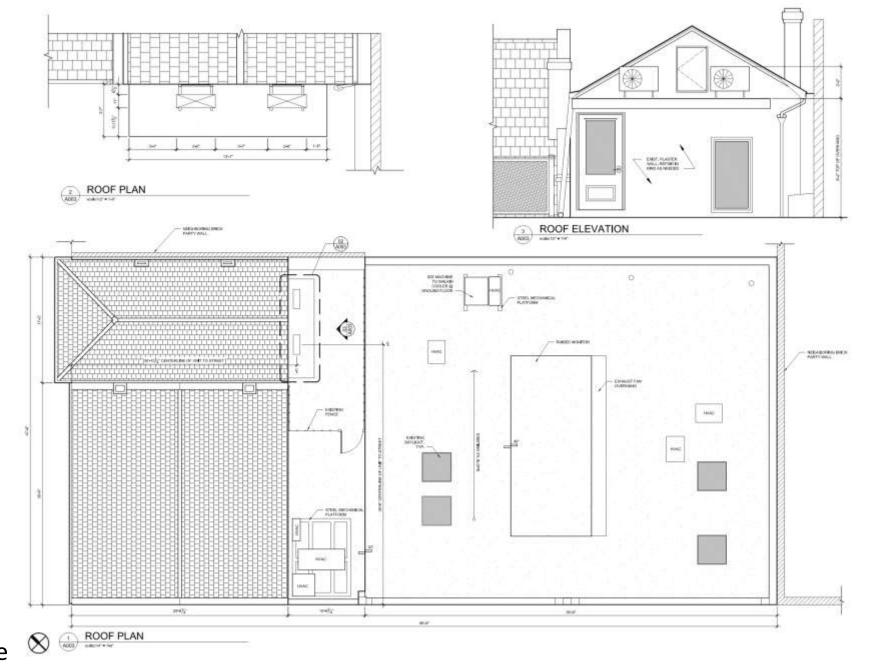






GOO RAMPART ST. WINDOW A) EXTGRIOR





**VCC Architectural Committee** 

March 27, 2018

AND DESCRIPTIONS

P&J OYSTER COMPANY

-REVISIONS-

DRAWNS EXISTING ROOF PLAN & ELEXATION

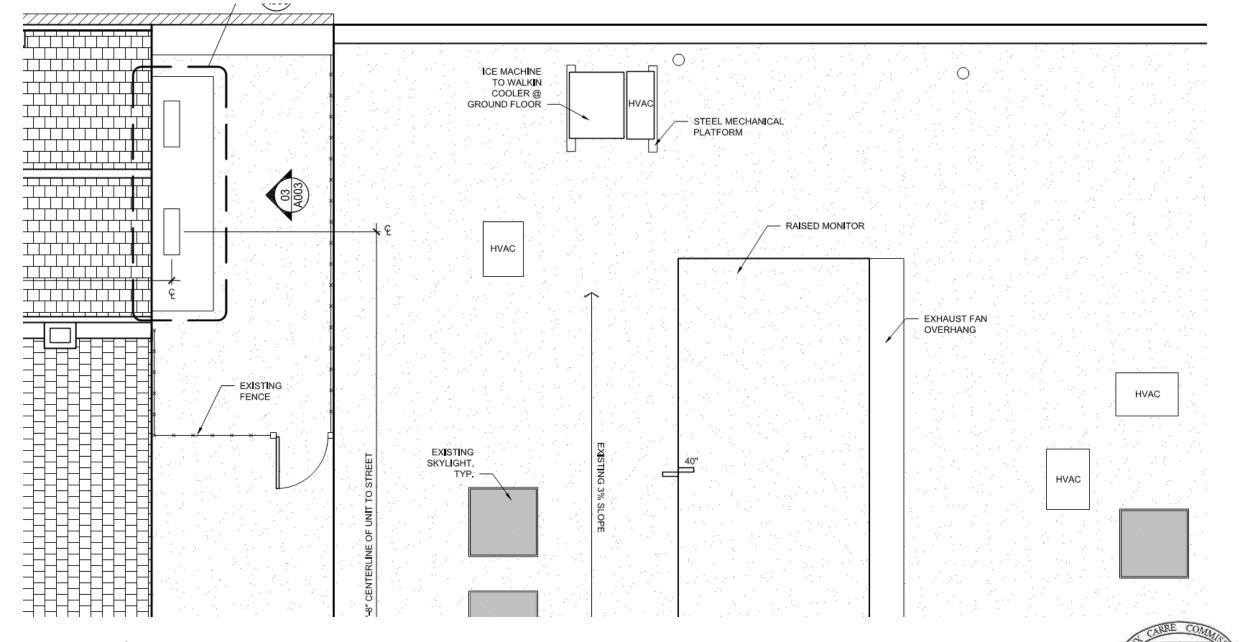
A003

1036 TOULOUSE STREET NEW ORLEANS, LA 70112






































828 Toulouse – Toulouse elevation of 832 rear building VCC Architectural Committee




828 Toulouse – Example of stair through gallery arrangement VCC Architectural Committee





828 Toulouse – Example of stair through gallery arrangement VCC Architectural Committee





828 Toulouse – Courtyard infill of 832 rear building VCC Architectural Committee

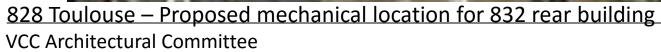


828 Toulouse – Courtyard infill of 832 rear building VCC Architectural Committee

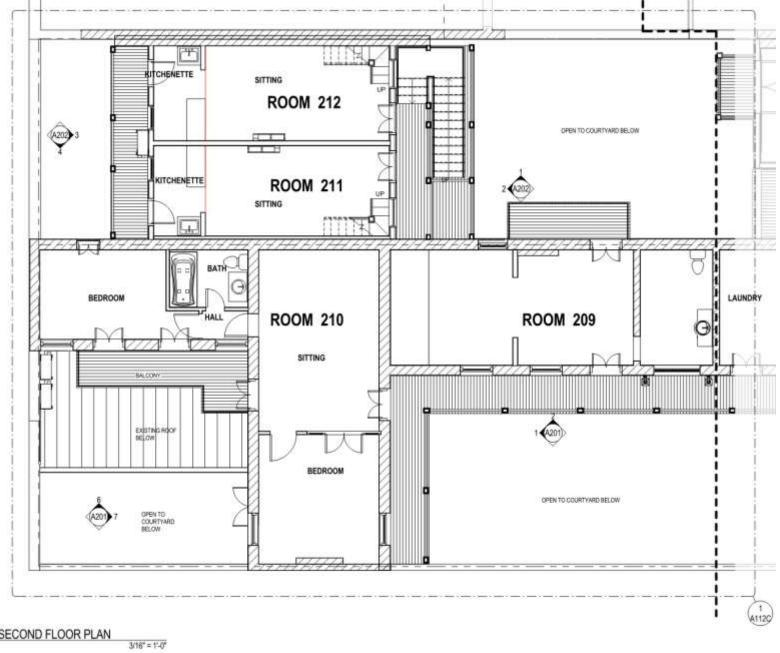


828 Toulouse – Proposed mechanical location for 832 rear building VCC Architectural Committee



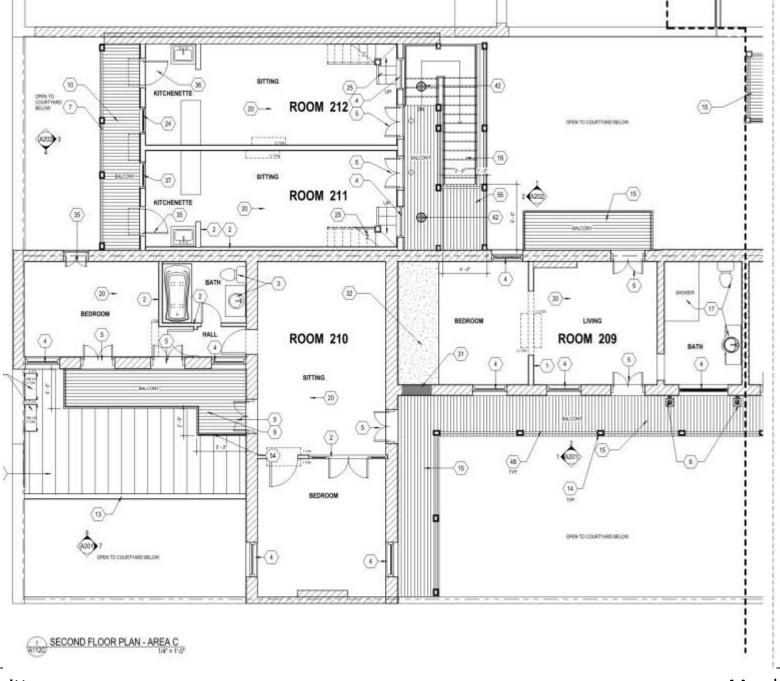


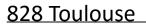


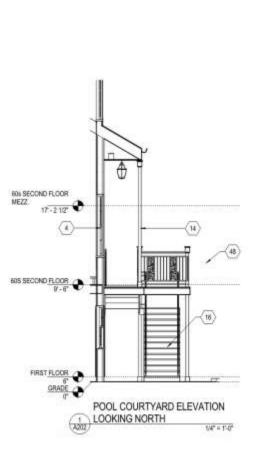


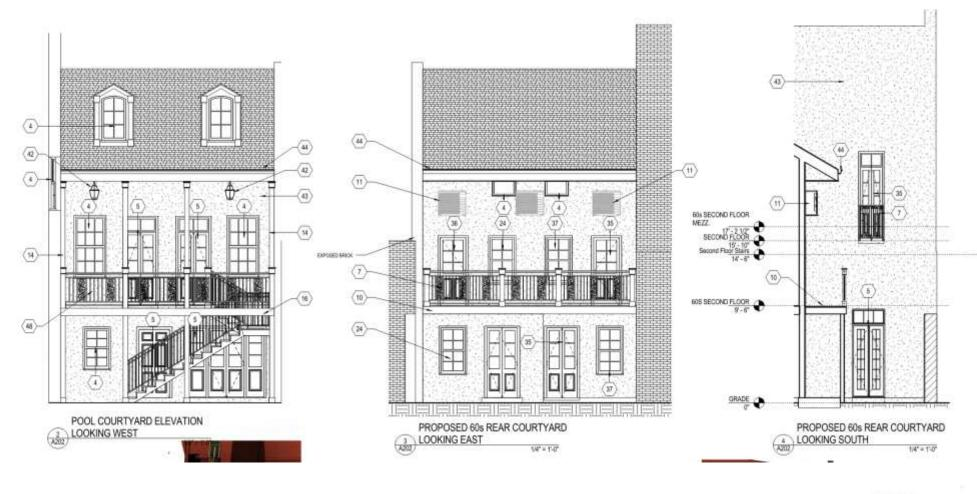










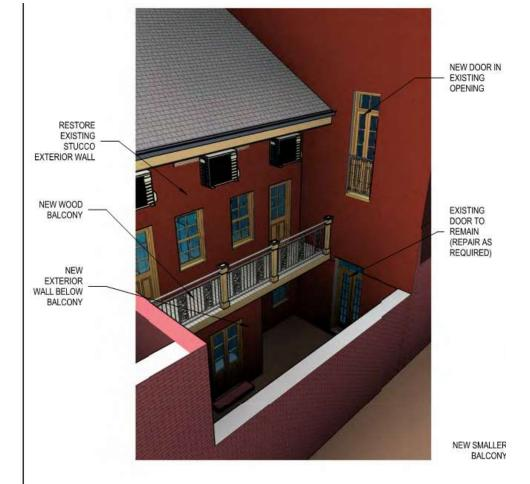






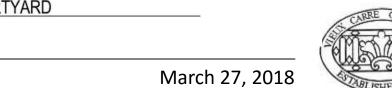
PROPOSED VIEW AT POOL COURTYARD


8 COURTYARD
828 Foulouse
VCC Architectural Committee



PROPOSED VIEW AT 60S REAR

5
COURTYARD





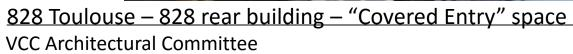




PICTURE FROM MIDDLE COURT YARD 828 TOULOUSE ST


















828 Toulouse – 828 rear building – Courtyard Infill space VCC Architectural Committee






828 Toulouse – 828 rear building – Courtyard Infill space VCC Architectural Committee






828 Toulouse – 828 rear building – Above Courtyard Infill space VCC Architectural Committee









828 Toulouse – 828 rear building – Above Courtyard Infill space VCC Architectural Committee





828 Toulouse – 828 rear building – Above Courtyard Infill space VCC Architectural Committee







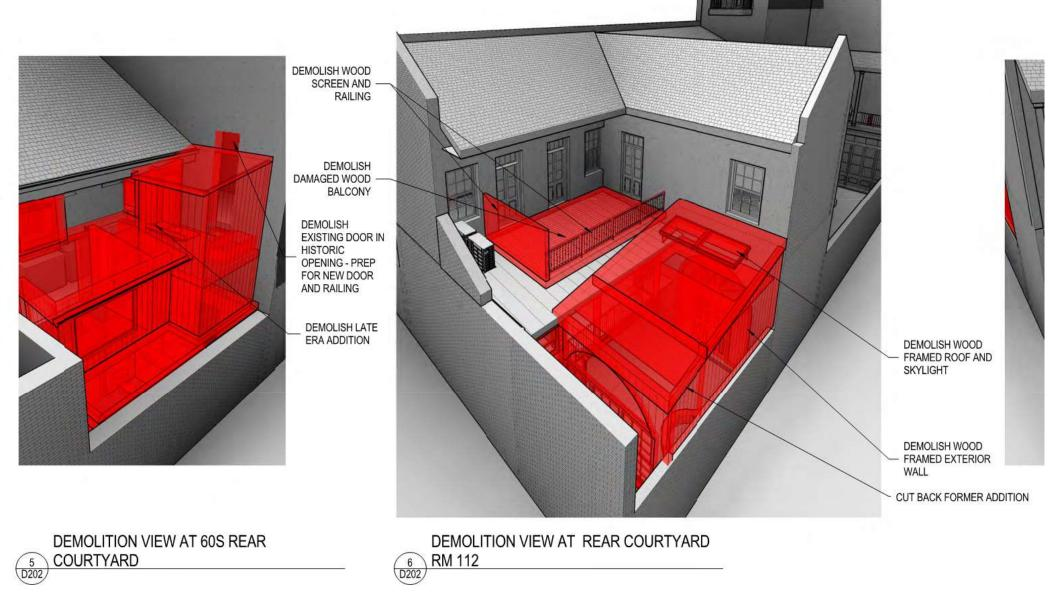


PRETURE FROM REAR COURT YARD
828 TOULOUSE

828 Toulouse – 828 rear building – May 1964 VCC Architectural Committee



March 27, 2018



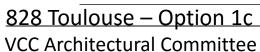






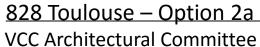




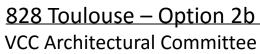








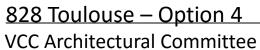













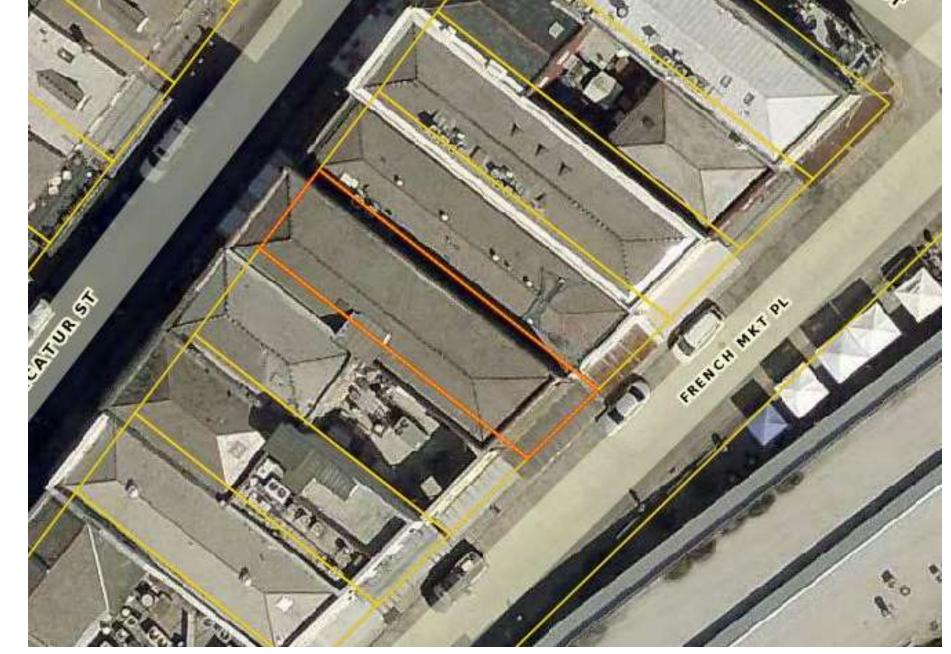






















VCC Architectural Committee March 27, 2018





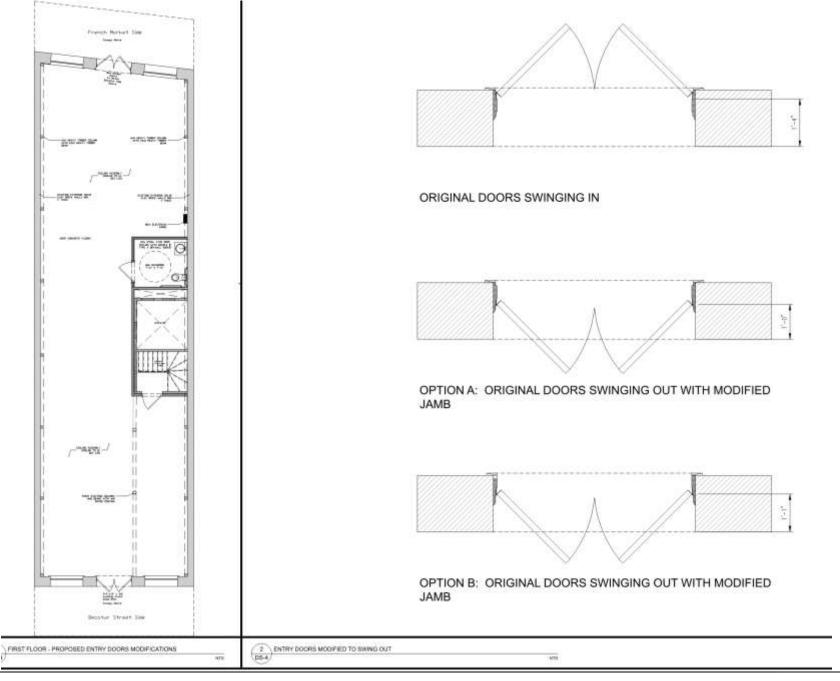




TOW AWAY ZONE dixle produce and packaging, inc. B IN FRENCH MARKET MACK FROM 522-6941

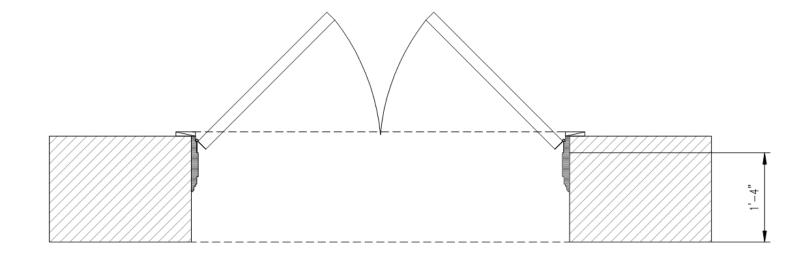
1124 Decatur – French Market Place elevation - 1989

VCC Architectural Committee

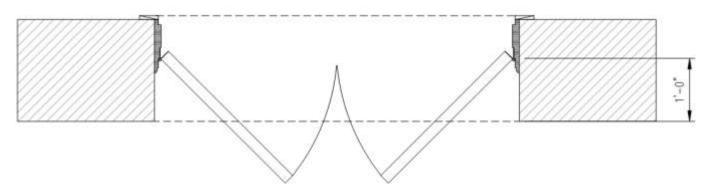


1124 Decatur



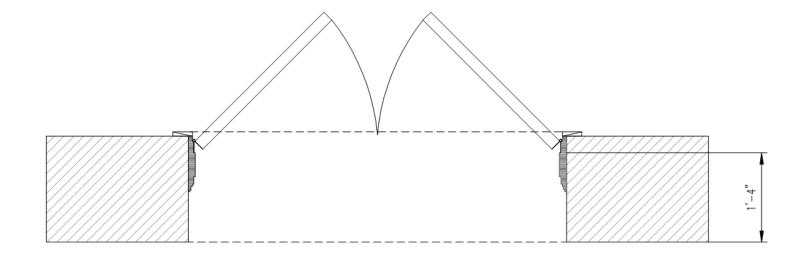


## ORIGINAL DOORS SWINGING IN

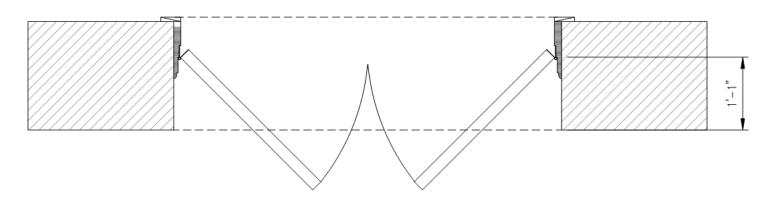


OPTION A: ORIGINAL DOORS SWINGING OUT WITH MODIFIED JAMB





## ORIGINAL DOORS SWINGING IN



OPTION B: ORIGINAL DOORS SWINGING OUT WITH MODIFIED JAMB































518 Dumaine



VCC Architectural Committee March 27, 2018




518 Dumaine - 1964






518 Dumaine

























518 Dumaine



518 Dumaine



518 Dumaine

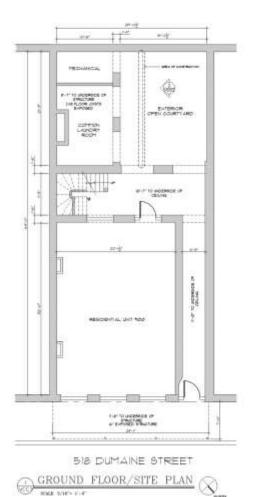
#### PROJECT DIRECTORY

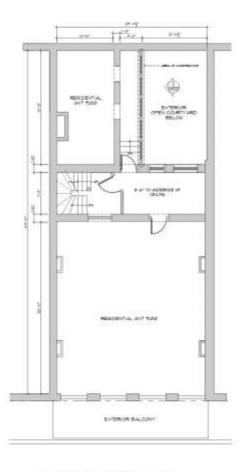
ABONTECT OF SECOND BROWNE AND THE TILD ON SECOND CONTROL OF SECOND

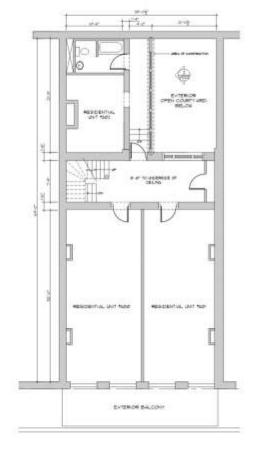
DUSTING
THE ALLEY IS RELLY
LUMINES REPORTABLE LIVES THOSE
4040 SHODOO Y LLAGE DRIVE, \*40
BUTON SOURCE, 1.4 TORY
TSL. 1644 186-201
ETHAL SHOULESTERNING ACOM

### 518 DUMAINE STREET COURTYARD RENOVATIONS PHASE 1

#### 518 DUMAINE STREET NEW ORLEANS, LOUISIANA 70116





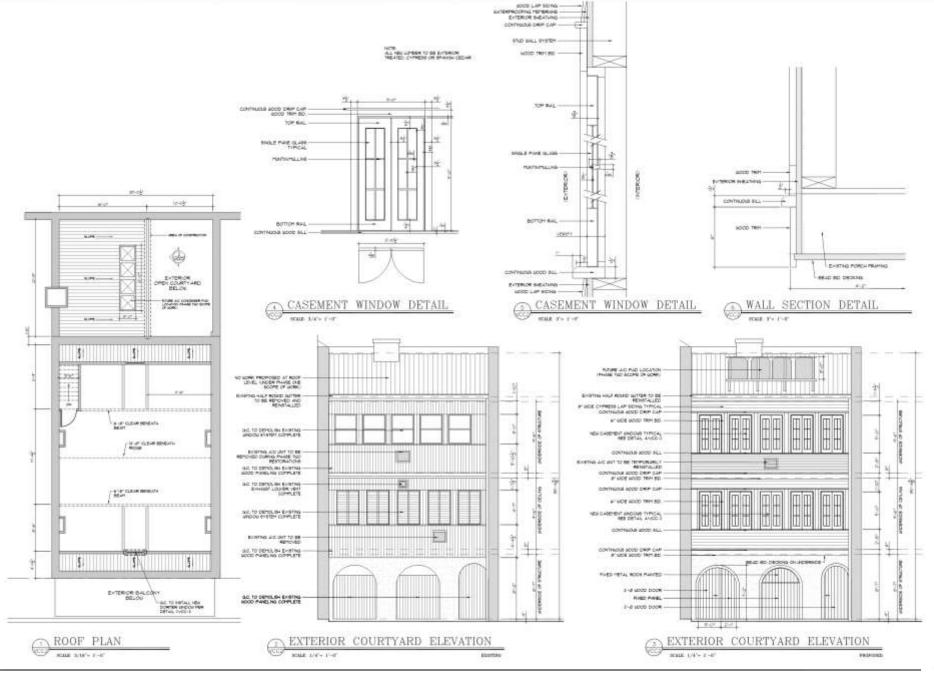






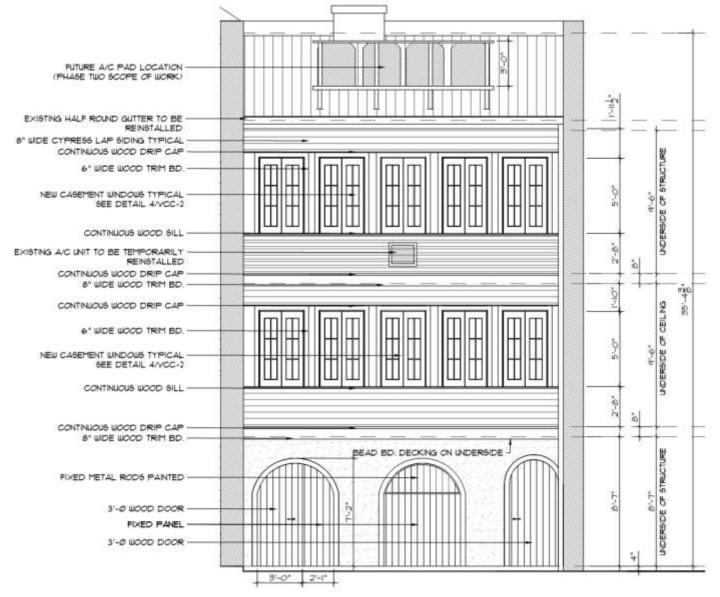






518 Dumaine


, 2018

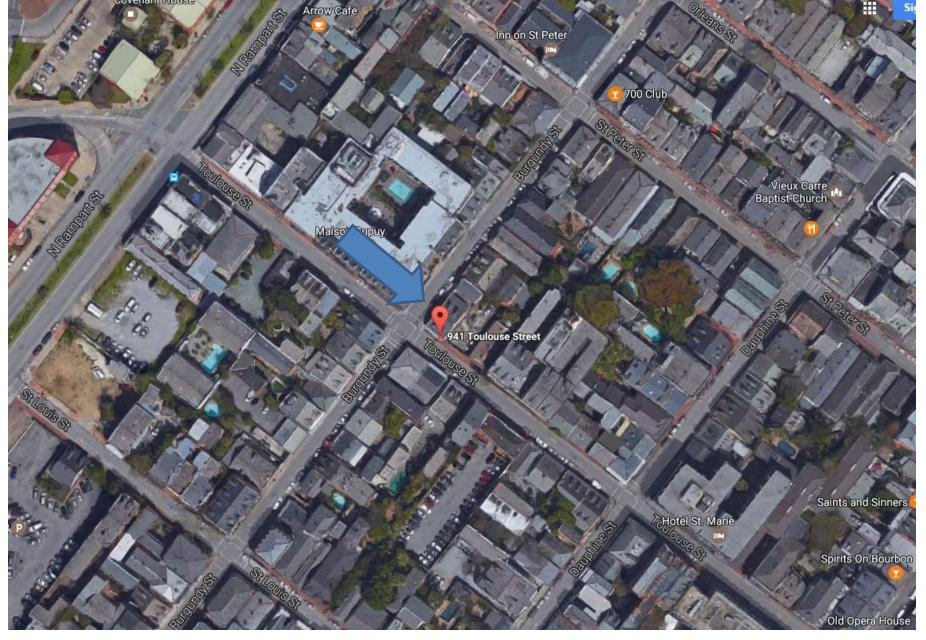












941 Toulouse





941 Toulouse



March 27, 2018

VCC Architectural Committee



941 Toulouse - 1983

TAPLISHED SS



941 Toulouse - 1983

ARLISHED ST




941 Toulouse - 2014





## 941 Toulouse






## 941 Toulouse





941 Toulouse - 2015






941 Toulouse





941 Toulouse






941 Toulouse





















THOMAS E. PITTMAN P. E.

CONSULTING ENGINEER

18080 BRANDON DR. E

HAMMOND, LA. 70403

OFFICE: 985-662-5054

CELL: 985-969-4834

City of New Orleans

03/21/18

Vieux Carre' Commission

1300 Perdido St.

New Orleans, La. 70112

Re: 941 Toulose / 606 Burgundy

Attn: Mr. Nicholas Albrecht

Mr. Albrecht:

I have reviewed the minutes of your 3/13/18 meeting and comments that you have addressed and have the following comments. I see no negative structural problem with replacing the square tie rod end plates with a round plate. Re aligning the tie rods to achieve a horizontal alignment will not diminish the structural capability of the tie rods.

The outriggers at the balcony are in good condition generally, however, to adequately support the anticipated imposed loads, the 3/8" plate with gussets will allow all of the outriggers to support the balcony as a unit. This would give the proper support needed. The 3/8" steel plate with gusset plates to attach the outriggers running horizontally along the balcony is necessary and will be a permanent solution.

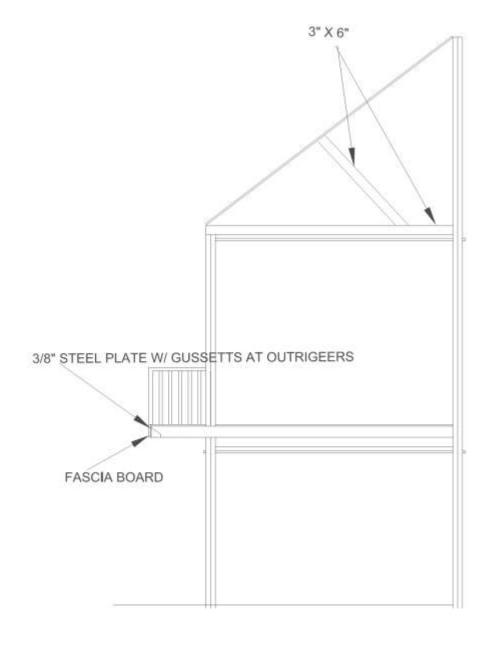
THANK YOU,

941 Toulouse

VCC Architectural Committee

THOMAS E. PITTMAN P. E.








FRAMING PLAN - ALTERNATE #1








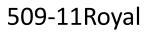
















509-11 Royal





509-11 Royal



509-11 Royal - 1938





Window # 1

Remove multions

and window

Outer Support to


insert solvid

plate glass
Shatterproof-

- win he new wood outer

509-11 Royal

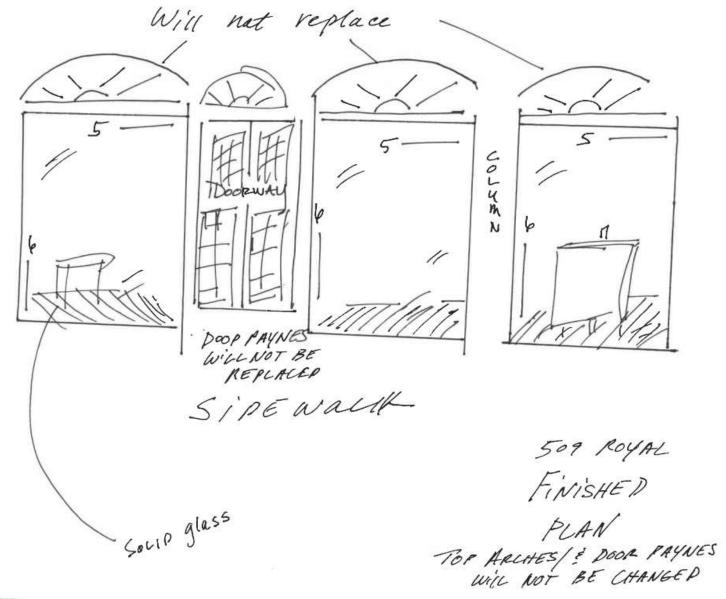




INDOOR WINDOW!

509-11 Royal






509-11 Royal



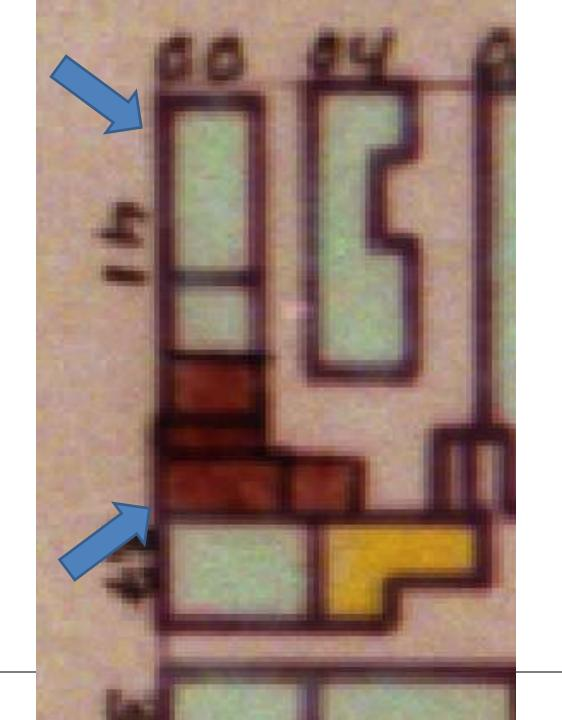
# 534 Esplanade Application Withdrawn





1300 Chartres











VCC Architectural Committee March 27, 2018



1300 Chartres



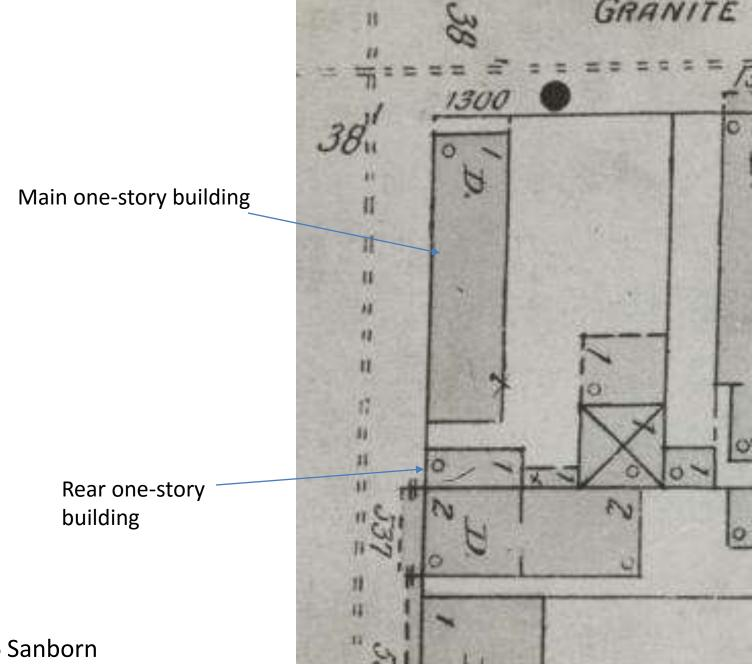
VCC Architectural Committee March 27, 2018





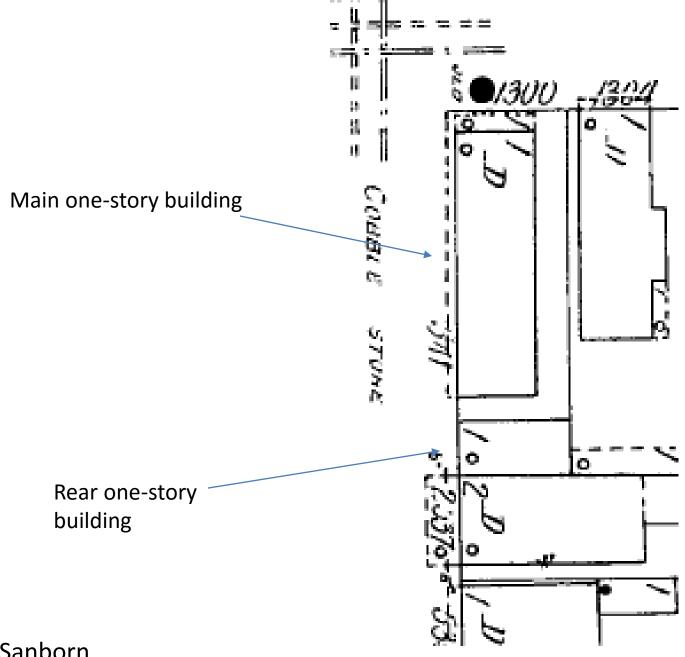


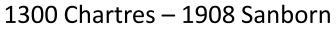




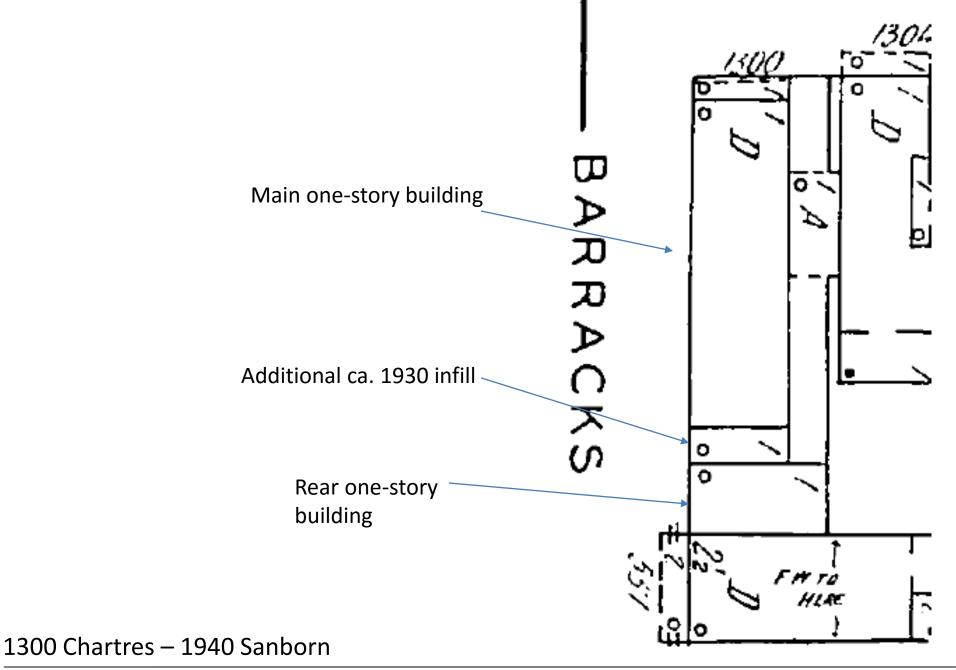












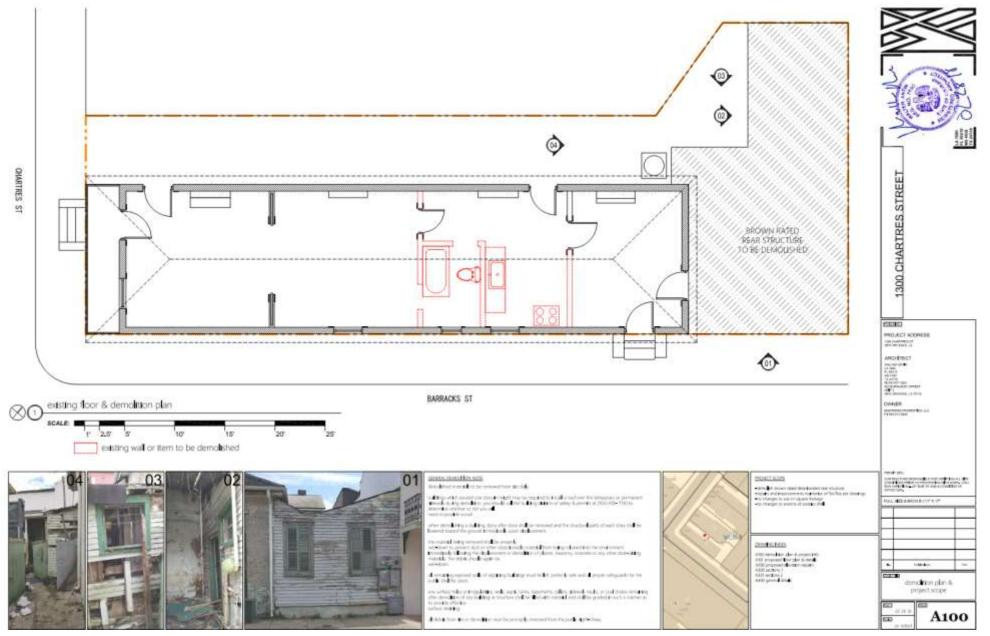


Main one-story building

Additional ca. 1930 infill?

Rear one-story building?

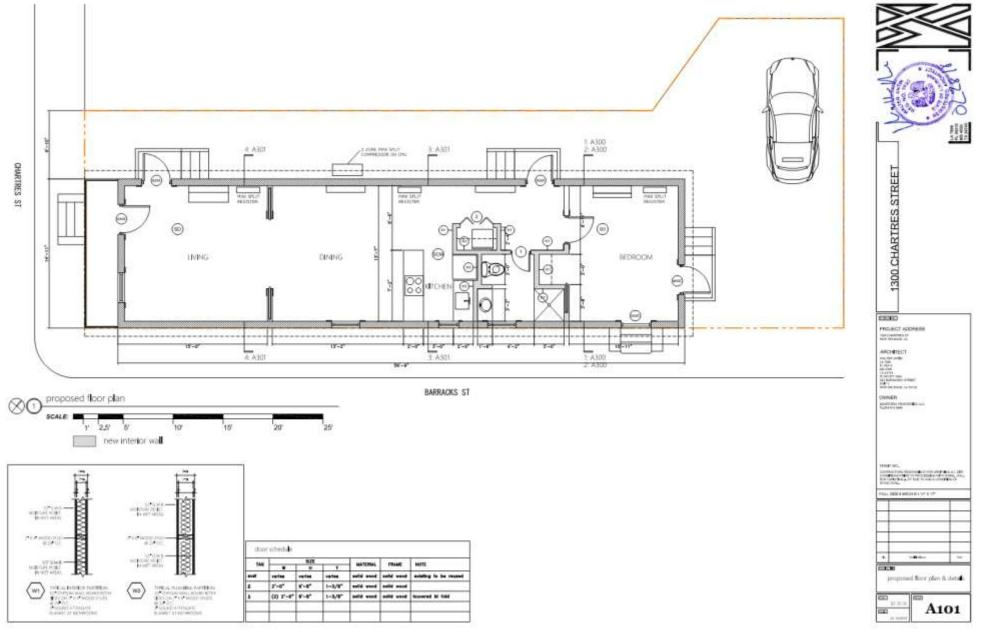






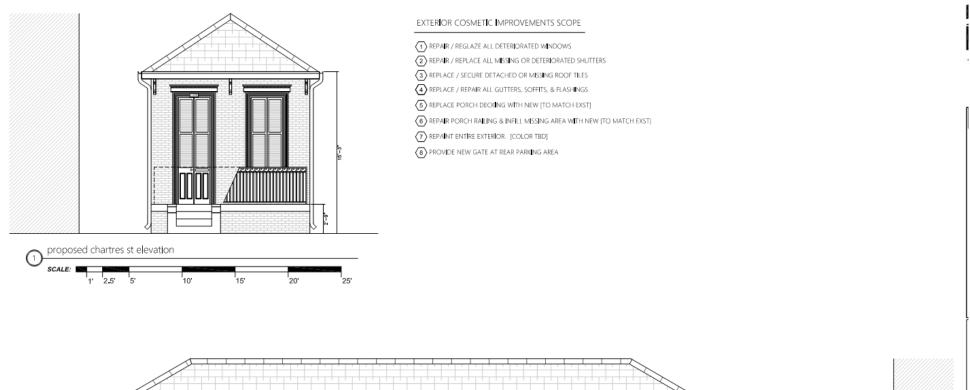


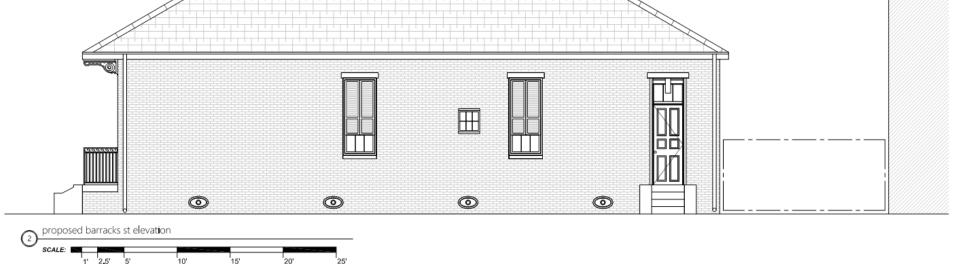
VCC Architectural Committee March 27, 2018



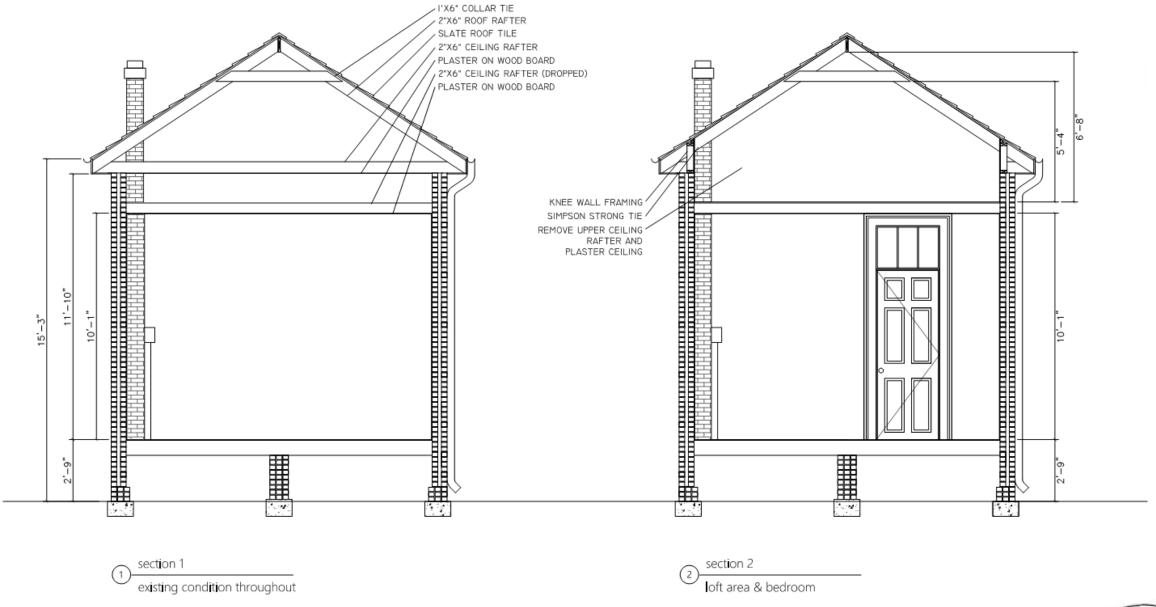


VCC Architectural Committee March 27, 2018

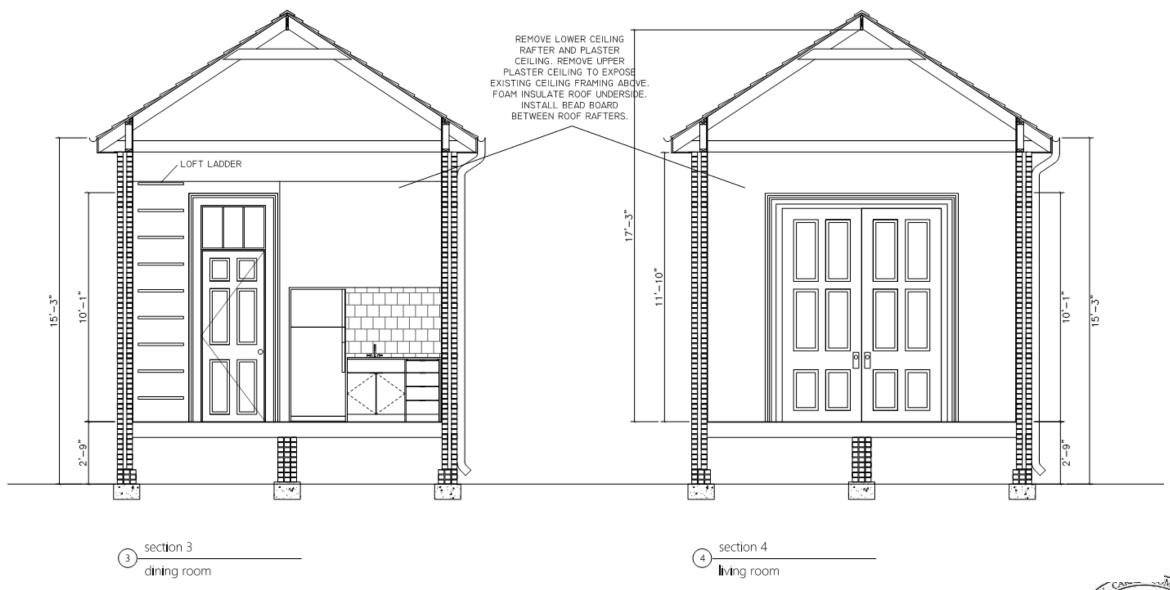






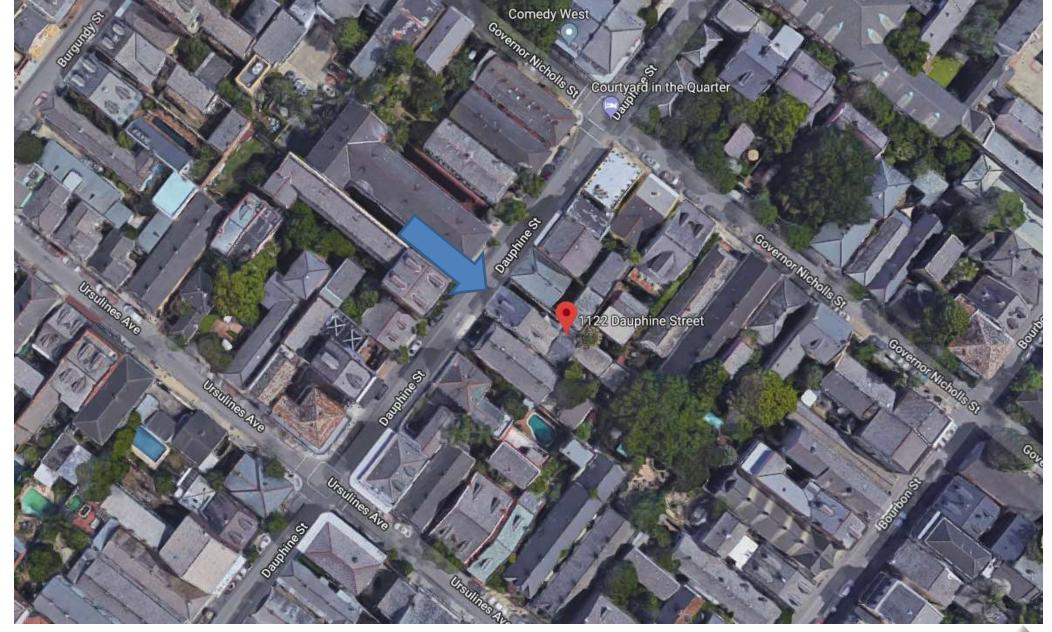












1122 Dauphine










1122 Dauphine









1122 Dauphine





1122 Dauphine



1122 Dauphine



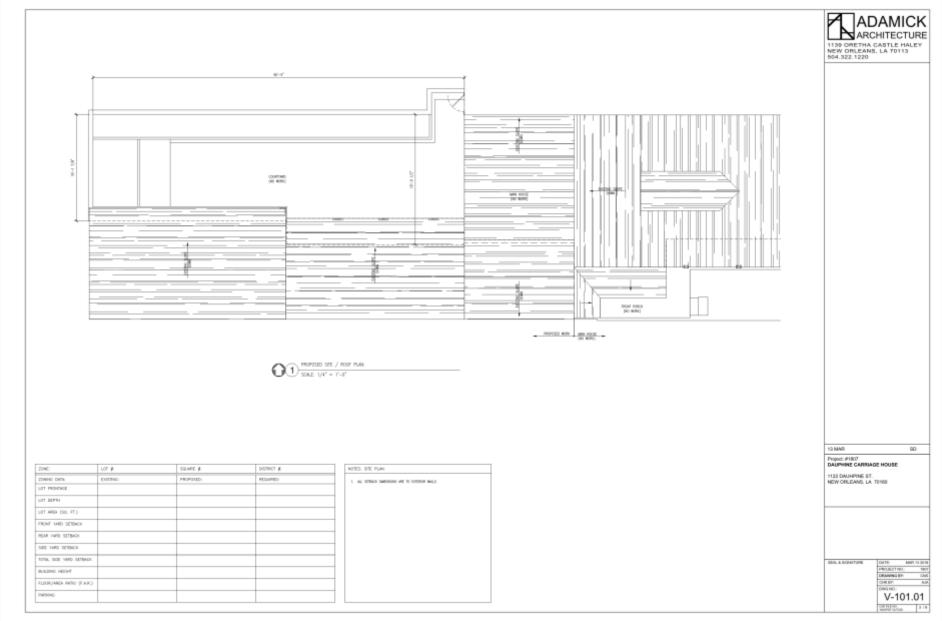


1122 Dauphine

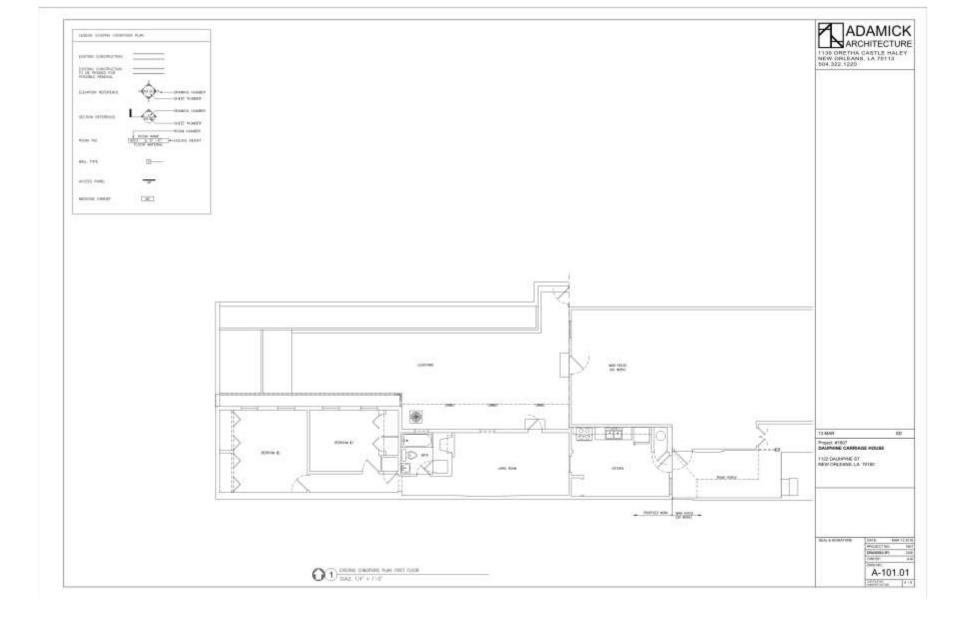




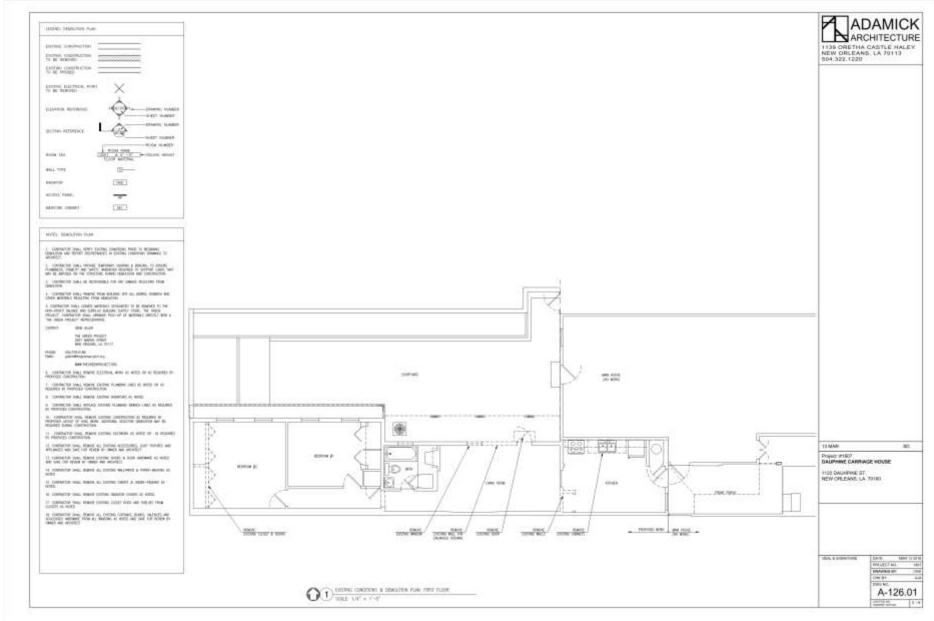




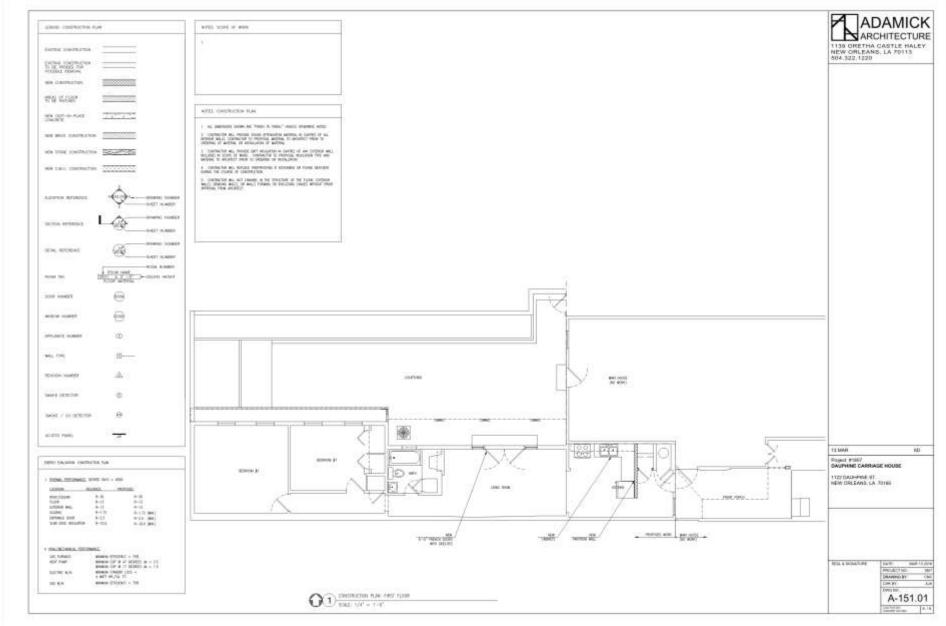




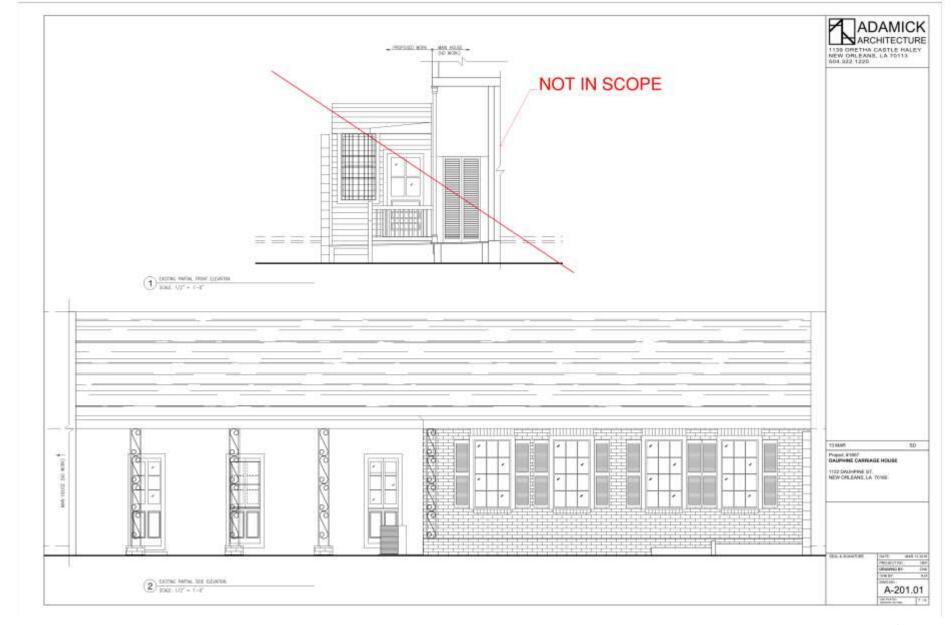




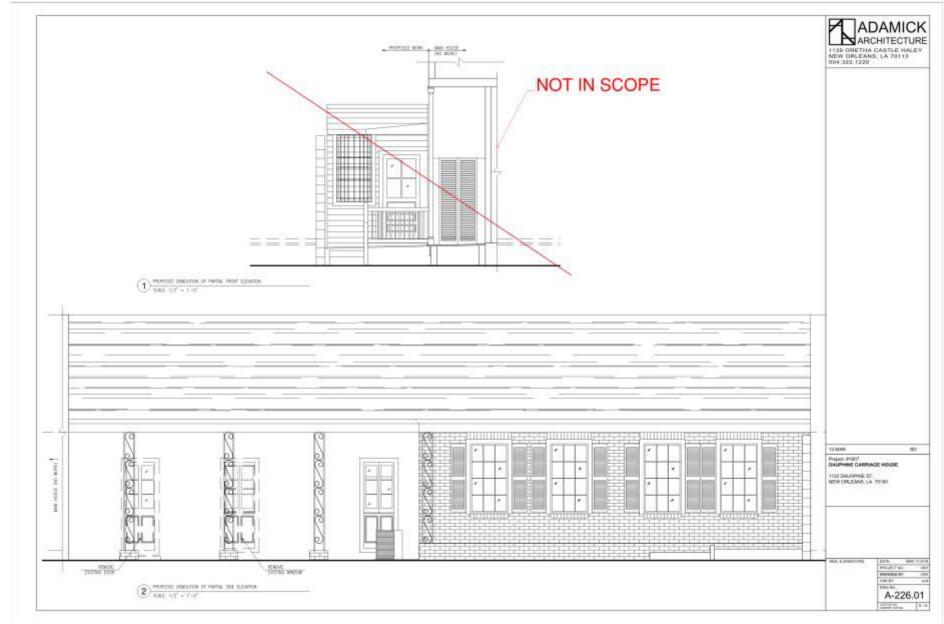




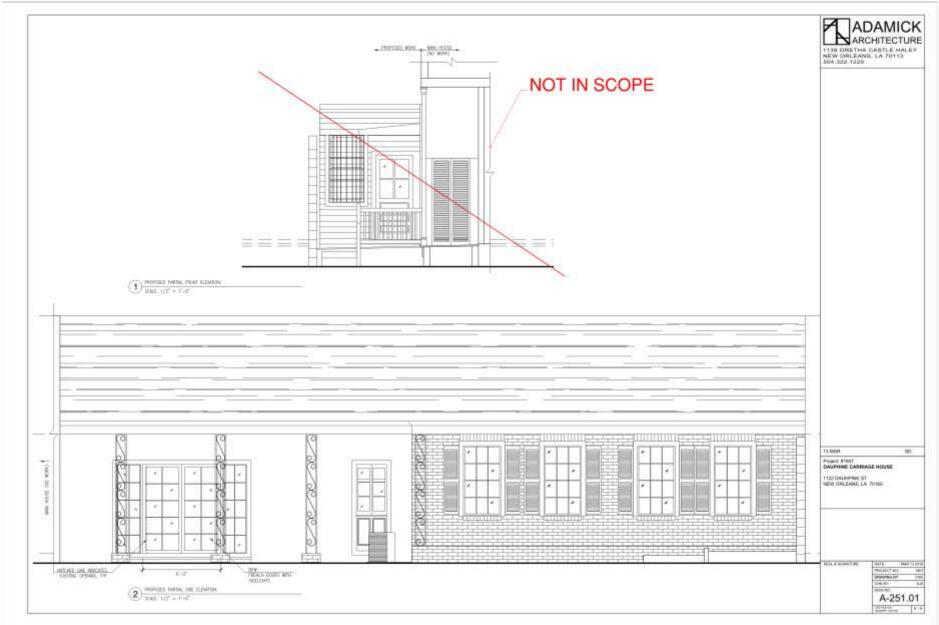






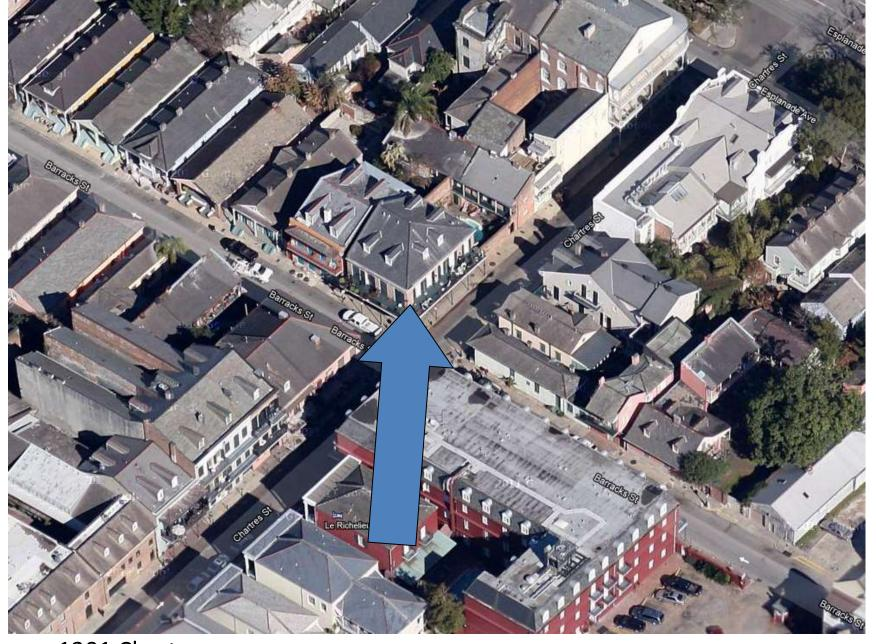






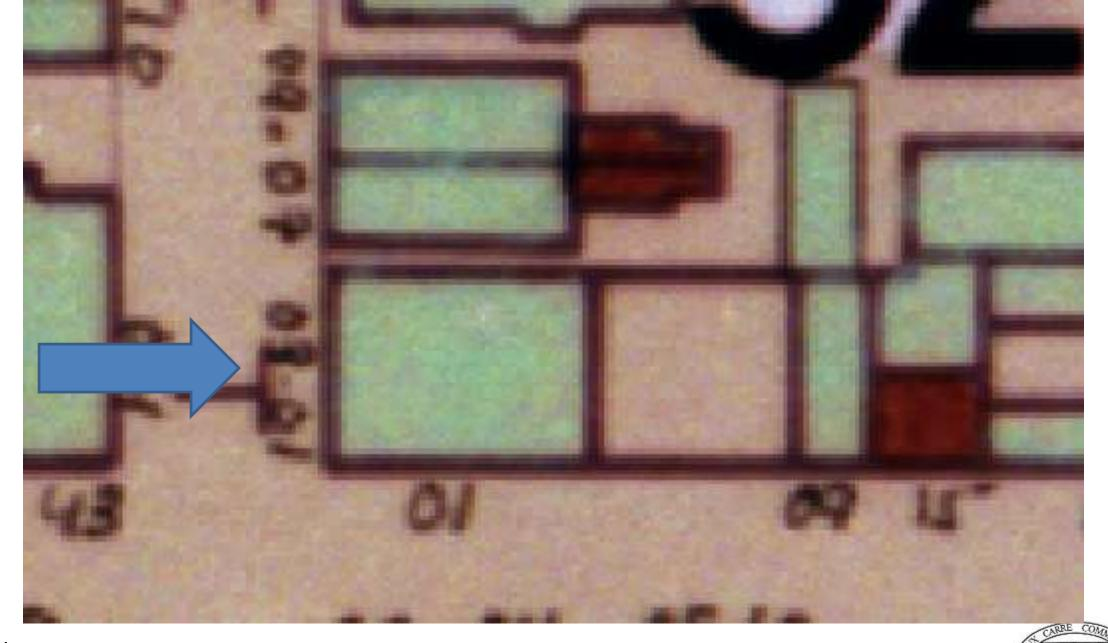






1301 Chartres





1301 Chartres









1301 Chartres



Mechanical unit proposed for back side of this wall




1301 Chartres

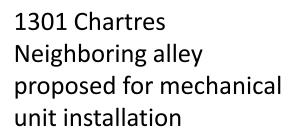




1301 Chartres







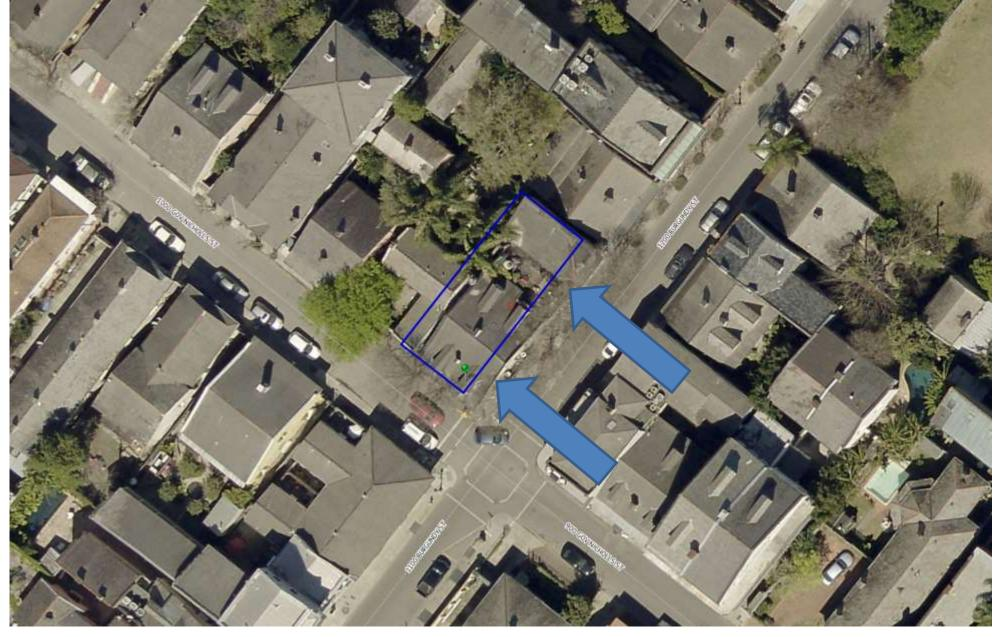




1301 Chartres



## 1001 Governor Nicholls



1001 Gov. Nicholls, 1203 Burgundy





1001 Gov. Nicholls, 1203 Burgundy





1001 Gov. Nicholls, 1203 Burgundy





1001 Gov. Nicholls, 1203 Burgundy

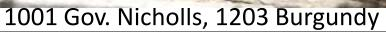




1001 Gov. Nicholls, 1203 Burgundy












1001 Gov. Nicholls, 1203 Burgundy







1001 Gov. Nicho






































1001 Gov. Nicho













1001 Gov. Nicho






















1001 Gov. Nicho






1001 Gov. Nicho

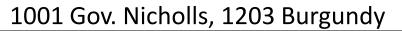







1001 Gov. Nicholls, 1203 Burgundy










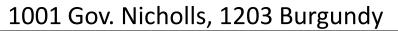






1001 Gov. Nicholls, 1203 Burgundy






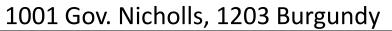




1001 Gov. Nicholls, 1203 Burgundy











1001 Gov. Nicholls, 1203 Burgundy





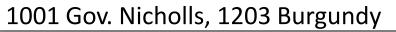

















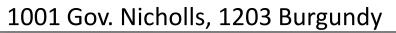




1001 Gov. Nicholls, 1203 Burgundy














1001 Gov. Nicholls, 1203 Burgundy






1001 Gov. Nicholls, 1203 Burgundy






1001 Gov. Nicholls, 1203 Burgundy




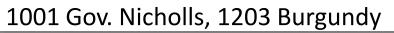



















1001 Gov. Nicholls, 1203 Burgundy






1001 Gov. Nicholls, 1203 Burgundy











1001 Gov. Nicholls, 1203 Burgundy









1001 Gov. Nicholls, 1203 Burgundy

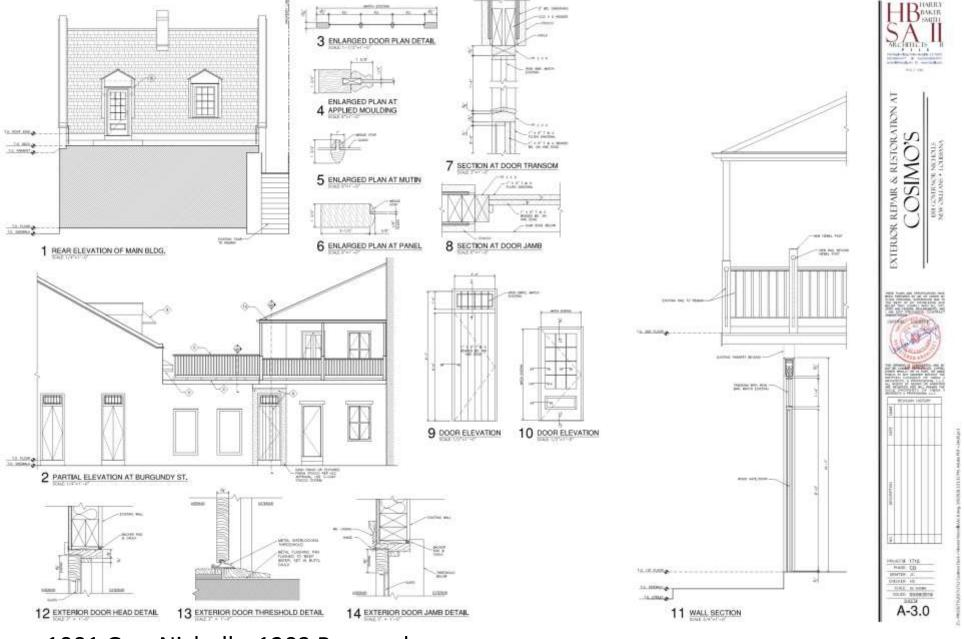




1001 Gov. Nicholls, 1203 Burgundy



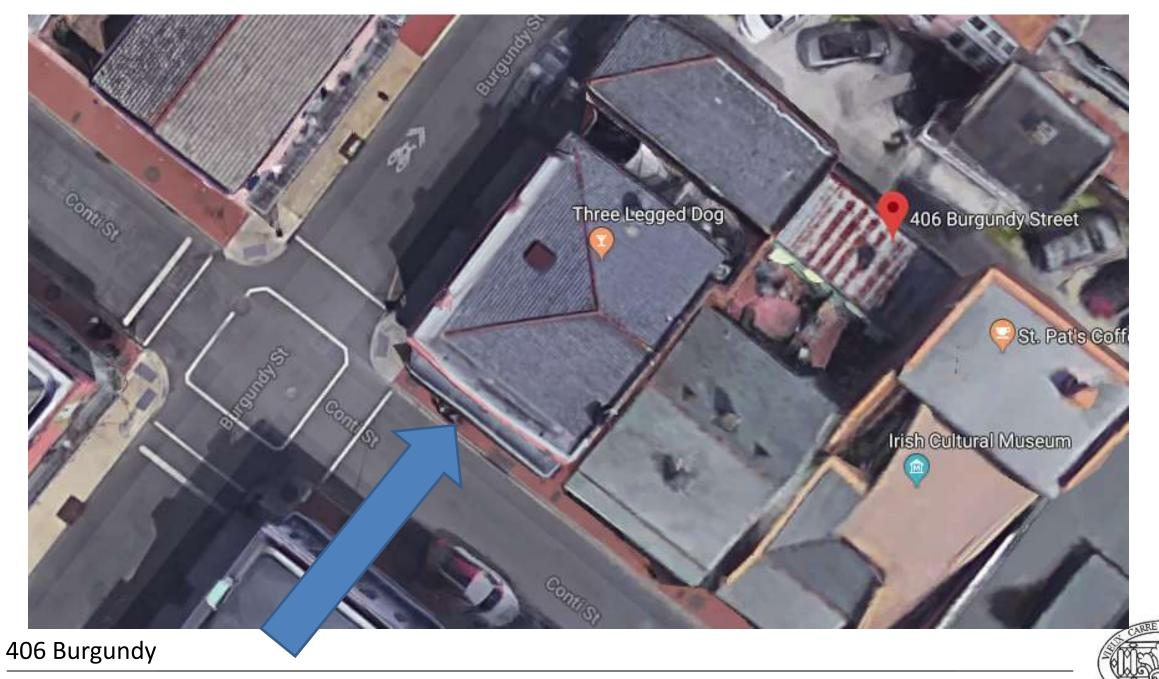
100 A 100 A-2.0

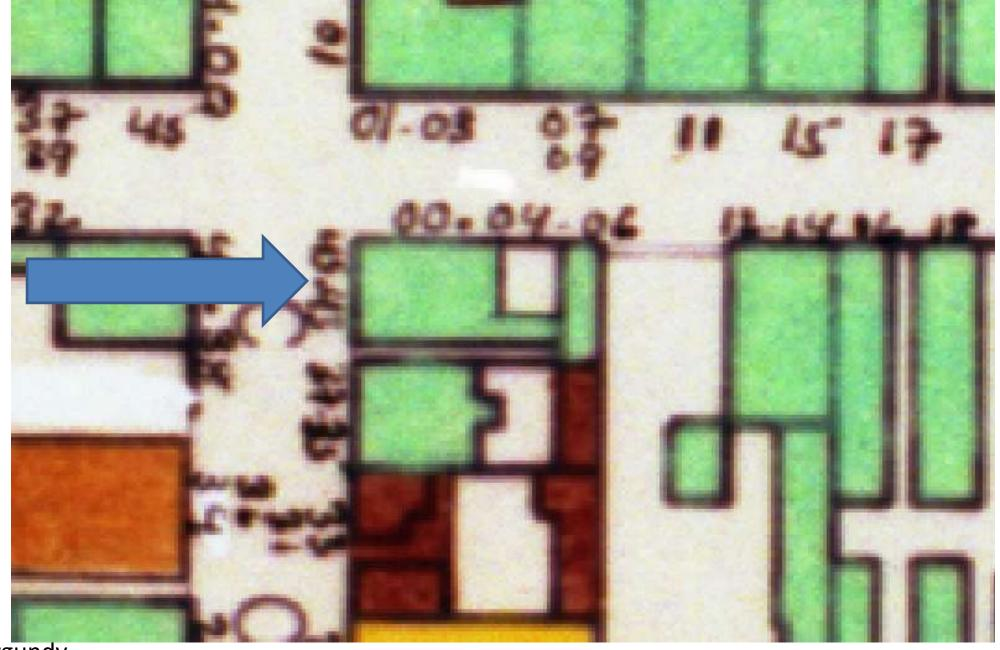


26

1001 Gov. Nicholls, 1203 Burgundy











406 Burgundy - 1962






























- INDUSTRIAL - COMMERCIA - RESIDENTIAL

September 5, 2017

Mr. Tim Blake 8024 Cortez Street Metairie, LA 70003

Beceiato

SEP 06 2017

VIEUX CARRE COMMISSION

License No. 24853

RE: Round Midnight Bar, LLC. d/b/a Three Legged Dog 400 Burgundy Street

New Orleans, LA 70112

Dear Mr. Blake:

In accordance with your request, we are pleased to provide, to the best of our ability, the following chronology of events in relation to your property located at the above captioned address, specifically in relation to the work we provided to you in the late summer through fall of 2013. The list of events is as follows:

- We visited your property in late summer or fall of 2013 to review previous damages to your building
- We verified the existing member sizes
- We analyzed the existing members for their current conditions and capacity to safely carry and resolve actual in place dead and theoretical live loads
- We reviewed other professional reports and our own internal findings
- We provided a report of findings in September of 2013
- We provide a repair sketch in December of 2013

The above statements are true to the best of our knowledge. We understand that the work in place was installed per our drawing and by a licensed and competent contractor. It is also our understanding that the repair nullified the active movement of the structure, and that the building has been in service for nearly 4 years without further incident.

Thank you for the opportunity to provide this information to you. We reserve the right to amend this letter if further information becomes available.

Respectfully,

Carubba Engineering, Inc.

Roy M. Carubba, P.E.

O:\Carabba\2013\159 Three Legged Dog\Documents\2017.09.05 Events Letter doc

3400 Hessmer Avenue - Metairie, LA 70002





