
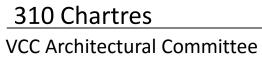
Vieux Carré Commission Architectural Committee Meeting

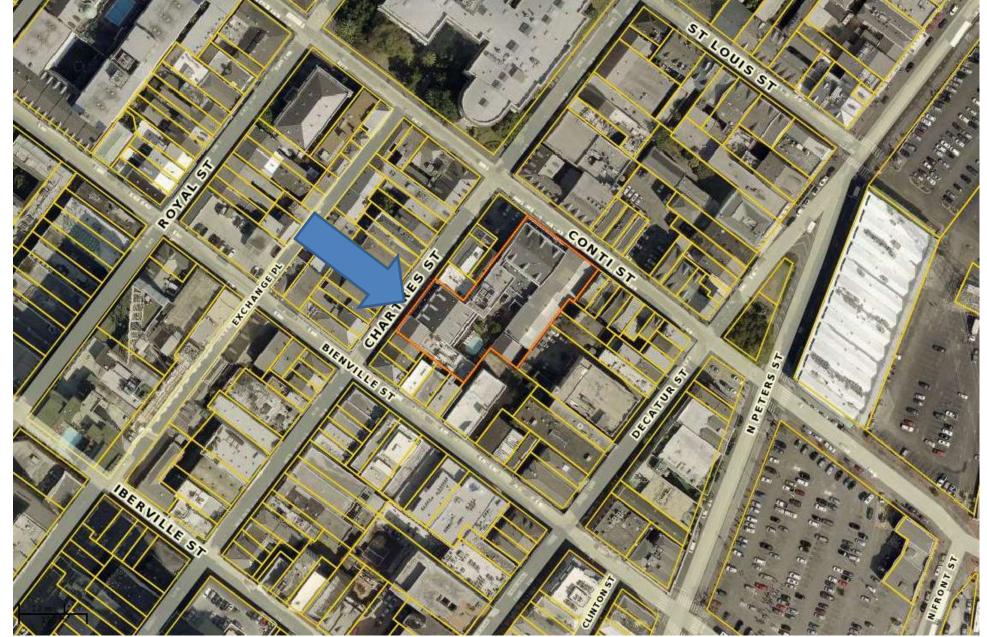
Tuesday, September 11, 2018

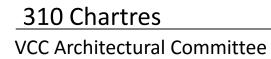
Old Business















VCC Architectural Committee

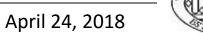


April 24, 2018





<u>310 Chartres</u> VCC Architectural Committee







<u>310 Chartres</u> VCC Architectural Committee









<u>310 Chartres</u> VCC Architectural Committee


























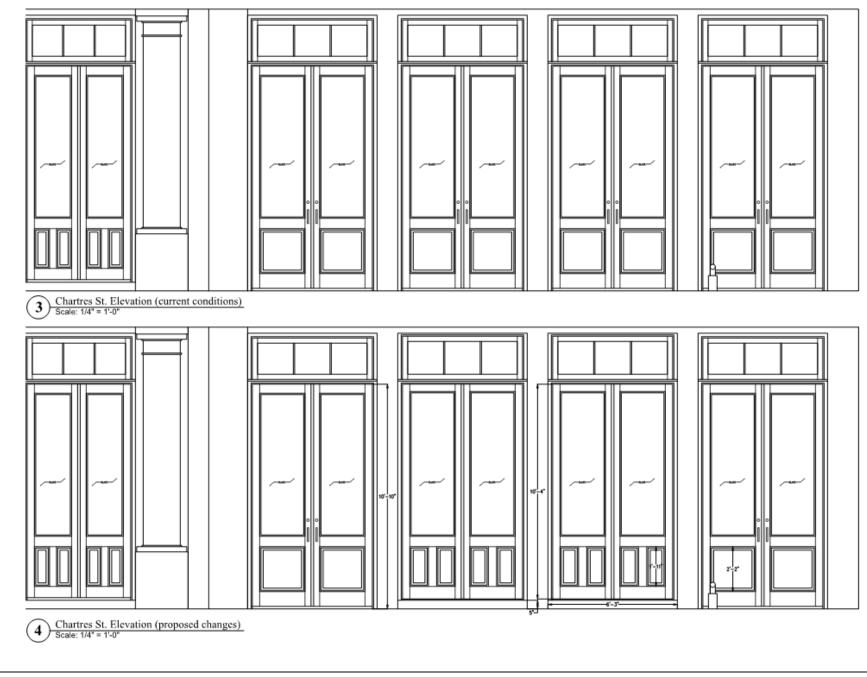






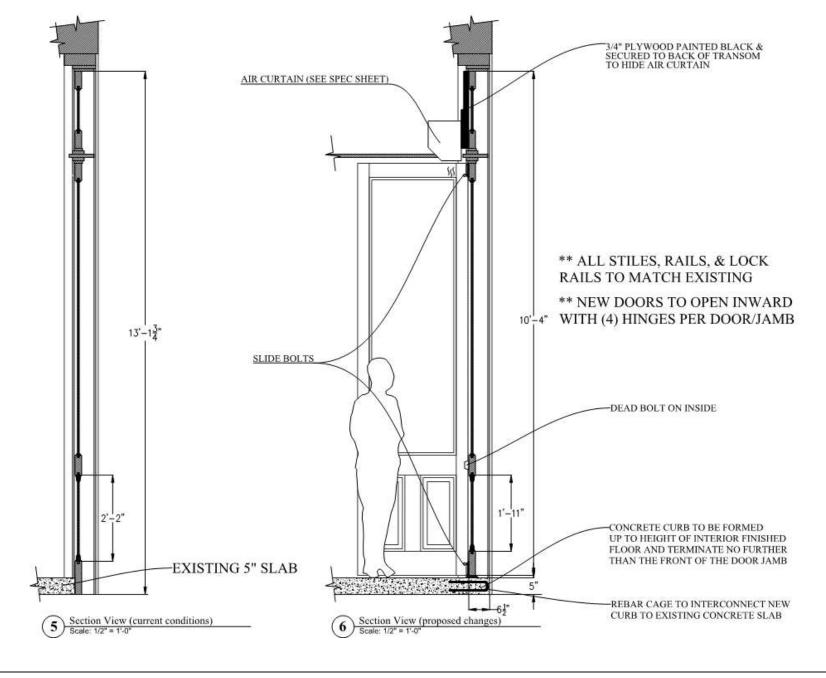






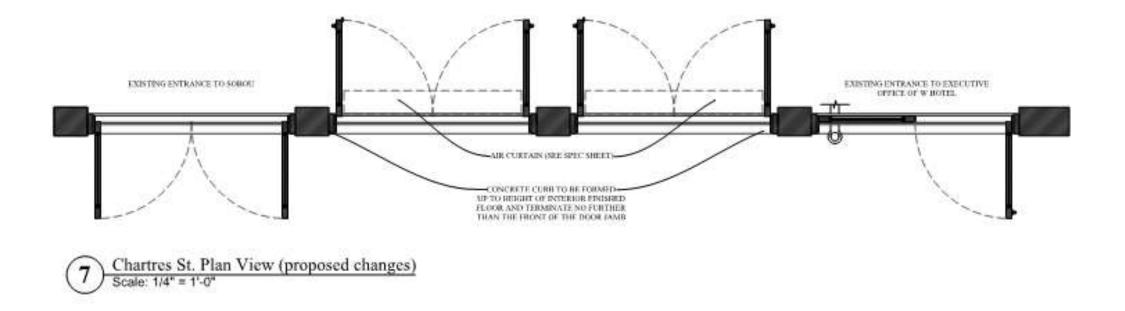
















COMMERCIAL LOW PROFILE 8 Electric Heated Air Curtain Data Sheet

For Mounting Heights To 8' (environmental separation)

STANDARD CONSTRUCTION

- 8 1/2" high x 13 1/2" deep
- 1/5 hp two speed motor(s)
- Factory installed fan speed/heat switch
- · White or black powder coated exterior
- (Optional: Custom Color or Stainless)
- Wall & Top Mounting

- · Open helical element with point suspension
 - Thermal overload protection
 - Galvanized steel frame
- · Alternate kW: see sheet EP-102



MODEL	Nozzle Width (in)	Max Vel. at Nozzle (fpm)	Avg. Outlet Vel. (fpm)	Air Volume (cfm)	Outlet Vel. Uniformity	Power Rating (kW)	Motor(s) @ hp	Max Electric Capacity (kW)	Heater Output (MBH)	Air Temp. Rise (°F)	Net Wt. (Ibs)
CLC08-1030E	27.50	3,071	1,478	670	89%	0.32	1 @ 1/5	7.2	24.6	34°	42
CLC08-1036E	34.62	3,567	1,760	1,005	92%	0.32	1 @ 1/5	10.0	34.1	31°	48
CLC08-1042E	40.62	3,388	1,755	1,176	93%	0.32	1 @ 1/5	10.0	34.1	27°	53
CLC08-1048E	46.62	3,226	1,742	1,340	94%	0.32	1 @ 1/5	14.4	49.1	34°	58
CLC08-1060E	58.13	2,940	1,702	1,632	95%	0.32	1 @ 1/5	14.4	49.1	28°	67
CLC08-1072E	71.37	2,870	1,707	2,010	95%	0.32	1@1/5	20.0	68.3	31°	77
CLC08-2084E	83.50	3,388	1,707	2,351	93%	0.64	2 @ 1/5	20.0	68.3	27°	105
CLC08-2096E	95.50	3,226	1,701	2,679	94%	0.64	2 @ 1/5	28.8	98.3	34°	115
CLC08-2108E	107.00	3,226	1,684	2,971	94%	0.64	2 @ 1/5	28.8	98.3	30°	123
CLC08-2120E	118.50	2,940	1,670	3,263	95%	0.64	2 @ 1/5	28.8	98.3	28°	137

NOTES:

1. Operation at 50 Hz will generate approximately a 17% reduction in performance.


2. Performance data based on unheated units.

3. Consult factory for vertically mounted units.

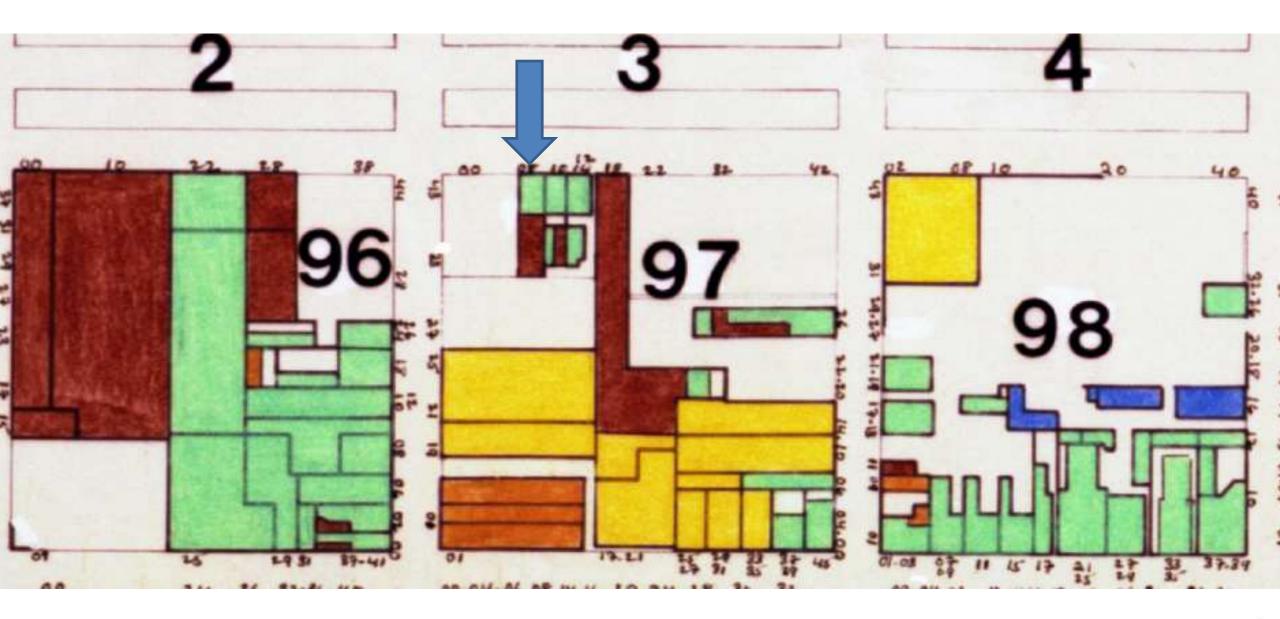
See sheet EP-102 for amp draws/total load requirements and alternate kW.















308-314 N Rampart - 1964











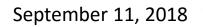






Location of mechanical well


308 N Rampart



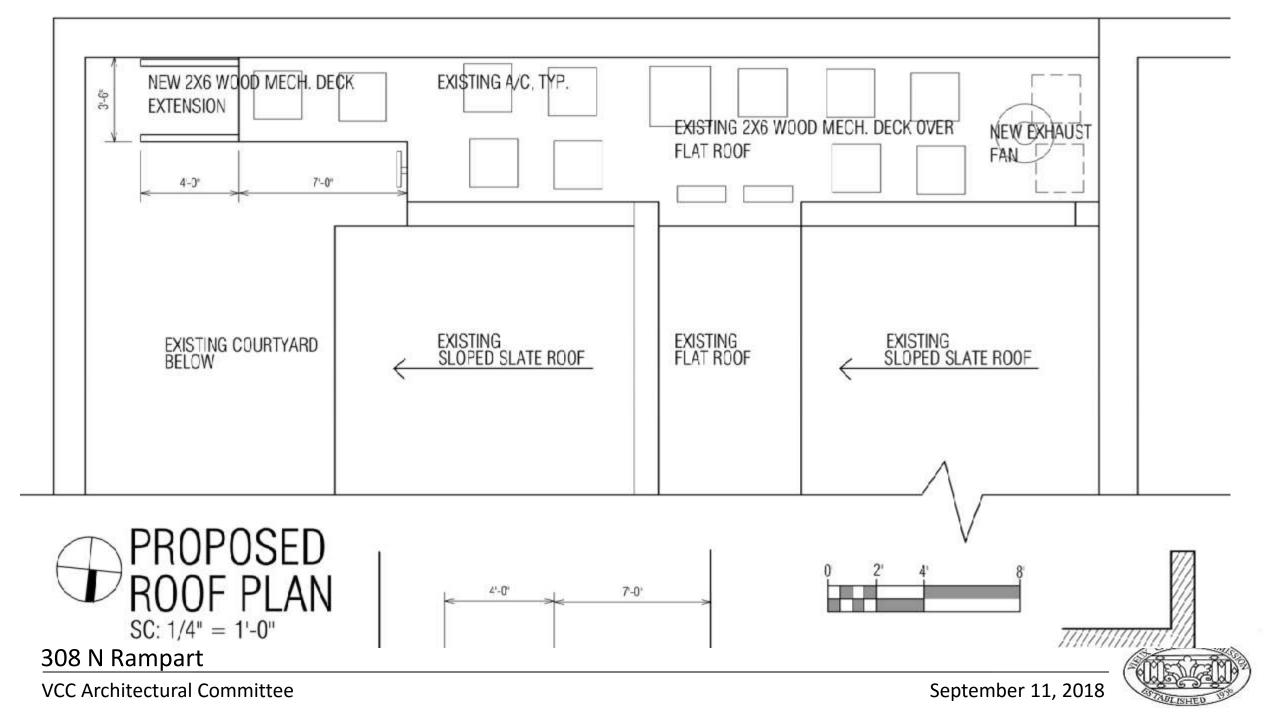


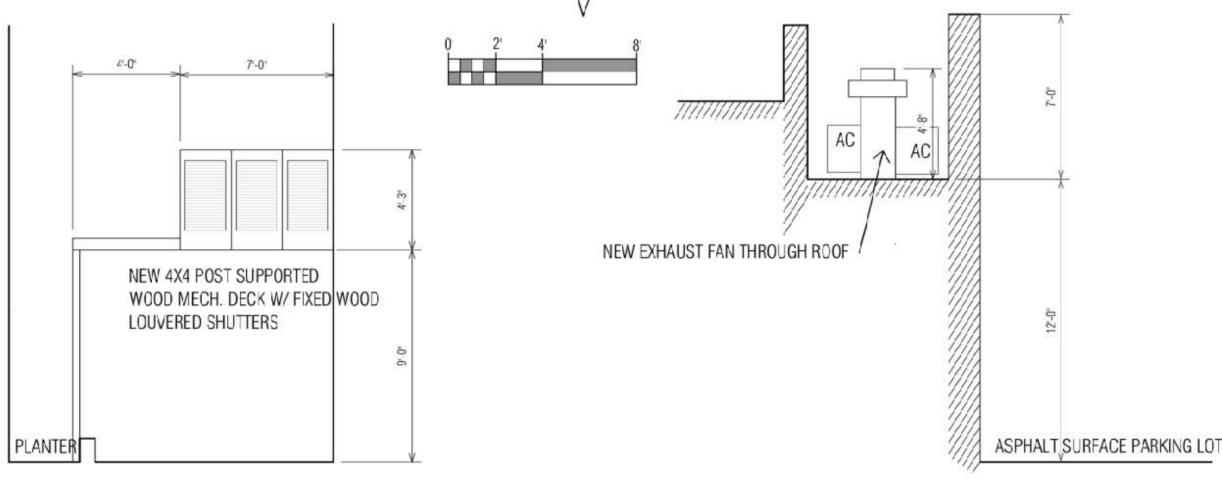













ELEVATION @ NEW MECH. DECK SC: $1/4^{"} = 1'-0"$

DIAGRAMMATIC SECTION @ EXISTING MECH. DECK SC: 1/4" = 1'-0"



308 N Rampart



1014 N Rampart VCC Architectural Committee














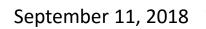




1014 N Rampart VCC Architectural Committee











1014 N Rampart VCC Architectural Committee





1014 N Rampart VCC Architectural Committee



September 11, 2018









a new restaurant 1014 NORTH RAMPART

new orleans louisiana 70116

1014 N Rampart

VCC Architectural Committee

September 11, 2018

SHEET INCE

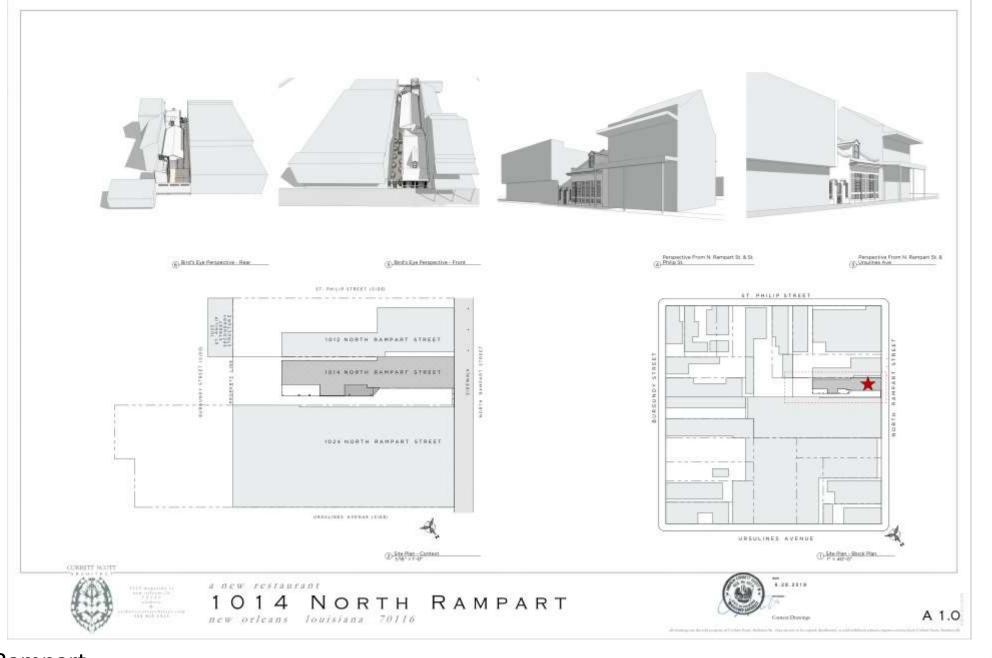
COMBETT SCOTT





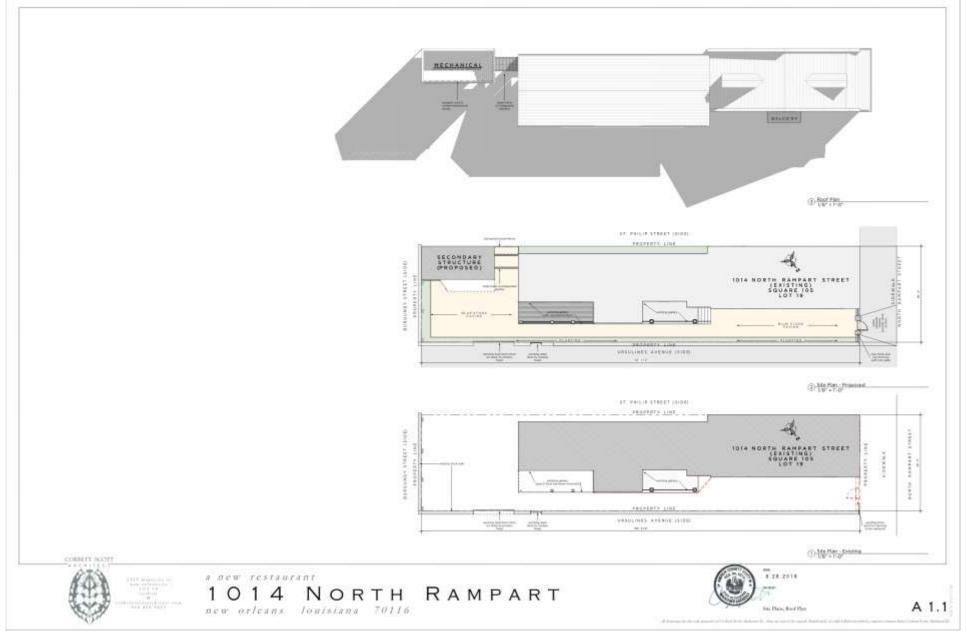


1014 N Rampart



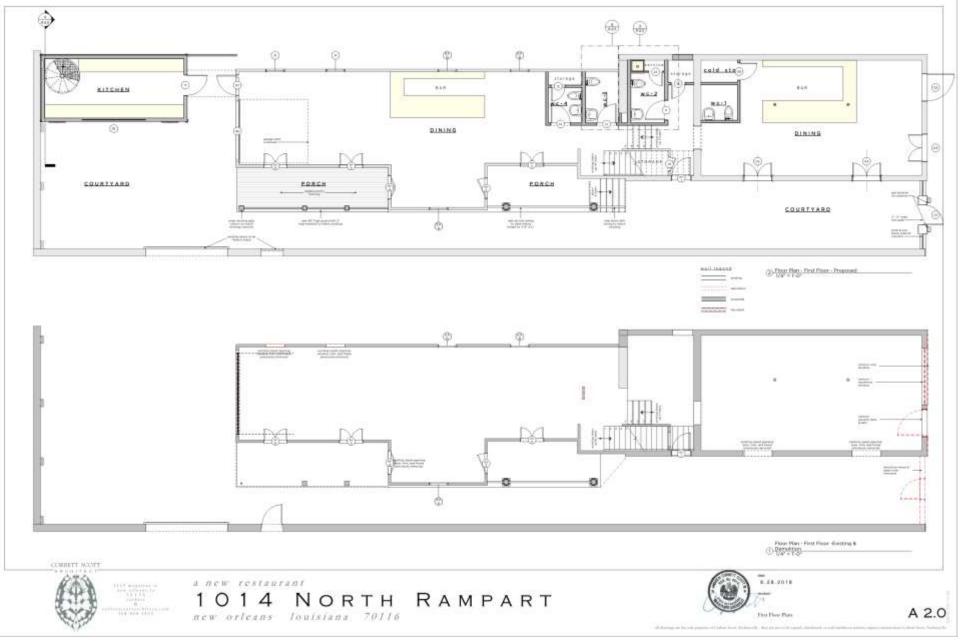


1014 N Rampart VCC Architectural Committee



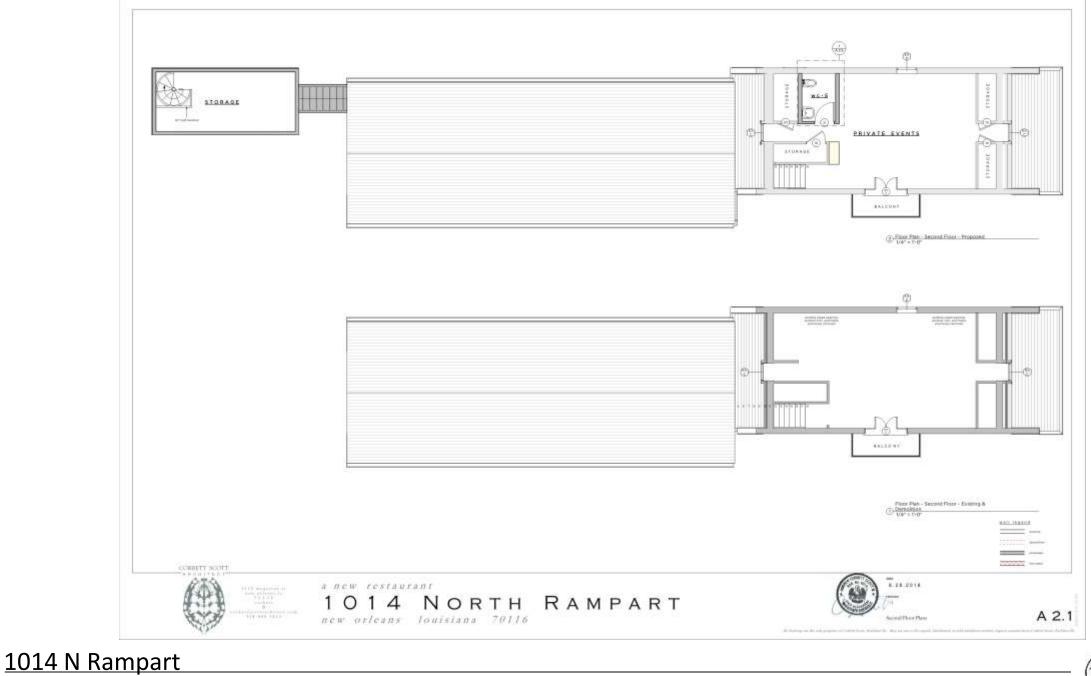


1014 N Rampart

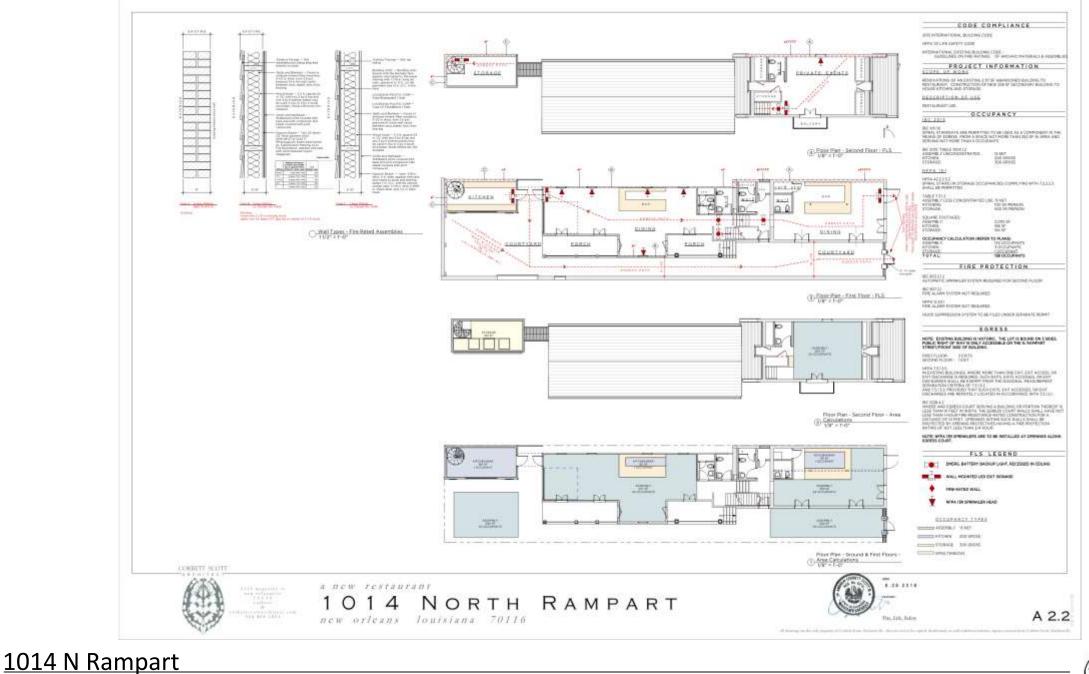


1014 N Rampart











CONTRACTOR OF




September 11, 2018






September 11, 2018





1014 N Rampart VCC Architectural Committee

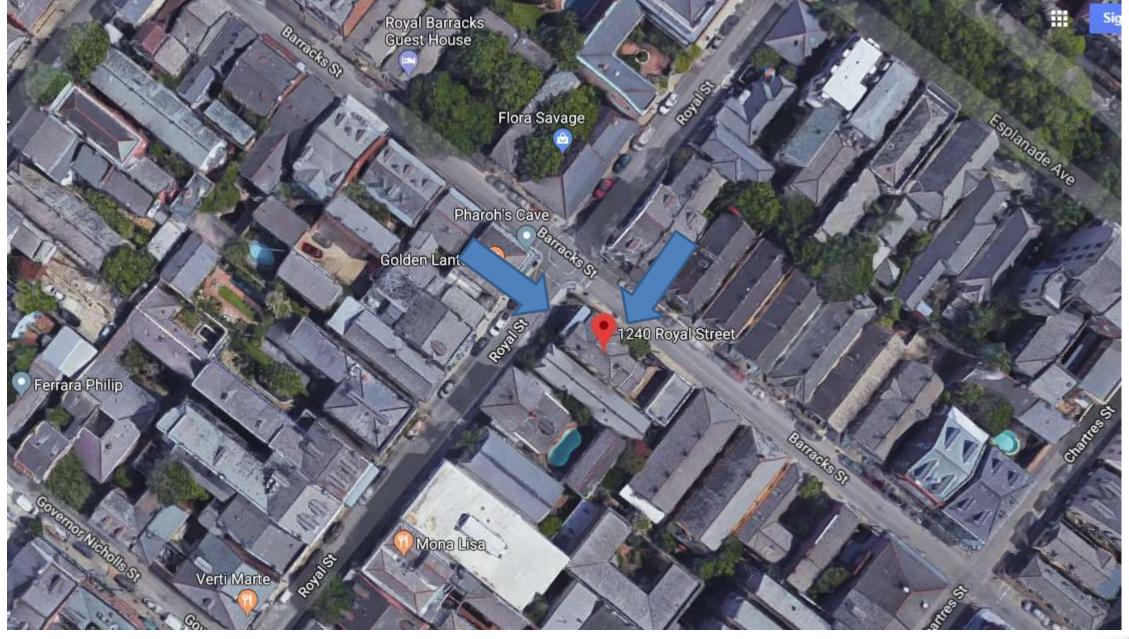




September 11, 2018







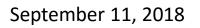










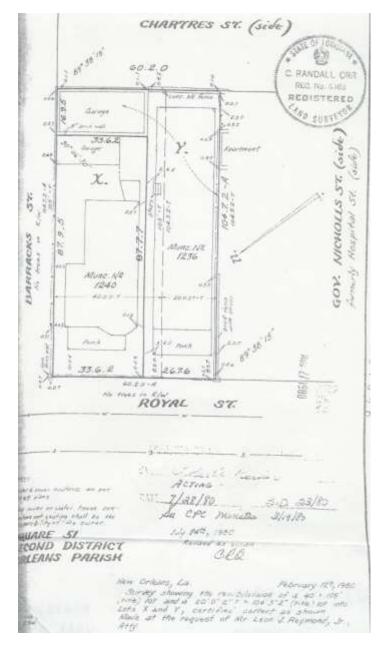






1240 Royal – 1986 – Prior to rear addition











September 11, 2018





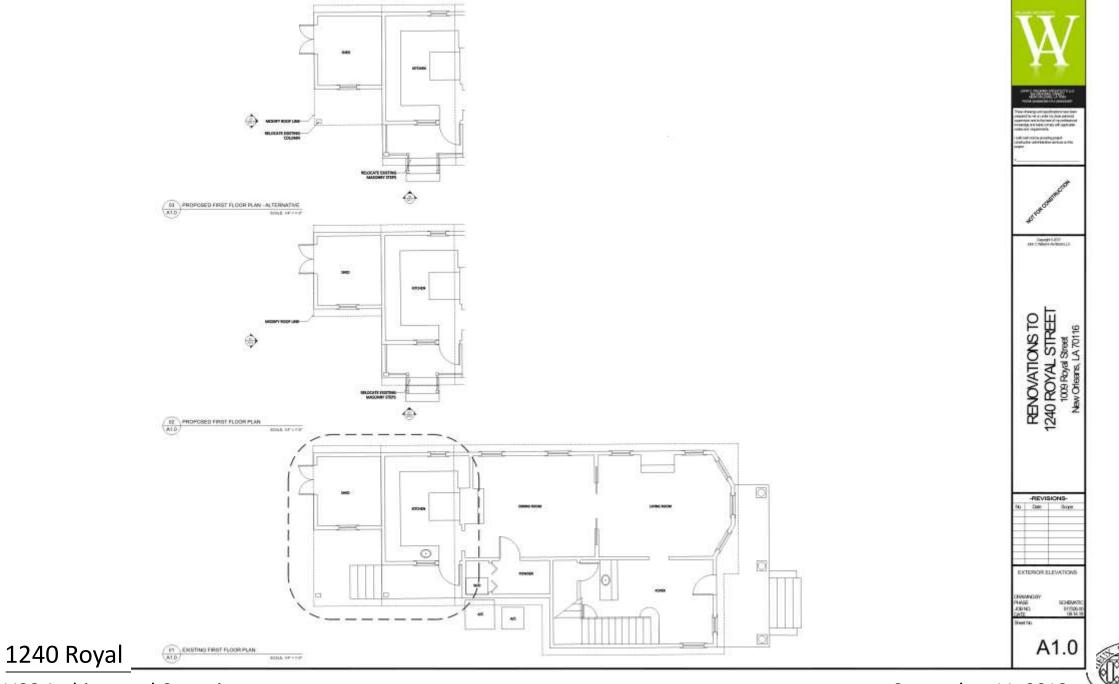

















1240 Royal







617-619 St Ann



CAPPE CONTRACTOR

617 St Ann VCC Architectural Committee







VCC Architectural Committee

September 11, 2018













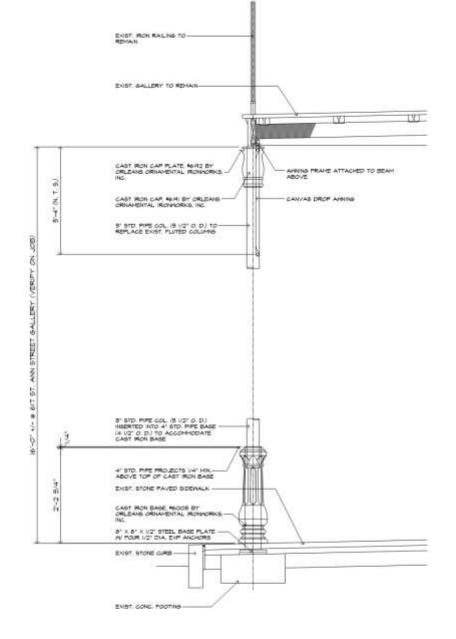




September 11, 2018

VCC Architectural Committee

<u>617 St Ann</u>




617 St Ann VCC Architectural Committee

617 ST. ANN



September 11, 2018

New Business



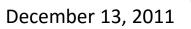




400 Chartres









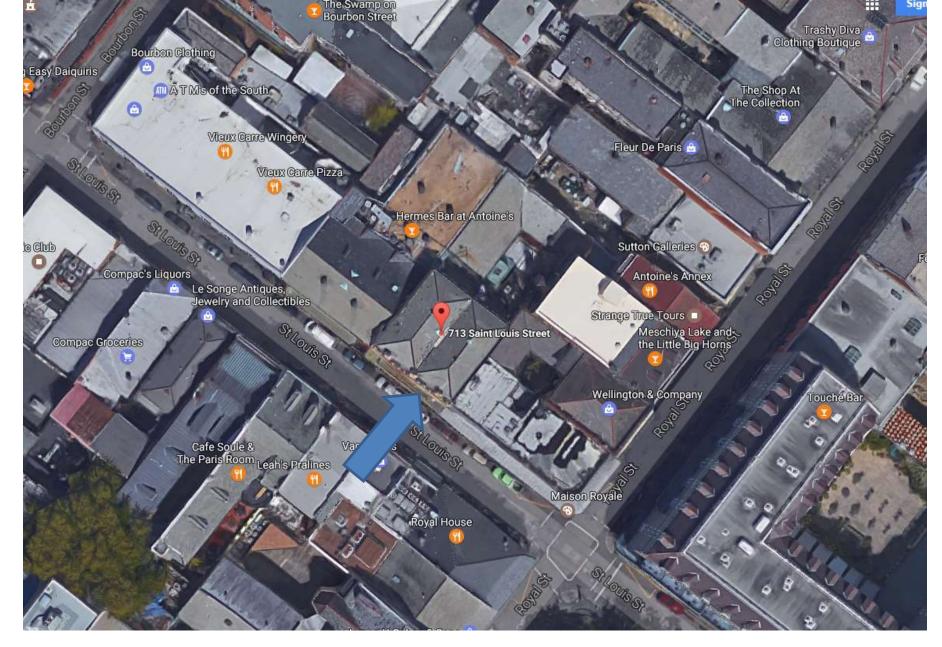
















VCC Architectural Committee





VCC Architectural Committee



VCC Architectural Committee







VCC Architectural Committee





VCC Architectural Committee























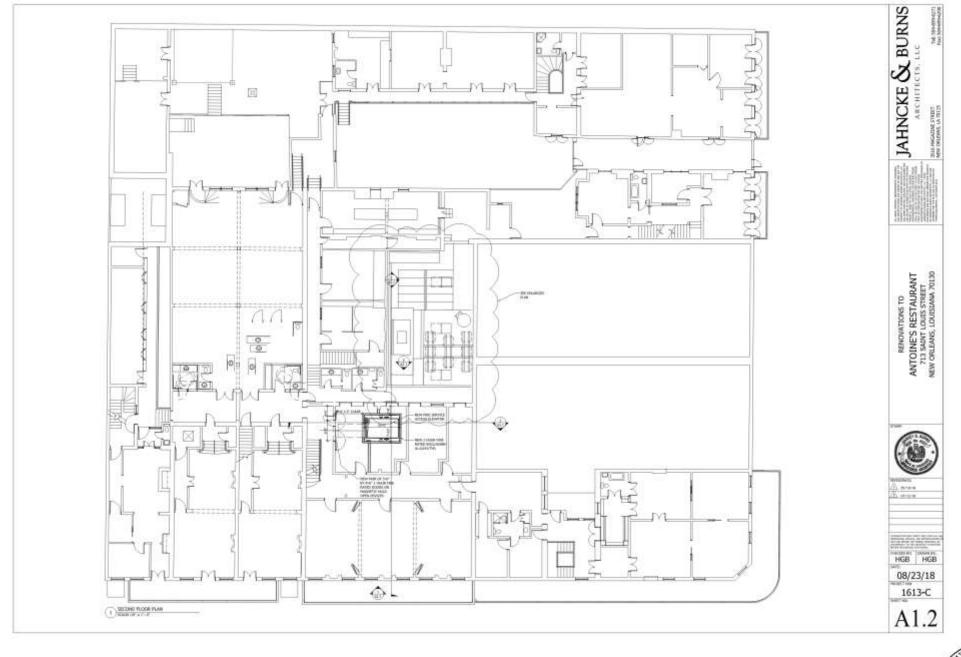








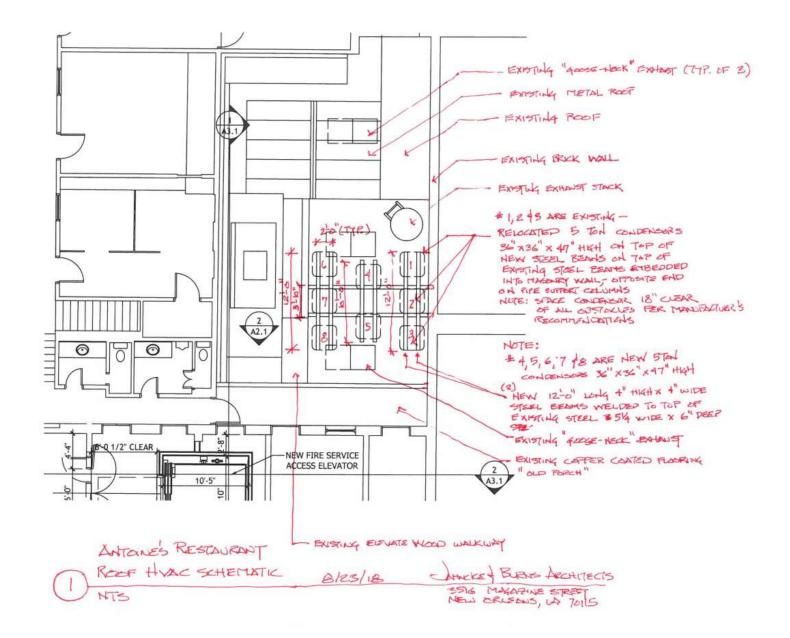




VCC Architectural Committee

713 St Louis







VCC Architectural Committee



AIR CONDITIONERS TS

T-CLASS™ SPLIT SYSTEM UNITS Standard Efficiency - R-410A - 60 HZ

PRODUCT SPECIFICATIONS

Bulletin No. 210461 November 2017 Supersedes August 2017 General

(sweat)

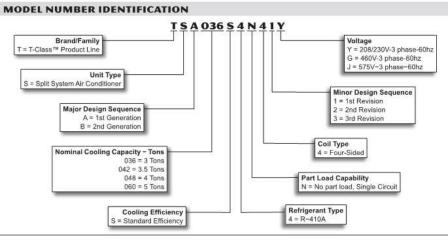
Outdoor

Coil

Data



SEER up to 14.50 3 to 5 Tons Cooling Capacity - 32,800 to 92,000 Btuh



713 St Louis

VCC Architectural Committee

SPECIFICATIONS Model No. TSA036S4 TSA042S4 TSA048S4 Nominal Tonnage 3 3.5 4 Connections 3/8 3/8 3/8 Liquid line o.d. - in. Suction line o.d. - in. 7/8 7/8 7/8 ¹Refrigerant (R-410A) furnished 5 lbs. 9 oz 6 lbs. 6 oz. 7 lbs. 8 oz. Net face area Outer coil 13.22 16.33 21.00 sq. ft. Inner coil - - -- - -- - -5/16 5/16 5/16 Tube diameter - in.

Number of rows Fins per inch 1

26

1

26

1

26

	FINS	per inch		26		26		4	26			22	
Outdoor	Diam	eter - in.	18		22		22			22			
Fan Numb		of blades			4		4			4			
		Motor hp	460/575V - 1/6		1/4		1/4			1/4			
	Cfm	2400			3500		3670			3600			
		Rpm	1090		825		825			830			
		Watts	185		310		295			285			
Shipping Data - Ibs. 1 package			135		178		194			218			
ELECTRICA													
	Line voltage data - 60												
² Maximum overcurrent protection (amps)			20	15	15	30	15	30	15	15	35	15	15
	³ Minimum circuit		14.2	7.8	5.3	18.6	8.4	18.8	8.8	7.0	21.3	10.7	8.3
Compressor		ad amps	10.4	5.8	3.8	13.5	6	13.7	6.2	4.8	15.6	7.8	5.8
	Locked ro		73	38	36.5	88	44	83.1	41	30.4	110	52	35.5
		er factor	.85	.84	.83	.88	.83	.90	.92	.88	.90	.91	.90
Condenser		ad amps	1.1	.55	.55	1.7	1.0	1.7	1.0	1.0	1.7	1.0	1.0
Fan Motor	Locked ro		1.9	1.1	1.1	3.1	2.3	3.1	2.3	2.3	3.1	2.3	2.3
	ACCESSORIES	- ORD	ER SEI	PAR/	ATEI	L Y							
Compressor Low Cut-Off Switch	Ambient	45F08		•		•			•			•	
Compressor Sou	nd Cover	69J03			•		•		•				
Compressor Time		47J27			•		•		•				
Freezestat	3/8 in. tubing	93G35			•		•		•				
	5/8 in. tubing	50A93		•		•			•			•	
Hail Guards	24 x 24 x 28 in.	14X09		•									
	28 x 28 x 28 in.	14X16				· ·							
	28 x 28 x 36 in.	14X14							•				
28 x 28 x 32 in.		14X19									:		
Indoor Blower Off Delay Relay 58M81						•		•		-			
Loss of Charge Switch 84M23						•		•		· ·			
⁴ Low Ambient Kit 34M72 (Fan Cycling) (30°F)			•		•		•		·				
⁴ Low Ambient	Speed Control	X5867		•		•			•			•	
Control (0°F) 208/230V only	Weatherproof Kit	56N41	•		•		•		•				
Refrigerant Line	L15-65-30, L15-65-40,		•		•		•						
Sets		15-65-50											
Field Fabricate						L					•		
Unit Stand-Off Kit	t	94J45		•		•			•			•	

NOTE - Extremes of operating range are plus 10% and minus 5% of line voltage.

1 Refrigerant charge sufficient for 15 ft. length of refrigerant lines. ² HACR type circuit breaker or fuse.

³ Refer to National or Canadian Electrical Code manual to determine wire, fuse and disconnect size requirements. 4 Freezestat is recommended with Low Ambient Control.



TSA060S4

5

3/8

1-1/8

10 lbs. 0 oz.

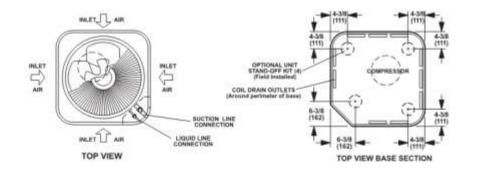
18.67

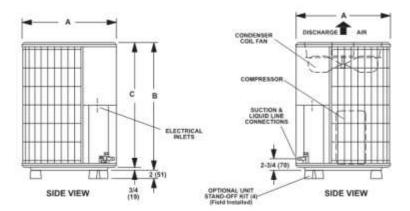
17.96

5/16

2

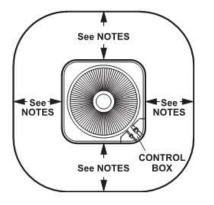
22





Model No.	A	i	8	E	C		
Model No.	inches	mm	inches	mm	inches	mm	
TSA03684	24-1/4	616	29-1/4	743	28-1/2	724	
TSA04254	28-1/4	718	29-1/4	743	28-1/2	724	
TSA04854	28-1/4	718	37-1/4	946	36-1/2	927	
TSA060S4	28-1/4	718	33-1/4	845	32-1/2	826	

INSTALLATION CLEARANCES - INCHES (MM)



NOTES:

Service clearance of 30 in. (762 mm) must be maintained on one of the sides adjacent to the control box. Clearance to one of the other three sides must be 36 in. (914 mm)

Clearance to one of the remaining two sides may be 12 in. (305 mm) and the final side may be 6 in. (152 mm). A clearance of 24 in. must be maintained between two units. 48 in. (1219 mm) clearance required on top of unit.

SOUND DATA

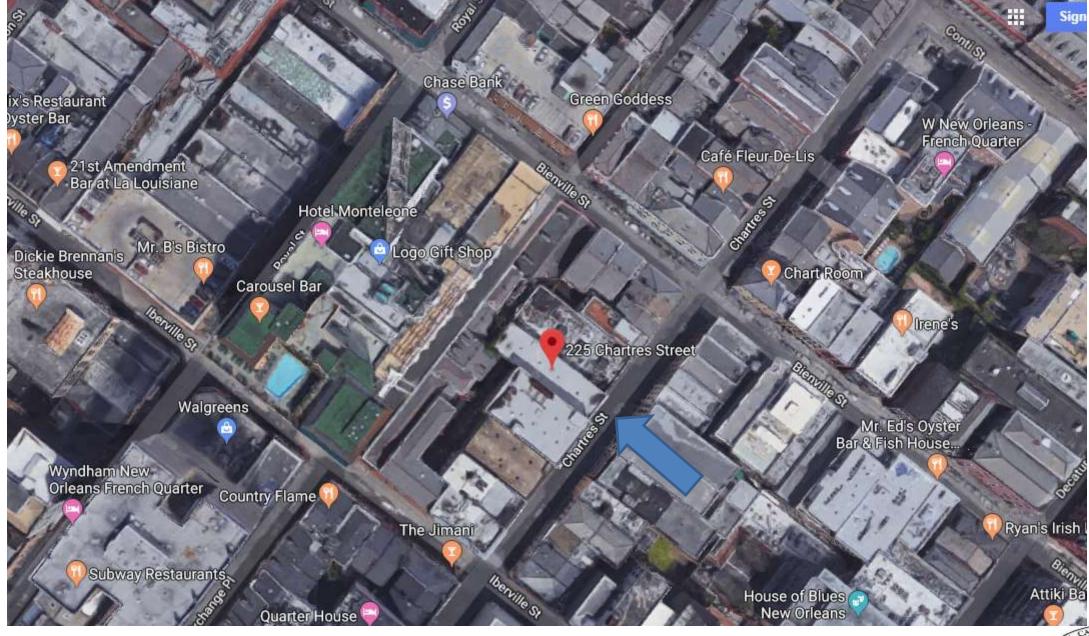
¹ Unit Model No.	Octave Ba	¹ Sound Rating						
	125	250	500	1000	2000	4000	8000	Number (dB)
TSA036S4	70.5	67.5	69.5	72.5	69.5	63	59	76
TSA042S4	74	76.5	76.5	75.5	72	68	63.5	80
TSA048S4	73.5	76	76	76.5	72.5	69.5	64.5	80
TSA060S4	73.5	74.5	77	75	72	69	64.5	80

NOTE - the octave sound power data does not include tonal correction.

1 Tested according to AHRI Standard 270-2008 test conditions.



713 St Louis



225 Chartres VCC Architectural Committee





VCC Architectural Committee





VCC Architectural Committee





VCC Architectural Committee





225 Chartres

VCC Architectural Committee








225 Chartres

VCC Architectural Committee























instruction? Nuclearerily billions, American Institute of Need Electrochem (AME) scalading Printers for Directoral Dest Buildings, Specification for Directoral Joints Liking ACTM 8329 All websing shall be performed to certified weblanc and shall conferm to "teructural Webling ANTH ARES IN ACCO. Grade 58

Another boths shall be begated with a risk and wather of the lower and

Neel Americant shows an plan shall be equally special unless related attention All convertions shall be "framed beam Convertions" designed it accordance with the HIE Marcul and the ends reactions from the "profilers card Tables", but not less than 5 App. Principal stands angle comparisons or any protections had death of ecoporticle bear unless atheneise agaround. Whiteam days (2) boths per parentities. Unless athenalize rates companies beams to be designed to 80 percent of the "total" uniform issuinageone. Single angle concretions are not acceptable. All bears to polymo committees that he designed by the minimum phase reaches reduced above in contribution with a 12 kin seal force latting in

The Exterhalism shall be responsible for the design and admusca of all connections that are not Response on May detailed on the Contract Documents. Shap Treavity, departing the configuration and Networks details, along with catsynation social by a Registering

All balled connections dual be with ASTM ASTM High changes balls, 514" execute planeaux.

Table has lacked served served and year study in accordance with ASK. Athene poundle, all both holes in diructual steat shall be priced as punched in the drag. Any

Af convestions shall be assessed that about the ansi of the member convexed. Provide only one grant of both for each both clamation to be used in the estimations. Do not not grant of

Delays hand difference, all cap and have place, that he satisfied to the columns removance at encord with a UVF film well. Molding electrolex shall be \$7000 for realized are welling and \$700,0000 for ophymergial are

weaking. All weakers shall be contribuility the 2005. Minimum weak can shall be 2018' yoken

multi-pass write shall be tested by the magnetic particle method, completing with ADTW D30, partnersed on the main pass and on the finished weld.

The partners of solution in larger and call, the manual conceptions shall have obtained

12. Interactual advantation many wall shall invalues the full strength of the interact of the manthers it juints. All built, grocow, or bavel webit shall be complete, full period an

Eventuri altari provide a Cartified Weilling Properturi and Caulty Corkel Expert (AMS Cartified) Submit price directing for Nanostan and provider of electrical static Crearly indicates coordinated dimensions of machinesias unit and next senemption stype. Using and Direction shakings have all shap Total and fall welds. Initial drap insuing scientifial shall include propend committee palatic and up chards the back. Privile spiral and served tall determ for all

18 Splass is enuminal steel net shown on the Unstand drawings will not be accepted withing? The General Contractor and Steel Streeter shall rately the Southout Engineer of any falenation

r station arries or desiations and receive written approval before any faild remain

vectors and approval. Attorney, the angines shall be the talk tudge of appepticities and that (annakar's tel vial annugate fre use of these details shown on the dispergy. The eterator is regariable for the design of such alternate details which he proposes Main support rearriburs for the metal deck are shown. During preparation, submission, and invites if that disarty; are additional argin in misurfarming attactment dataformed

22. All stand shall be partial with stop should be prime unless colors of because theel angles and plates along with bolts and weekers, in direct sortant with extense from

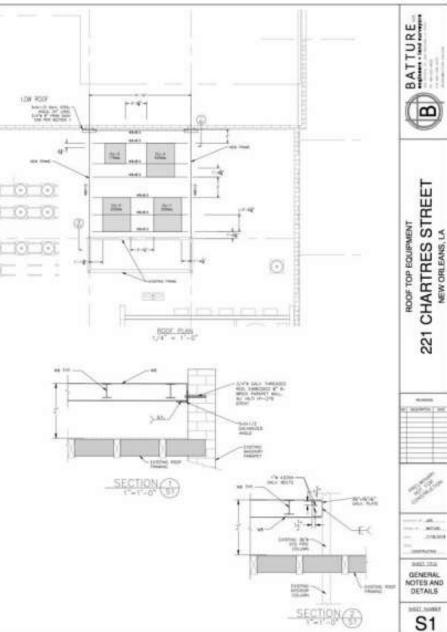
least state and ashable, adjacent to manines that have educately measure inc.

residence to and and and search forces. However all temporary supports required for stability and For resonance to wind and second figures and these elements are complete and are regardle of providing this pupped?

-14 At pleasance metals shall be treated or properly separated to prevent general writter compress address of

All fandrels shell be dropped per IRC chapter OC including a 200 B concentrated sort field and, in public spaces, a bit shared per linear foot live load, her Chapter 16 for all decapsummeries for fundation. Manyord calculations, by all highware interest in the Mate where the propert is located shall be priviled to the fabricator. All soluble (parties) shall be design per IRC Chapter 18 including a \$500 to concentrated point

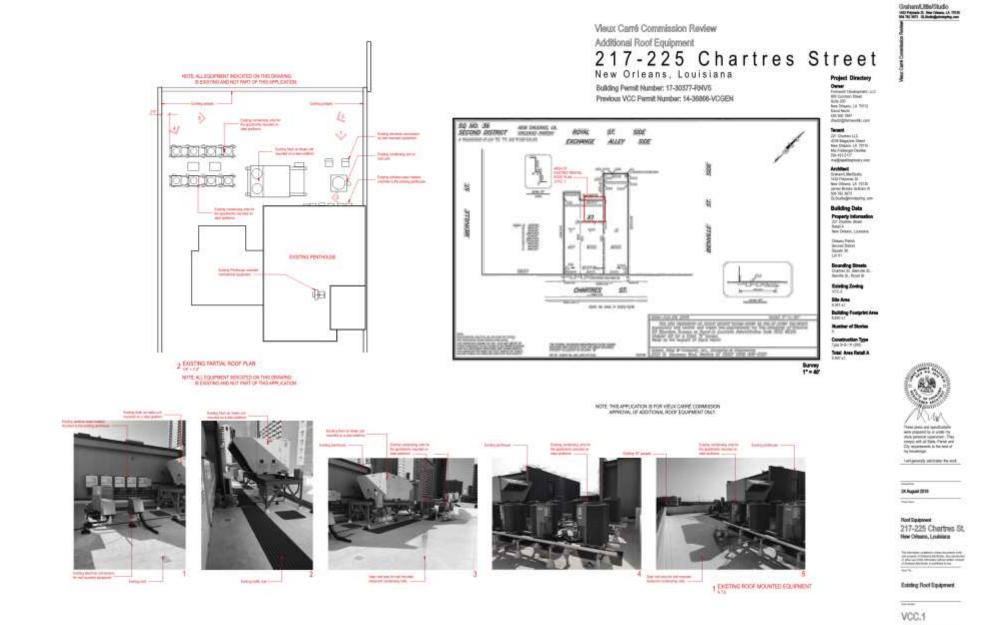
load, few Chapter 25 for all dough requirements for unitin lastness. Stamped uppublies to or Digitized Australia in the Date where the propert is hauted shell be prevented by the





VCC Architectural Committee

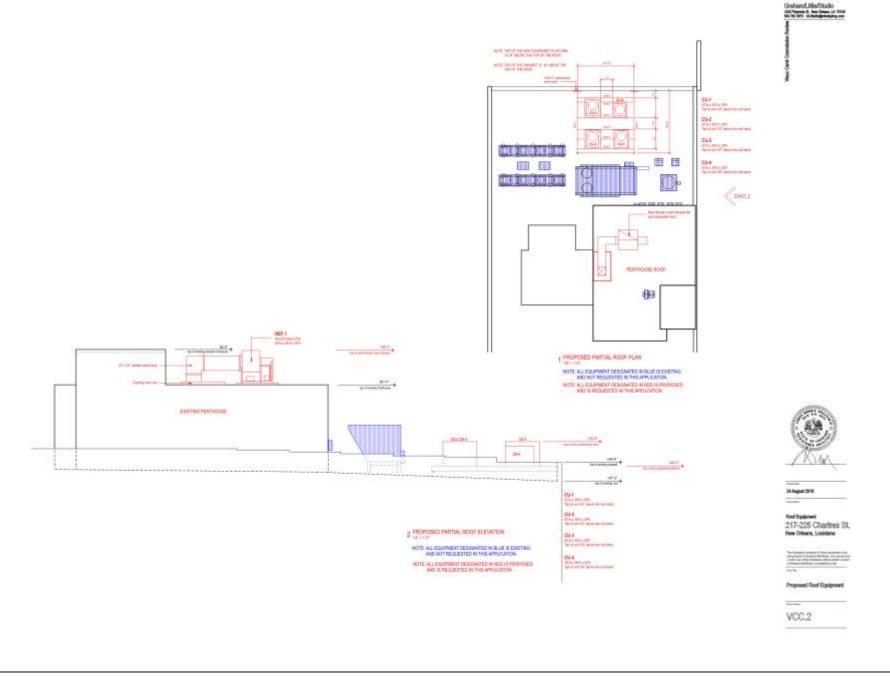
225 Chartres





225 Chartres

VCC Architectural Committee





225 Chartres



	Unit Report For CU-1,2,3	
Project 221 Charters		02/09/2018
Prepared By: Ricky Perret		12.34PM

Outdoor Unit Parameters 1 Unit Quantity: 1 Unit Model 38AUD Unit Size: 10 Tons Voltage: 206-3-60 Condenser Coll Al/Cu No. of DX Circuits 2	V-Ph-Hz
System Parameter System Quantity 2 Refrigerant Type PURON Compressor Quantity 2	
Compressor Type Scroll Std. Capacity Steps: 50, 100 Std. Min, Outdoor Temp(Cooling): 35.0 No, of Outdoor fans 2	"F

The summer of

Outdoor Unit Dimensions and Weight

Unit Length:	4' 11.4"	
Unit Width	3' 9.9"	
Unit Height:	4' 2.4"	
Unit Shipping Weight:		lb
Unit Operating Weight:		lb

Warranty Information (Note: for US & Canada only)

DUAL CIRCUITS SYSTEMS.

Unit Length: .

Unit Width:

Unit Height:

Unit Shipping Weight: Unit Operating Weight:

Indoor Unit Parameters

No. of Splits:

CONFIRMS WITH CONCEPT REJECTED SUBMIT SPECIFIED ITEM

M-K ENGINEERING, INC. CONSULTING ENGINEERS

Checking is only for general conformance with the design concept of the project and operated compliance with the information given in the contract documents. Any action shown is subject to the regularements of the plans and specifications. Contractor is responsible for dimensions, which shall be confirmed and correlated at the job site. fabrication processes and bechriques of contruction; coordination of his work. REVENDE ON THE DIMENSION DATE: 5-111-18 Indoor Unit Dimensions and Weight

Add Service Clearance for Accy Heater 2' 6.0"

Unit Model: Unit Size

Voltage .

40RUA

10 Tons

4' 1.0"

2' 4.2"

4' 8.1" .425 lb

425 lb

CONFORMS AS NOTED REVISE AND RESUBMIT

208-3-60 V-Ph-Hz

NOTE: Please see Warranty Catalog 808-218 for explanation of policies and ordering methods.

Ordering Information

Part Number	Description	Qua
Base Unit - Outdoor		
38AUDA12A0A5-0A0A0		2
	Base Unit	
	Al/Cu Condensing Coll	2
	Standard Refrigerant Options	2
	Service Options - None	2
	Electrical Options - None	2
	Packaging Options - Standard	2
	Standard Electrical Mechanical Controls	2
	Refrig Circ/Compressor Staging - Two Circuits/ Dual Stage	2
Accessories		
CALVHLGD011A00	Louvered Condenser Coil Hail Guard for Outdoor Unit	2
33CS2PP2S-03	Thermostat for Outdoor Unit	2
Base Unit - Indoor		

Commercial Split Systems Builder 1.39i

Page 1 of 34

225 Chartres

VCC Architectural Committee

Acoustics

Sound Power Levels, db re 10E-12 Watts

	Outdoor Unit (dB)	Indoor Unit (dB,Ducted)
A-Weighted Total Level	84.2	91.7
63Hz	86.3	98.6
125Hz	85.8	94.8
250Hz	81.4	90.6
500Hz	81.9	89.6
1000Hz	79.5	85.6

Commercial Split Systems Builder 1.39i

	ور Performance Summary For CU-1,2	
Project: 221 Charters Prepared By: Ricky Perret		02/09/2018 12:34PM

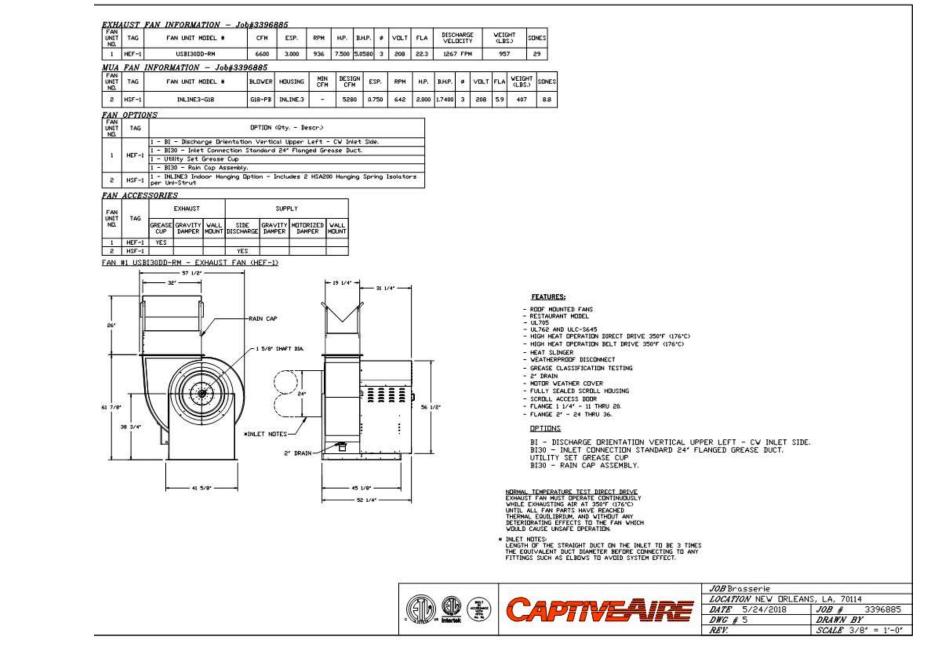
2000Hz	75.1	83.6
4000Hz	71.9	79.6
8000Hz	68.9	NA
Sound Message	Sound for	Sound for
	AUD012	RUA012

Acoustic Notes:

1. The acoustic center of the unit is located at the geometric center of the unit.

2. All estimated sound power levels, dB re 1 Pico watt should not be guaranteed or certified as being the actual sound power levels.






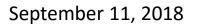


VCC Architectural Committee



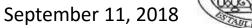
336 Decatur



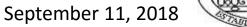














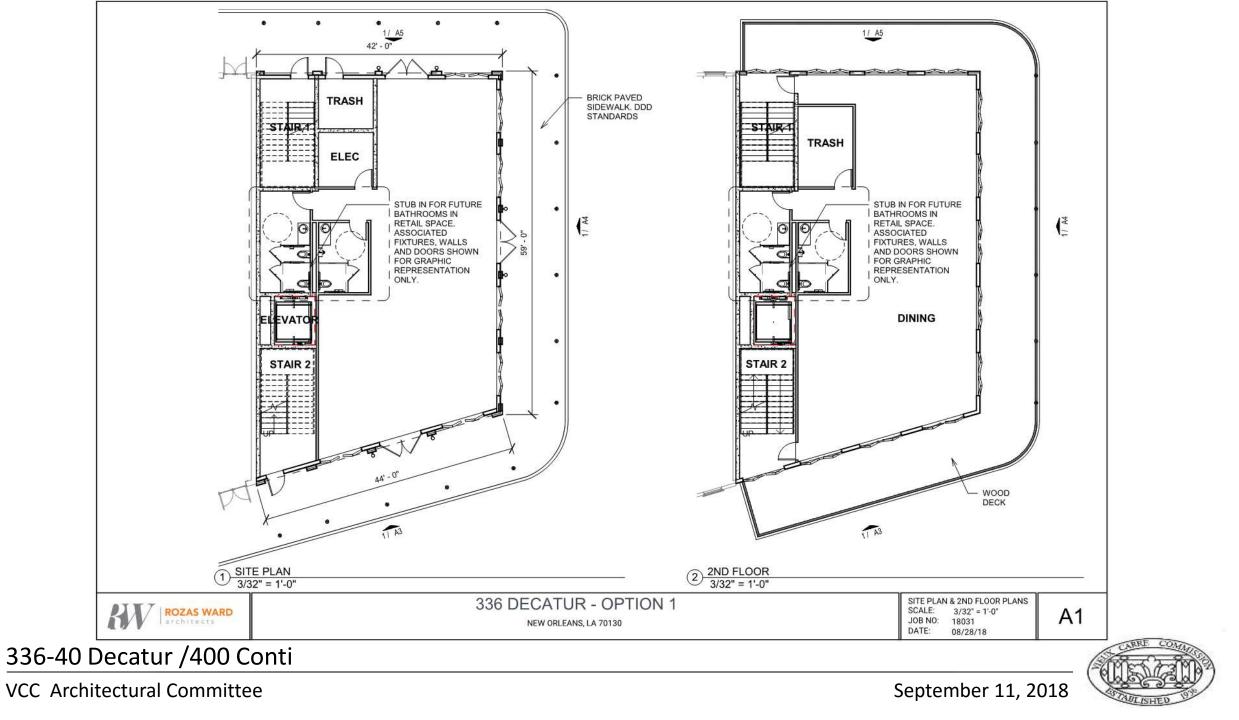


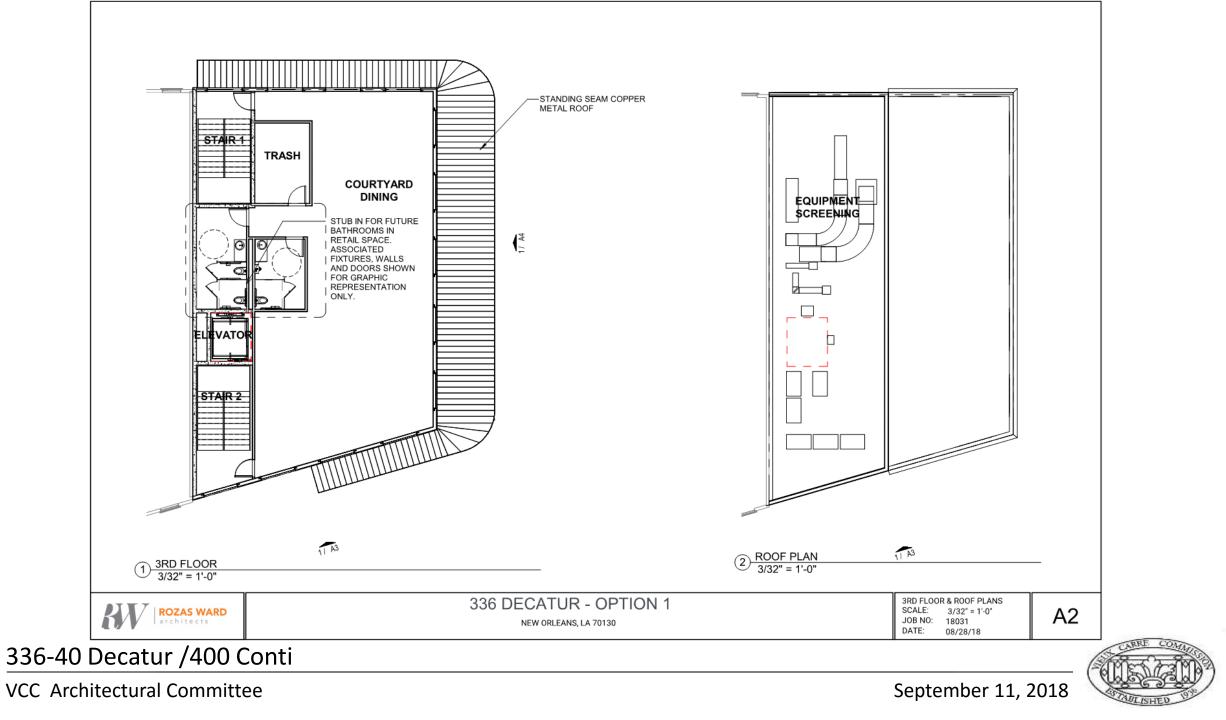


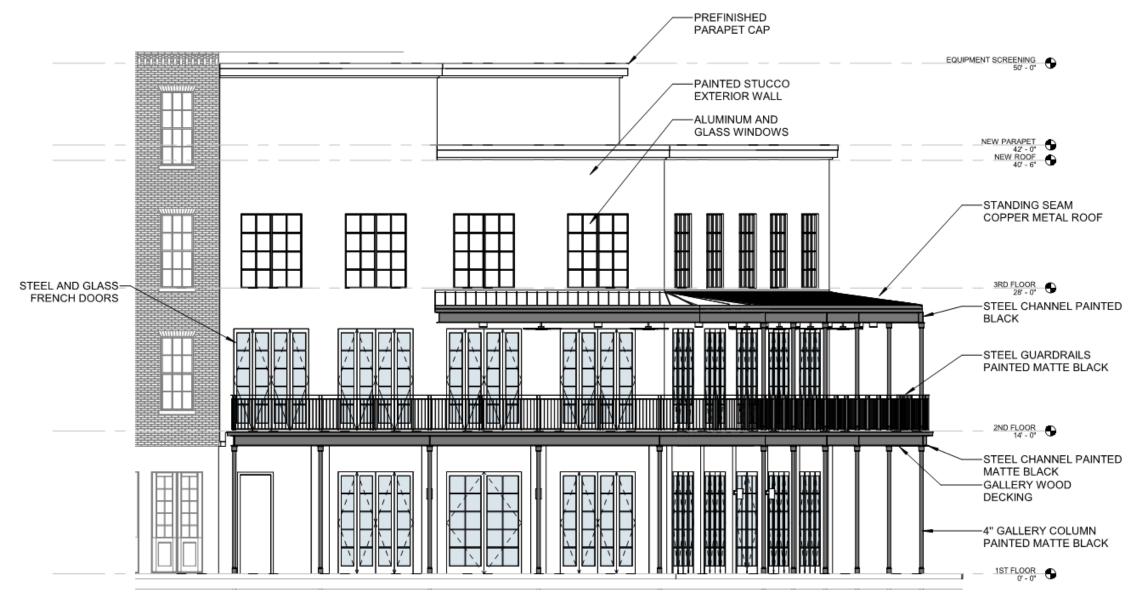


336-40 Decatur /400 Conti









DECATUR STREET ELEVATION 1/8" = 1'-0"


336-40 Decatur /400 Conti

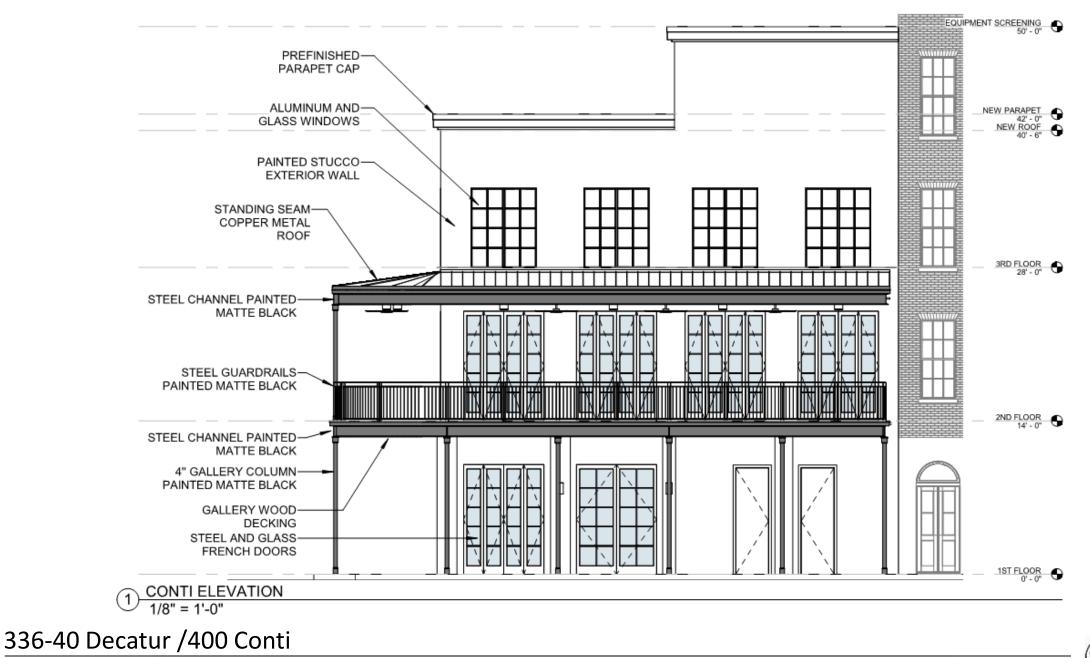




1 N. PETERS ELEVATION 1/8" = 1'-0"

336-40 Decatur /400 Conti

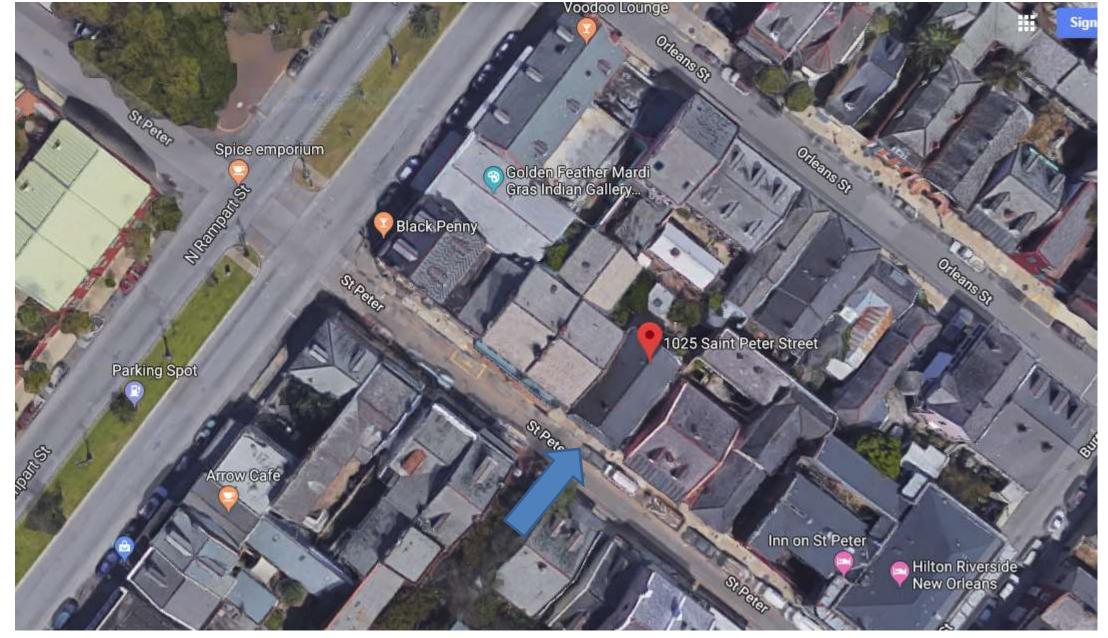















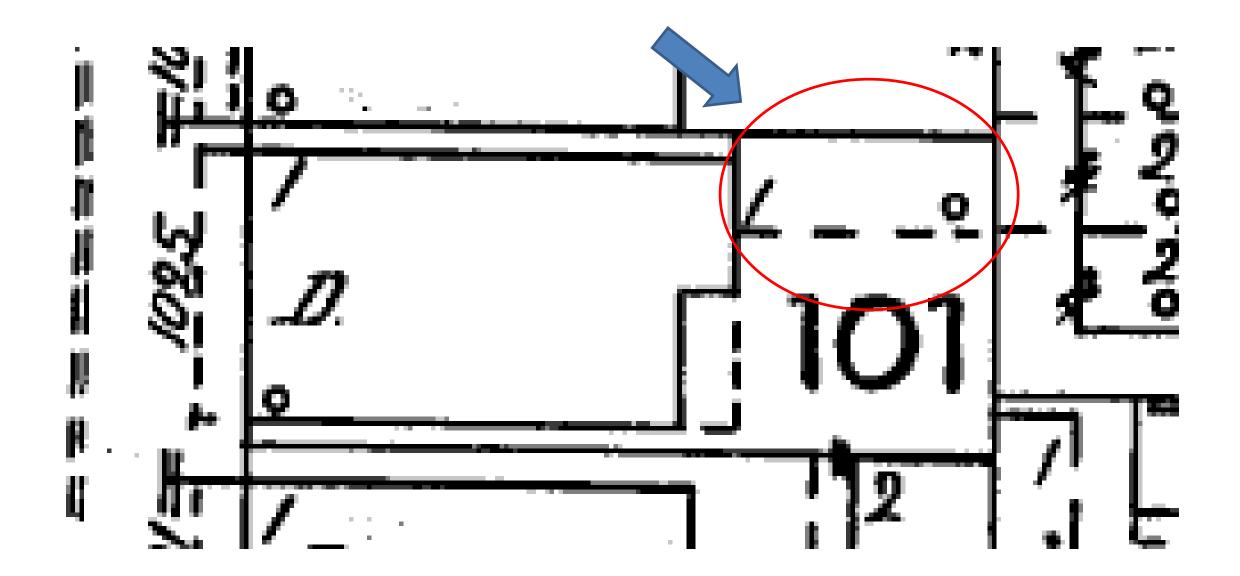






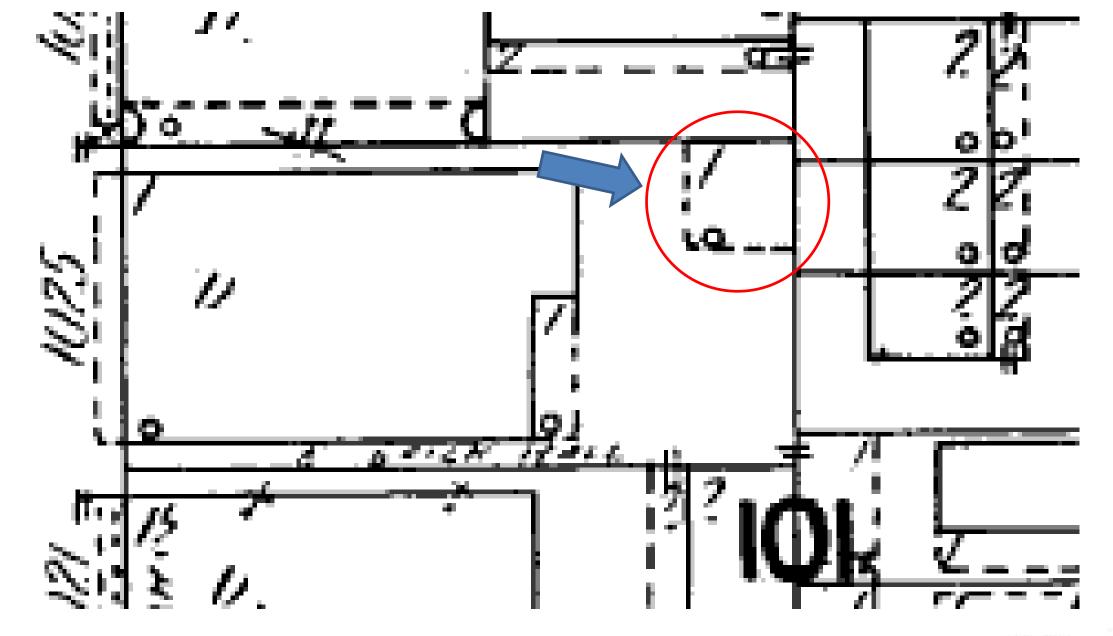
1025 St Peter – Portions of Building Proposed for Demolition





1025 St Peter – One Story open air structure seen in 1896 Sanborn



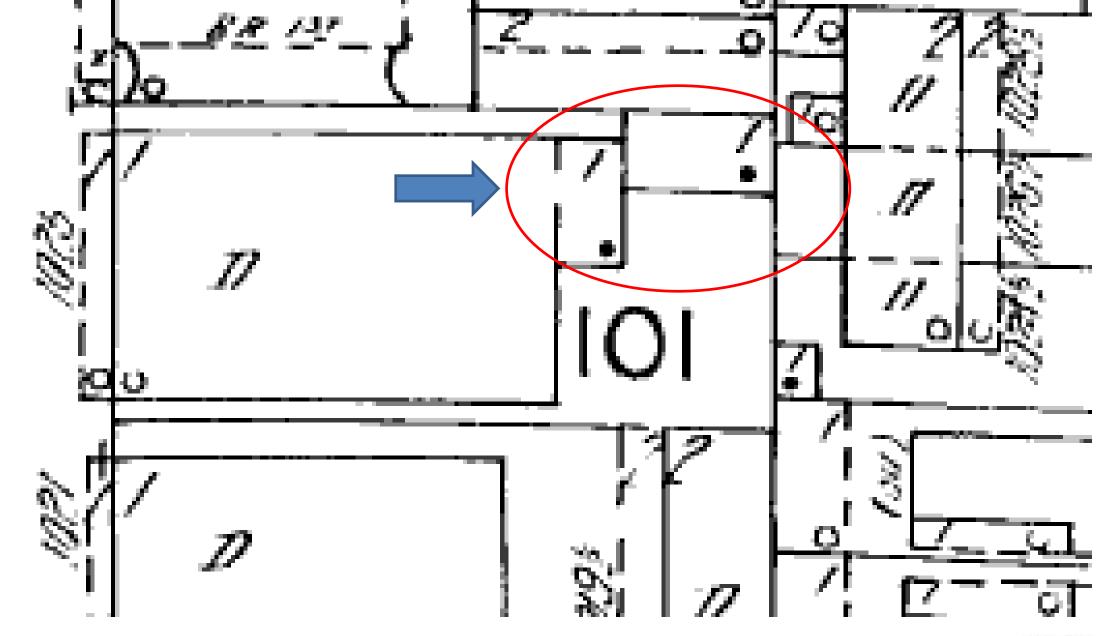


1025 St Peter – One Story open air structure in corner of property only; seen in 1908 Sanborn



VCC Architectural Committee

September 11, 2018



1025 St Peter – One Story structures similar to current arrangement; seen in 1940 Sanborn



VCC Architectural Committee

September 11, 2018



1025 St Peter - 1964

September 11, 2018






September 11, 2018


















1025 St Peter - 2004



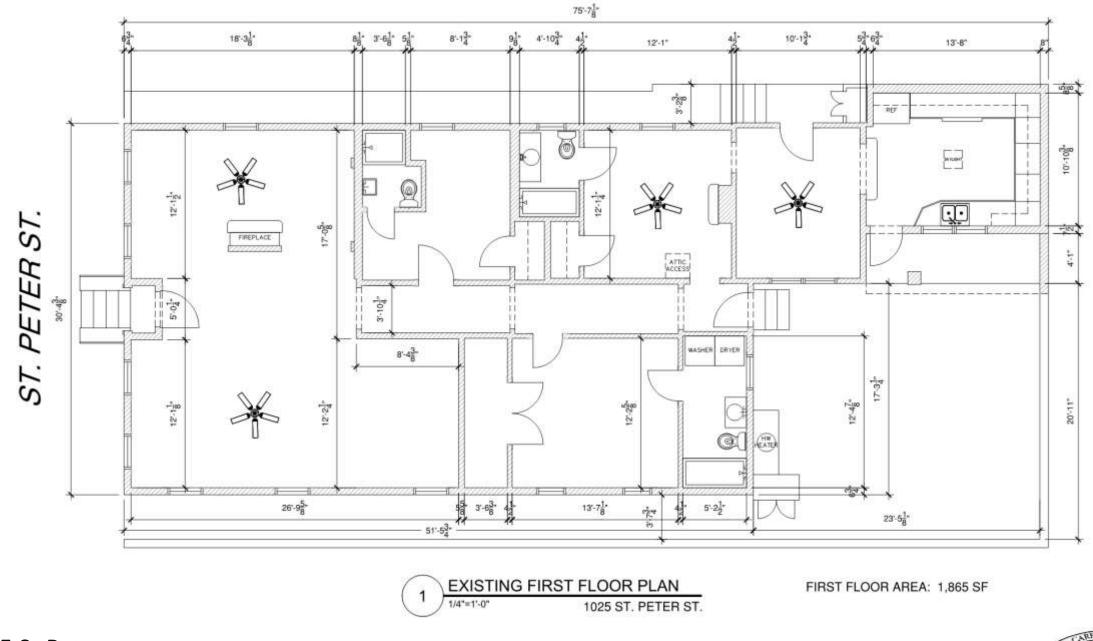
1025 St Peter - 2004



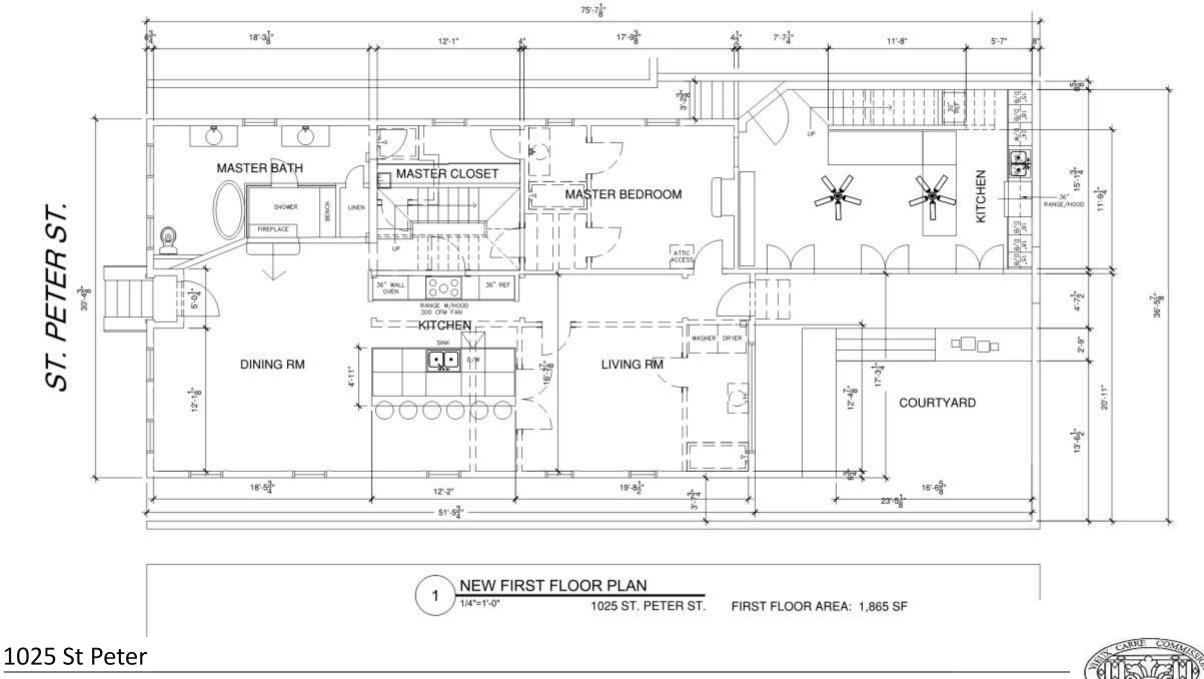
1025 St Peter - 2004



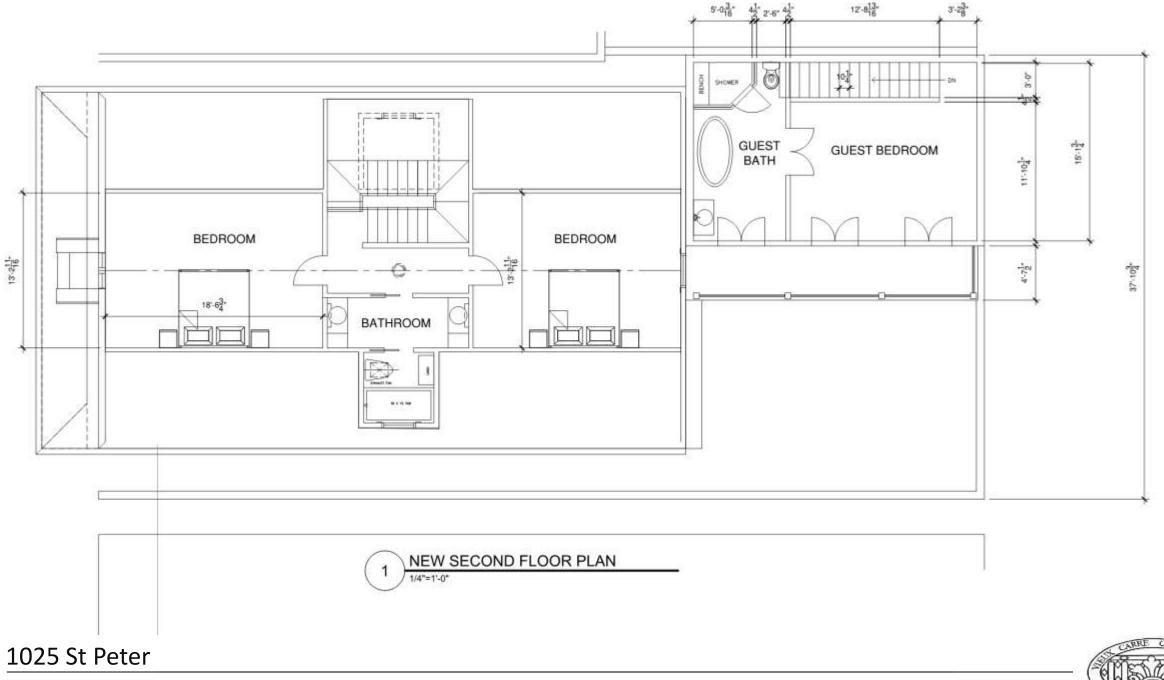




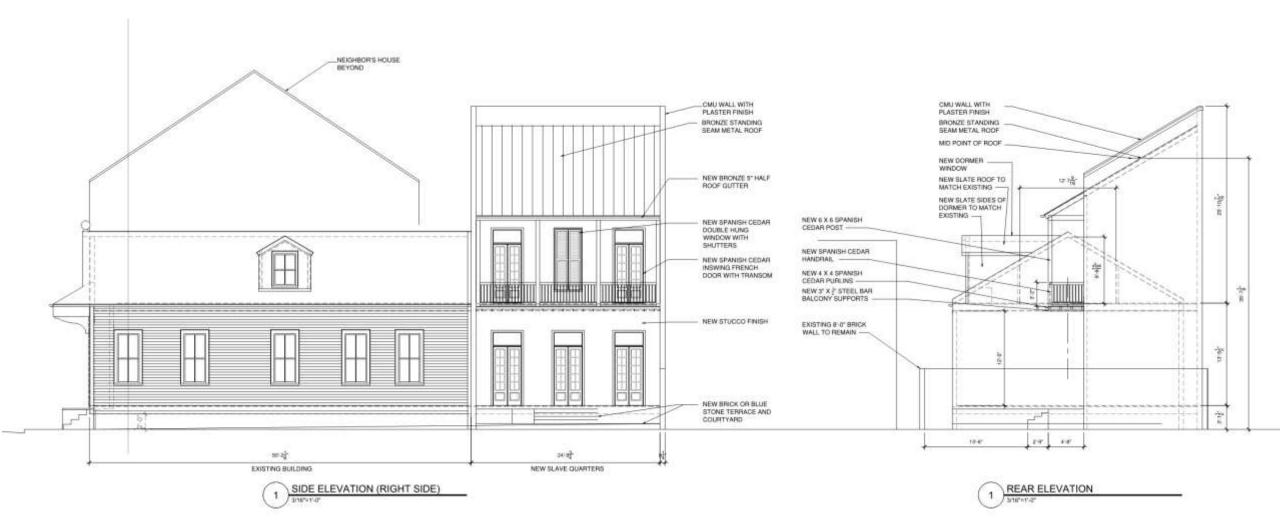




September 11, 2018



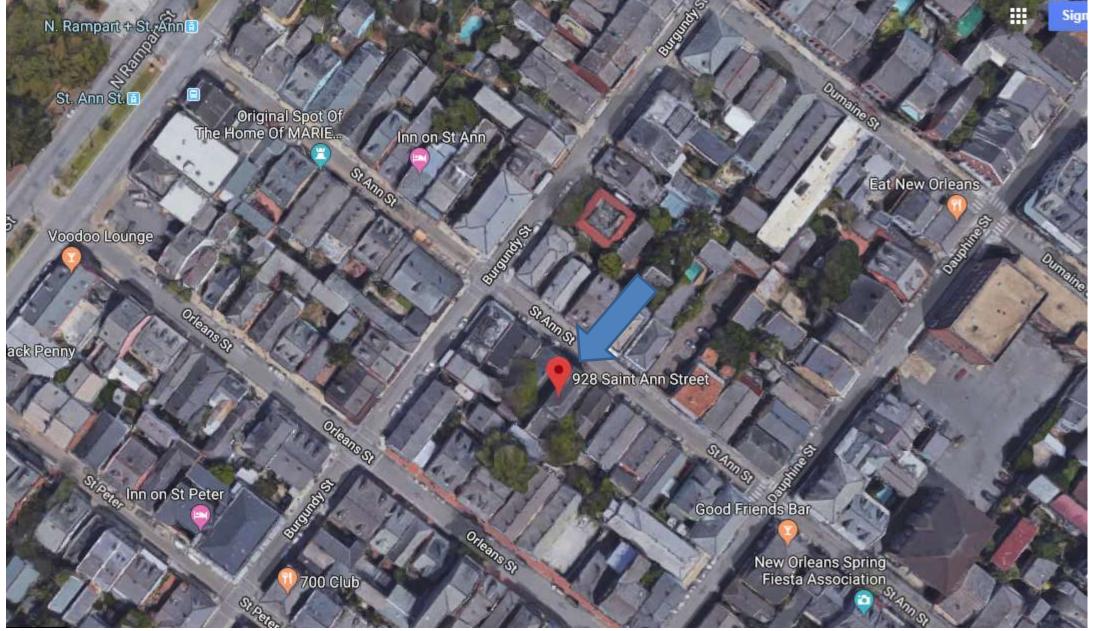





1025 St Peter






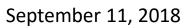


CARLE CORNER

















VCC Architect







928 St An VCC Architect



VCC Architect























928 St An VCC Architect







VCC Architect





































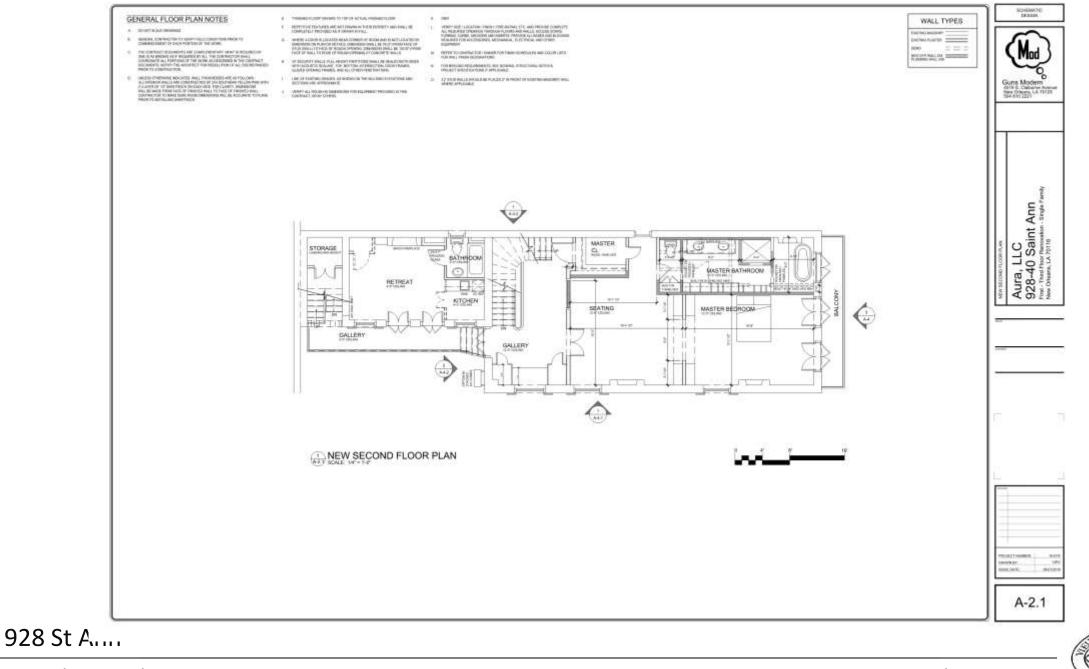




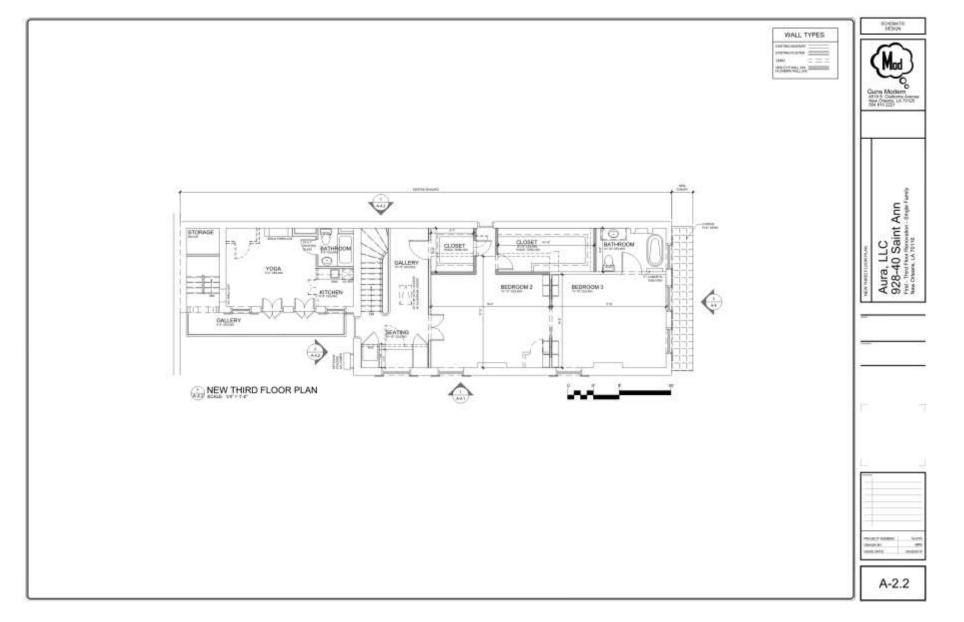




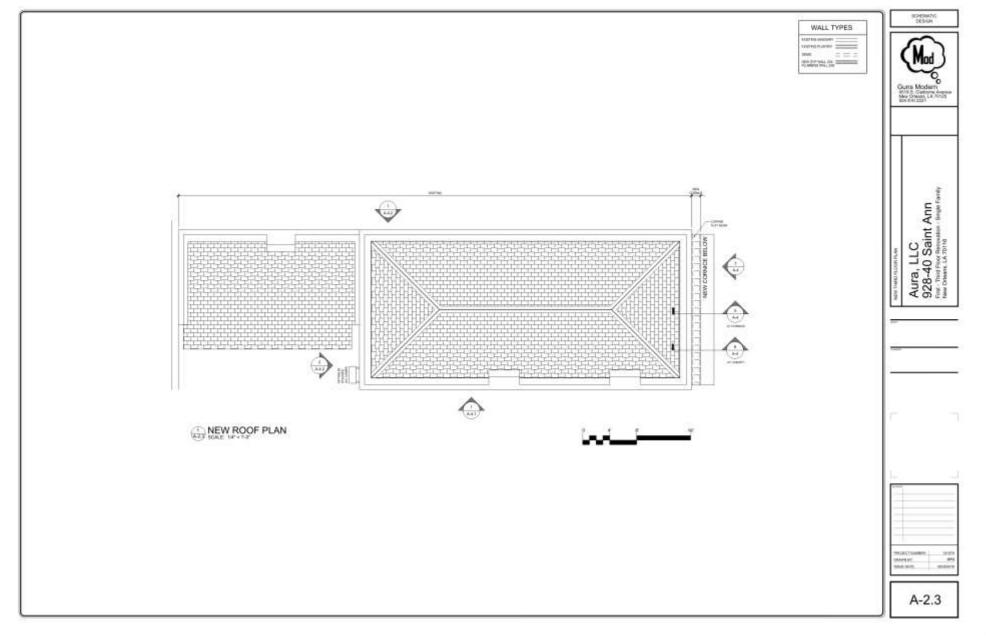




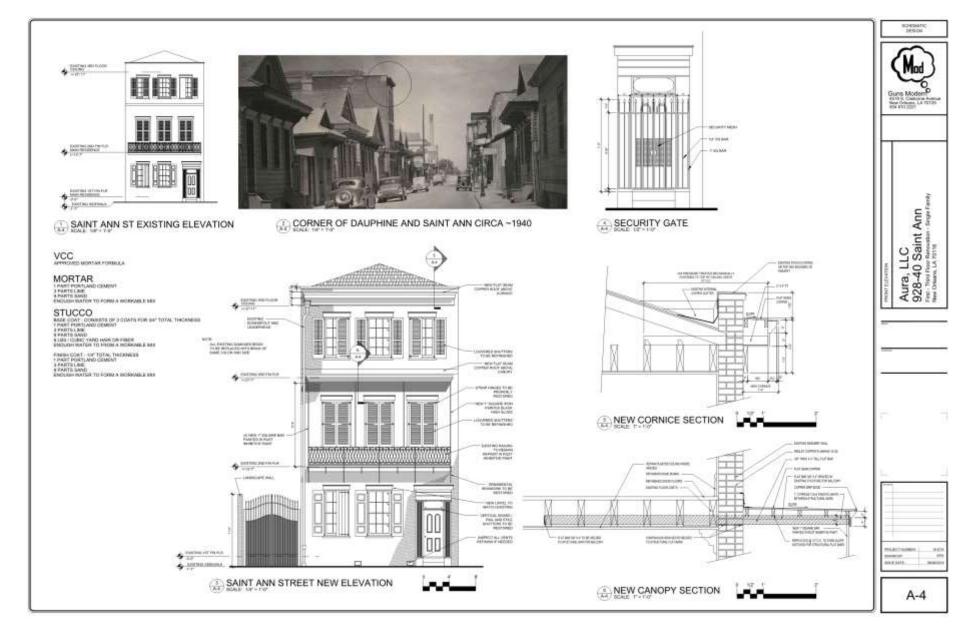




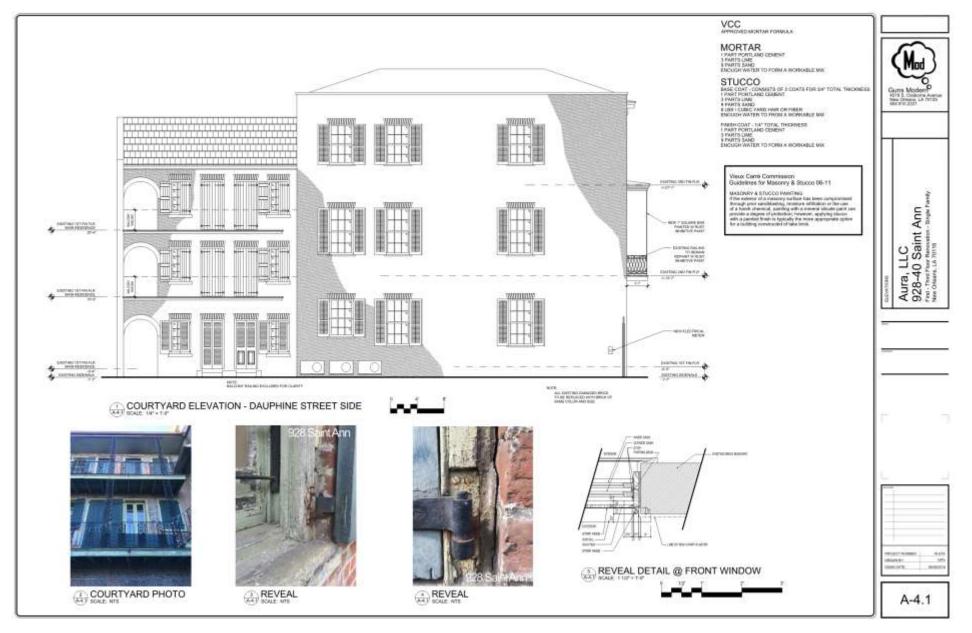













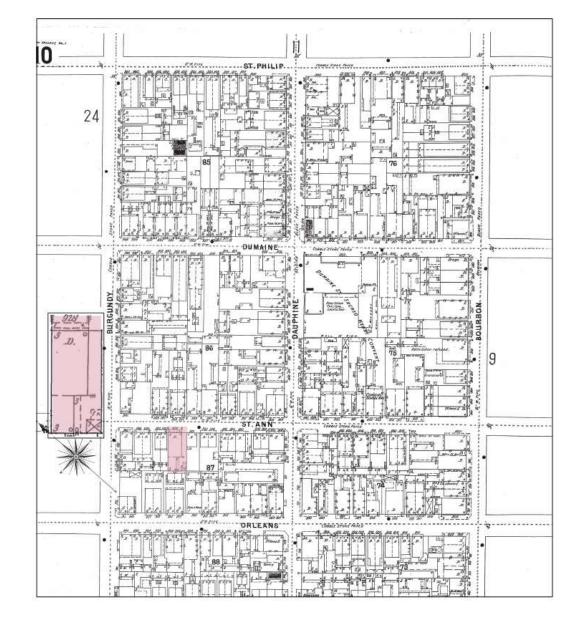






928 St. Ann Street, 2018



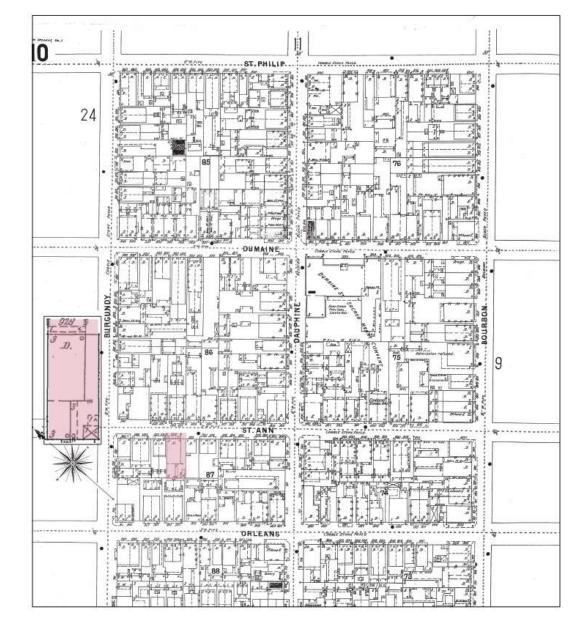





928 St. Ann Street, New Orleans, LA

VCC Architectural Committee

September 11, 2018



COMPARABLE NO. 1: 827 BURGUNDY STREET (built 1830s) Photo: c.1940s-50s (Walter Cook Keenan, Vieux Carre Survey)



CARPE COMME

928 St Ann

COMPARABLE NO. 2: 620-22 DUMAINE STREET (built c. 1840) Photo: 1963 (Dan S. Leyrer, Vieux Carre Survey) Inset illustration: c.1915 (Earl Horter, Vieux Carre Survey)



928 St Ann

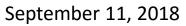


Appeals and Violations









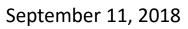




September 11, 2018



























September 11, 2018







September 11, 2018

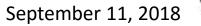
528 N Rampart VCC Architectural Committee







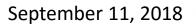
528 N Rampart – Alleyway door in 2014








528 N Rampart – Alleyway gate installed without permits







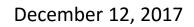
528 N Rampart – Alleyway gate installed without permits







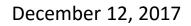






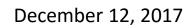
















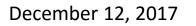
700 Bourbon VCC Architectural Committee



700 Bourbon VCC Architectural Committee

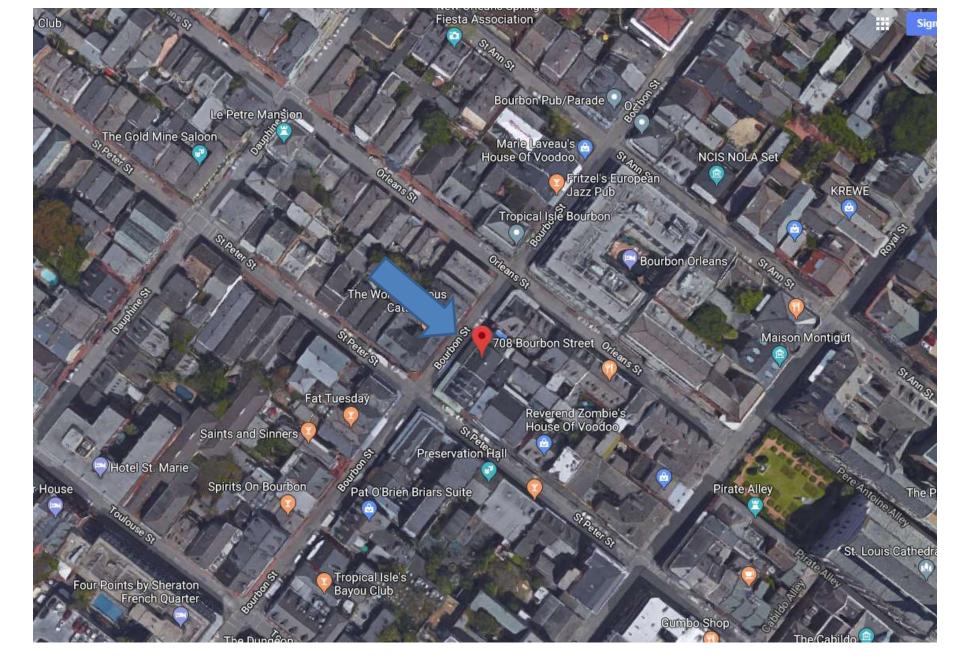








706-08 Bourbon

























811 Toulouse





CONTRACTOR OF

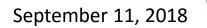


601-605 Bourbon, 811 Toulouse VCC Architectural Committee





811 ToulouseVCC Architectural Committee





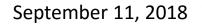


811 Toulouse – 2009 Prior to Awning Installation





811 Toulouse – 2009 Prior to Awning Installation







811 Toulouse





811 Toulouse

