Vieux Carré Commission Meeting

Wednesday, June 22, 2022

Chairperson's Report

Director's Report

Preserving the Spirit of the Vieux Carré

DONATE BECOME A MEMBER

VCC Foundation

Storm Preparedness

We know storms are scary and stressful. Additionally, being the caretaker of a historic property in the Vieux Carré Historic District adds a layer of complexity. We want to help make it as easy for you as possible to be ready. Together with the Vieux Carré Commission, we've created this easyto-read flyer to help you both prepare before the storm arrives as well as guide you through the steps for caring for your property after the storm leaves.

DOWNLOAD THE STORM READY FLYER

The best time to prepare for a hurricane is before hurricane season, but we know that hurricanes aren't the only storms in our region. Each chapter of the Design Guidelines addresses storm preparedness that you can do seasonally and annually (ahead of hurricane season). Check out "Storm Preparedness" in the Index for all the ways you can prepare!

DESIGN GUIDELINES

STORM READY

Before

Fasten pre-fitted plywood panels windows and doors to secure all openings

- Close and lock shutters, if possible (zip-ties are a great way to secure shutters without locks while keeping the historic integrity intact)
- Check the roof for any loose tiles or decorative details that could become projectiles: clear away and repair as necessary
- Trim and clear dead tree limbs as they can snap and become airborne in the event of a storm or high wind
- Remove or secure all exterior furniture on balconies and in courtyards
- Ensure gutters and downspouts are securely fastened to the building
- Clear drain paths and rake leaves

After

 Cantact staff prior to conducting ANY work on the exterior of the building, even if not visible from the public right of way, to secure the proper permits

Walk carefully around the outside of your nome to check structural damage

- Carefully clean debris and broken glass, board up any damaged openings with plywood using as few fasteners as possible (take photos of the damage first)
- If it's necessary to tarp your roof, please secure and weatherize your roof then contact the VCC.

For broken or damaged windows, please secure your property as needed by covering them with tarp or plywood, then contact the VCC.

Ask the staff any questions via email at vcc@nola.gov! They will be available via email and respond as quickly as possible. They want to help!

All repair work that matches the existing condition can be approved at the staff level to expedite the process, but don't forget your permit at: https://www.nola.gov/onestop/

STAY INFORMED:

Value Dame Commission noise growtwork NOLA Ready: ready noise growtwork (Dame 2 - Dames - Guarantee verbandstorm or growtwork) Dame 2 - VCC: Information: verbandstorm or growtwork (Norm)

DID YOU KNOW?

Each chapter of the Design Guidelines addresses storm preparedness that you can do seasonally and annually (shead of hum cans, season). Chack out "Storm Preparedness" in the Index for all the ways you can prepared

STORM READY

Before

Fasten pre-fitted plywood panels windows and doors to secure all openings

Close and lock shutters, if possible (zip-ties are a great way to secure shutters without locks while keeping the historic integrity intact)

Check the roof for any loose tiles or decorative details that could become projectiles; clear away and repair as necessary

Trim and clear dead tree limbs as they can snap and become airborne in the event of a storm or high wind

Remove or secure all exterior furniture on balconies and in courtyards

Ensure gutters and downspouts are securely fastened to the building

Clear drain paths and rake leaves

After

Contact staff prior to conducting ANY work on the exterior of the building, even if not visible from the public right of way, to secure the proper permits

Walk carefully around the outside of your home to check structural damage

Carefully clean debris and broken glass; board up any damaged openings with plywood using as few fasteners as possible (take photos of the damage first)

If it's necessary to tarp your roof, please secure and weatherize your roof then contact the VCC.

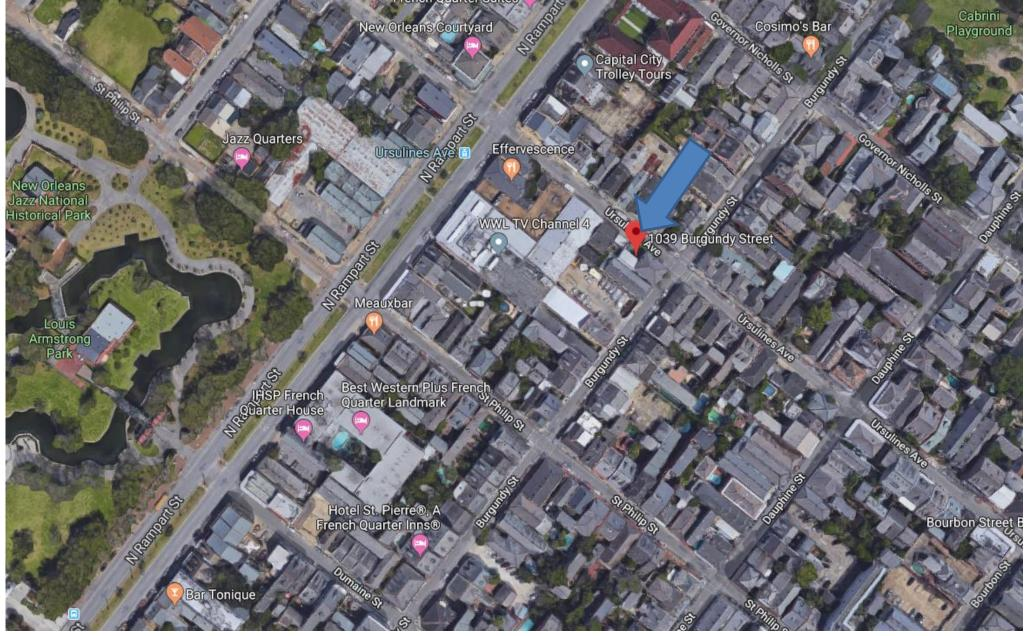
For broken or damaged windows, please secure your property as needed by covering them with tarp or plywood, then contact the VCC.

Ask the staff any questions via email at vcc@nola.gov! They will be available via email and respond as quickly as possible. They want to help!

All repair work that matches the existing condition can be approved at the staff level to expedite the process, but don't forget your permit at: https://www.nola.gov/onestop/

STAY INFORMED:

Other Business











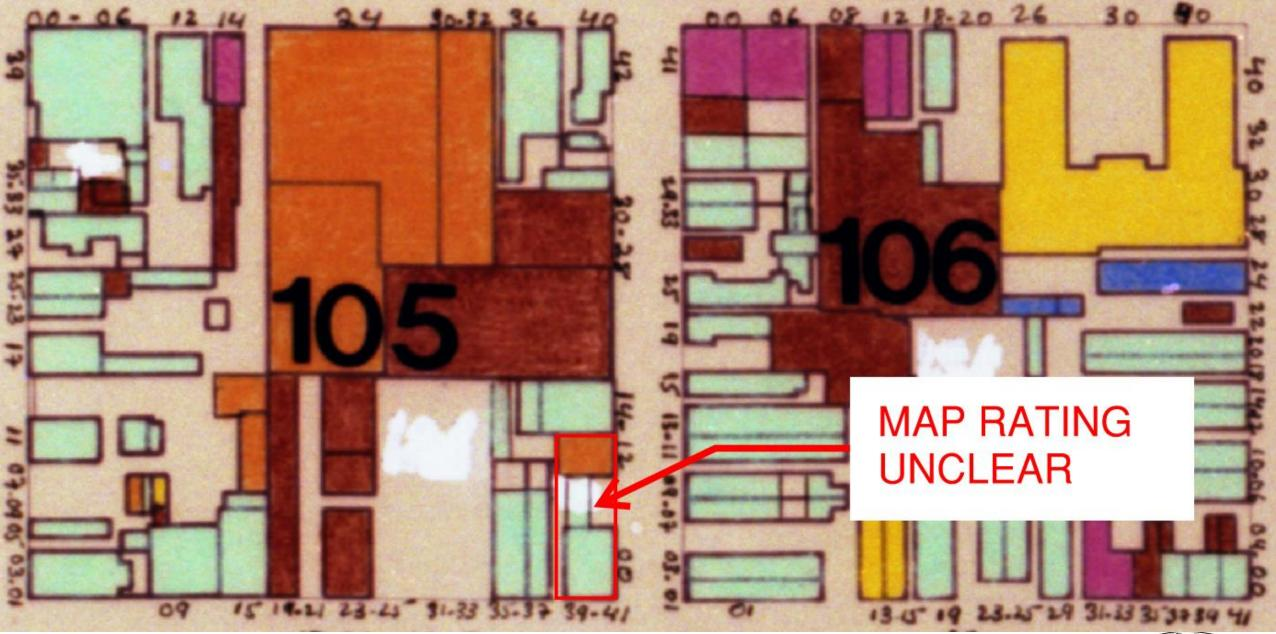


1039 Burgundy – 1964

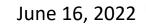
VCC Architectural Committee



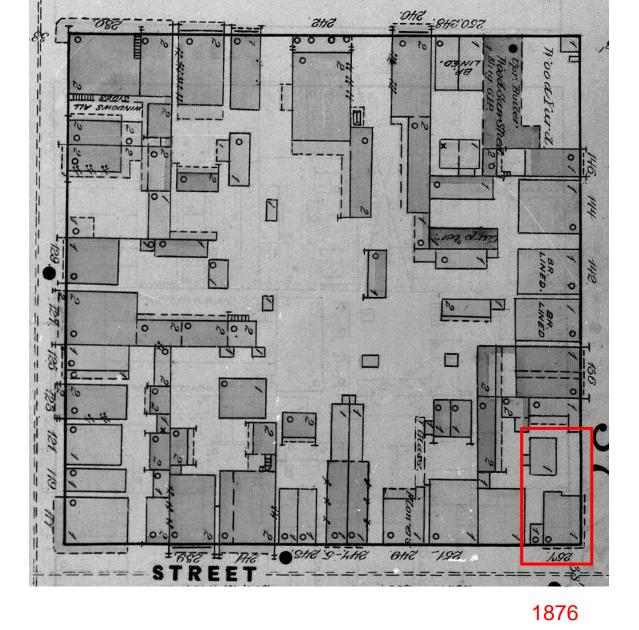
June 16, 2022

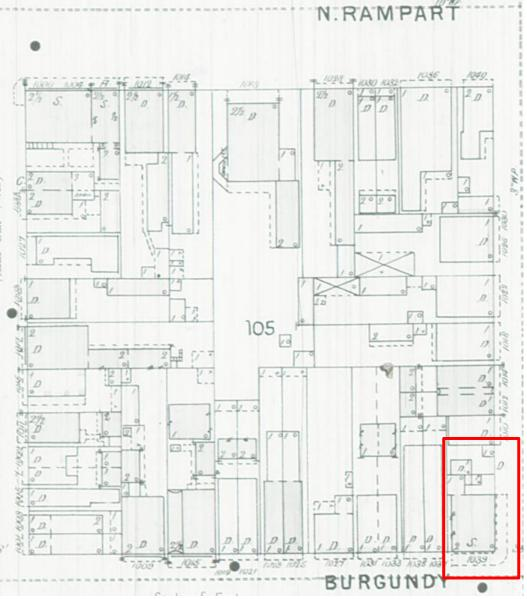


1039 Burgundy – service ell rating









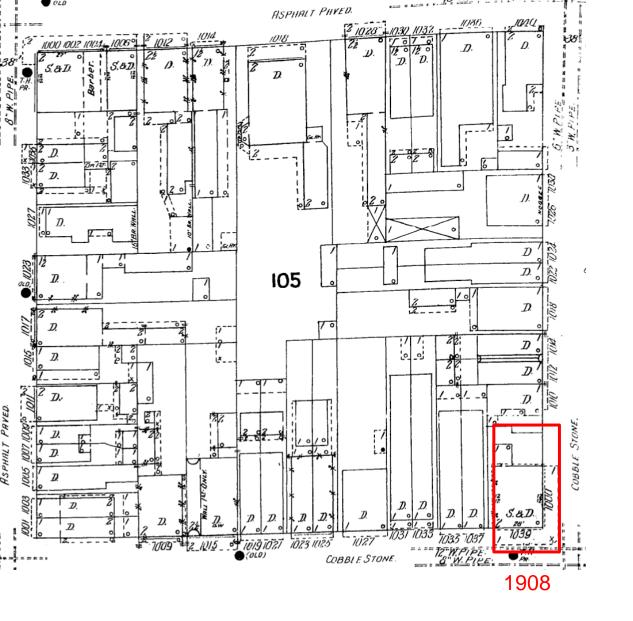
1896

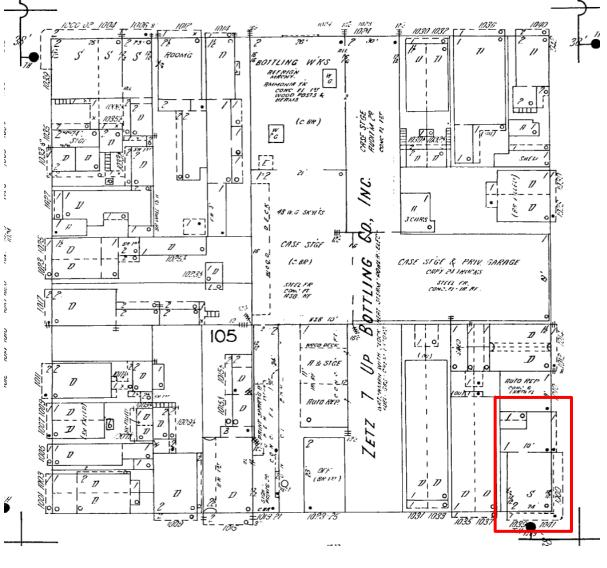
1039 Burgundy – service ell not present

VCC Architectural Committee

June 16, 2022



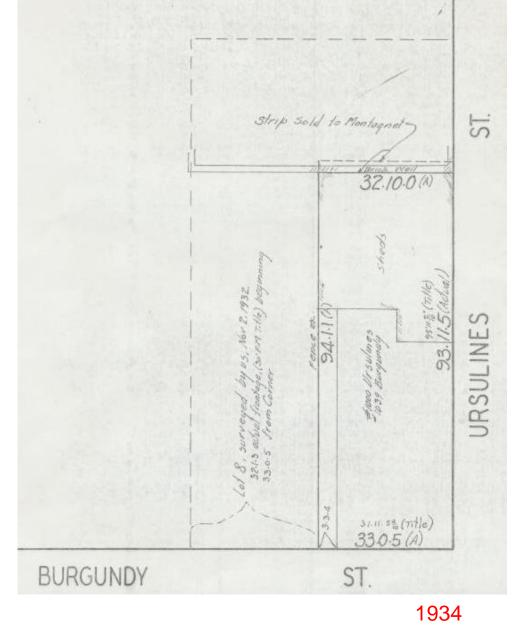




1940



1039 Burgundy – service ell not present





1964

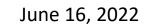


1039 Burgundy – service ell not present

VCC Architectural Committee

June 16, 2022













CARE COMME

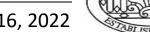
VCC Architectural Committee

June 16, 2022




























June 16, 2022

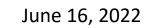



















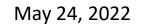
1039 Burgundy – proposed rating

Change of Use






410 Bourbon VCC Architectural Committee

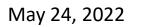






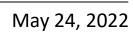




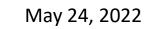










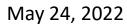






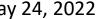
410 Bourbon VCC Architectural Committee






































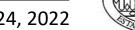






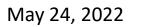






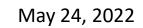








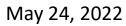




























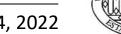


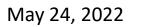


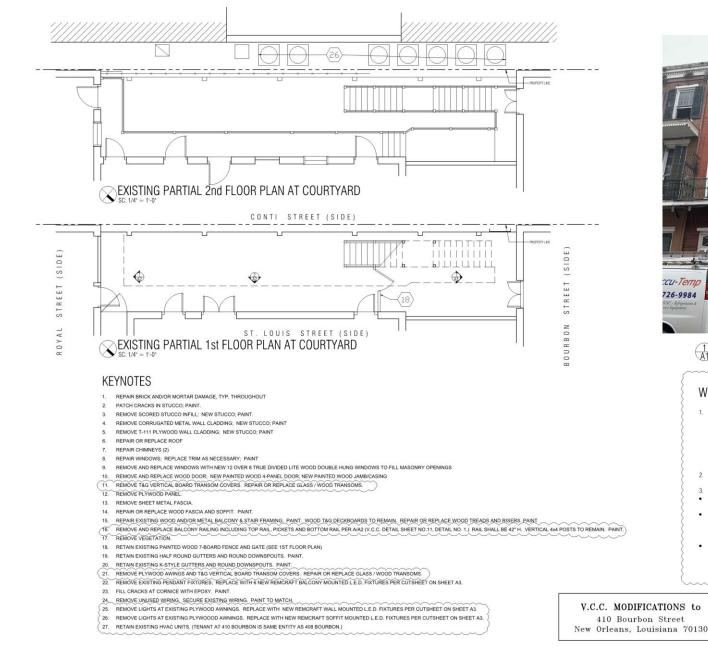















VCC Architectural Committee



NOTE: DRAWING SCALES

70124

LKHarmon Architects

Professional Architectural Corporation

6238 Argonne Boulevard leans Louisiana

New Orleans Louisiana 504.485.5870 harmon@kharmonarch





.18.2022

2.4.2022

D ON 24*x36* SHE

AL

LKH #6021



KEYNOTES

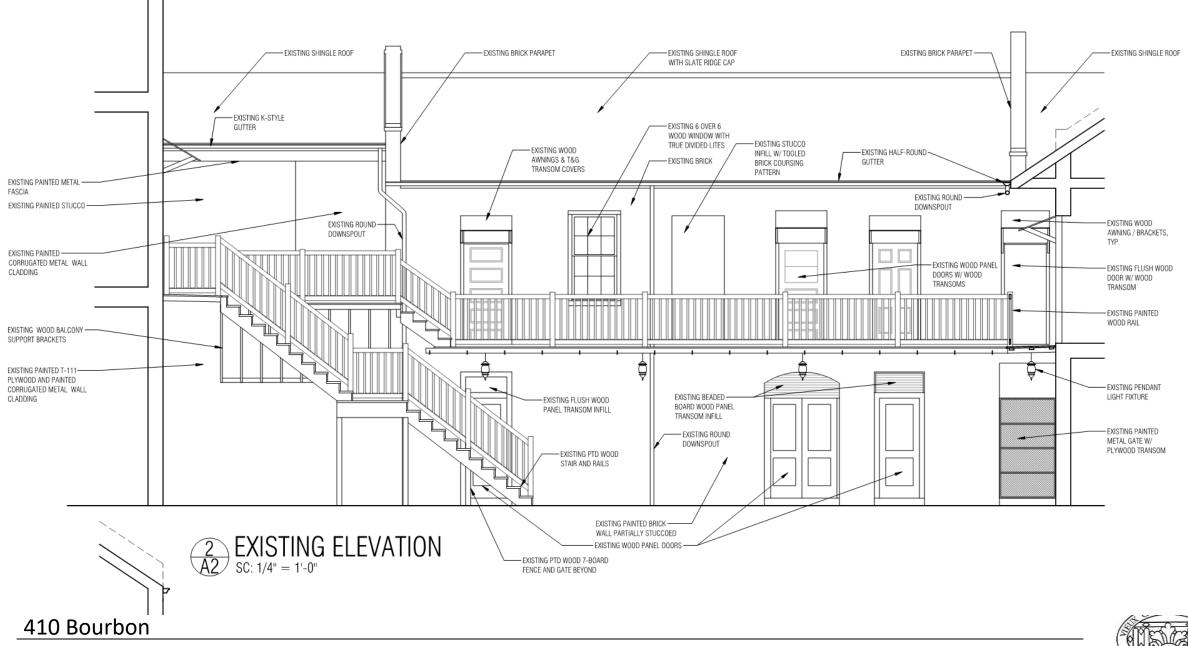
- 1. REPAIR BRICK AND/OR MORTAR DAMAGE, TYP. THROUGHOUT
- 2. PATCH CRACKS IN STUCCO; PAINT.
- 3. REMOVE SCORED STUCCO INFILL; NEW STUCCO; PAINT.
- 4. REMOVE CORRUGATED METAL WALL CLADDING; NEW STUCCO; PAINT
- 5. REMOVE T-111 PLYWOOD WALL CLADDING; NEW STUCCO; PAINT
- 6. REPAIR OR REPLACE ROOF
- 7. REPAIR CHIMNEYS (2)
- 8. REPAIR WINDOWS; REPLACE TRIM AS NECESSARY; PAINT
- 9. REMOVE AND REPLACE WINDOWS WITH NEW 12 OVER 8 TRUE DIVIDED LITE WOOD DOUBLE HUNG WINDOWS TO FILL MASONRY OPENINGS
- 10. REMOVE AND REPLACE WOOD DOOR; NEW PAINTED WOOD 4-PANEL DOOR; NEW PAINTED WOOD JAMB/CASING
- 11. REMOVE T&G VERTICAL BOARD TRANSOM COVERS. REPAIR OR REPLACE GLASS / WOOD TRANSOMS.
- 12. REMOVE PLYWOOD PANEL.
- 13. REMOVE SHEET METAL FASCIA.
- 14. REPAIR OR REPLACE WOOD FASCIA AND SOFFIT. PAINT.
- 15. REPAIR EXISTING WOOD AND/OR METAL BALCONY & STAIR FRAMING; PAINT, WOOD T&G DECKBOARDS TO REMAIN. REPAIR OR REPLACE WOOD TREADS AND RISERS, PAINT.
- 16. REMOVE AND REPLACE BALCONY RAILING INCLUDING TOP RAIL, PICKETS AND BOTTOM RAIL PER A/A2 (V.C.C. DETAIL SHEET NO.11, DETAIL NO. 1.) RAIL SHALL BE 42" H. VERTICAL 4x4 POSTS TO REMAIN. PAINT.
- 17. REMOVE VEGETATION.
- 18. RETAIN EXISTING PAINTED WOOD 7-BOARD FENCE AND GATE (SEE 1ST FLOOR PLAN)
- 19. RETAIN EXISTING HALF ROUND GUTTERS AND ROUND DOWNSPOUTS. PAINT.
- 20. RETAIN EXISTING K-STYLE GUTTERS AND ROUND DOWNSPOUTS. PAINT.
- 21. REMOVE PLYWOOD AWINGS AND T&G VERTICAL BOARD TRANSOM COVERS. REPAIR OR REPLACE GLASS / WOOD TRANSOMS.
- 22. REMOVE EXISTING PENDANT FIXTURES; REPLACE WITH 6 NEW REMCRAFT BALCONY MOUNTED L.E.D. FIXTURES PER CUTSHEET ON SHEET A3.
- 23. FILL CRACKS AT CORNICE WITH EPOXY. PAINT.
- 24. REMOVE UNUSED WIRING. SECURE EXISTING WIRING. PAINT TO MATCH.
- 25. REMOVE LIGHTS AT EXISTING PLYWOOD AWNINGS. REPLACE WITH NEW REMCRAFT WALL MOUNTED L.E.D. FIXTURES PER CUTSHEET ON SHEET A3.
- 26. REMOVE LIGHTS AT EXISTING PLYWOOOD AWNINGS. REPLACE WITH NEW REMCRAFT SOFFIT MOUNTED L.E.D. FIXTURES PER CUTSHEET ON SHEET A3.
- 27. RETAIN EXISTING HVAC UNITS. (TENANT AT 410 BOURBON IS SAME ENTITY AS 408 BOURBON.)

V.C.C. MO 410 Bo New Orleans

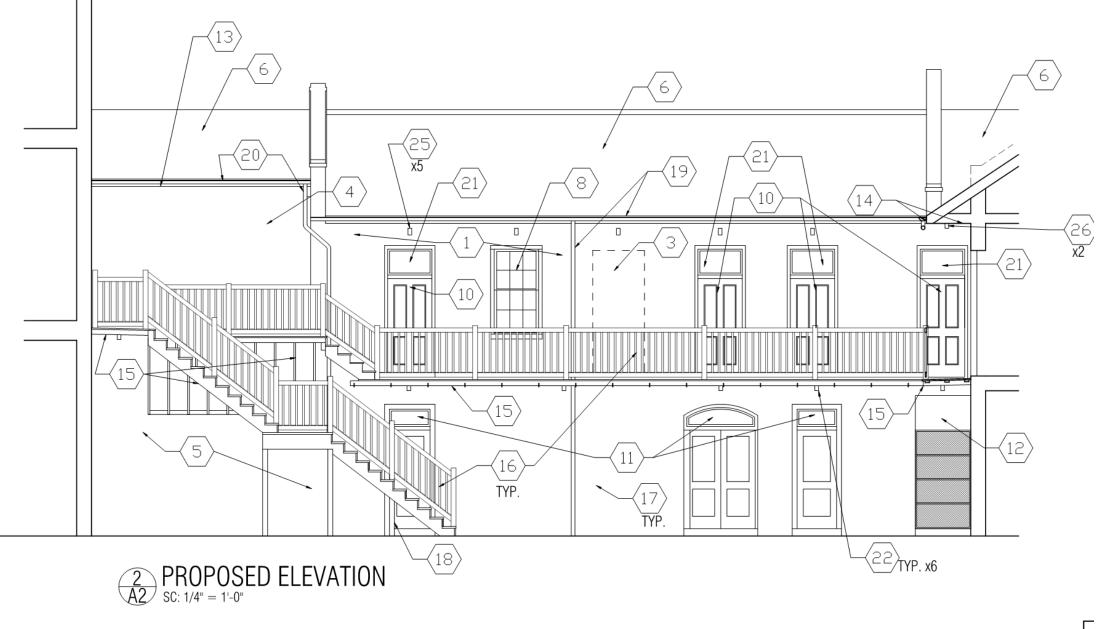


VCC Architectural Committee

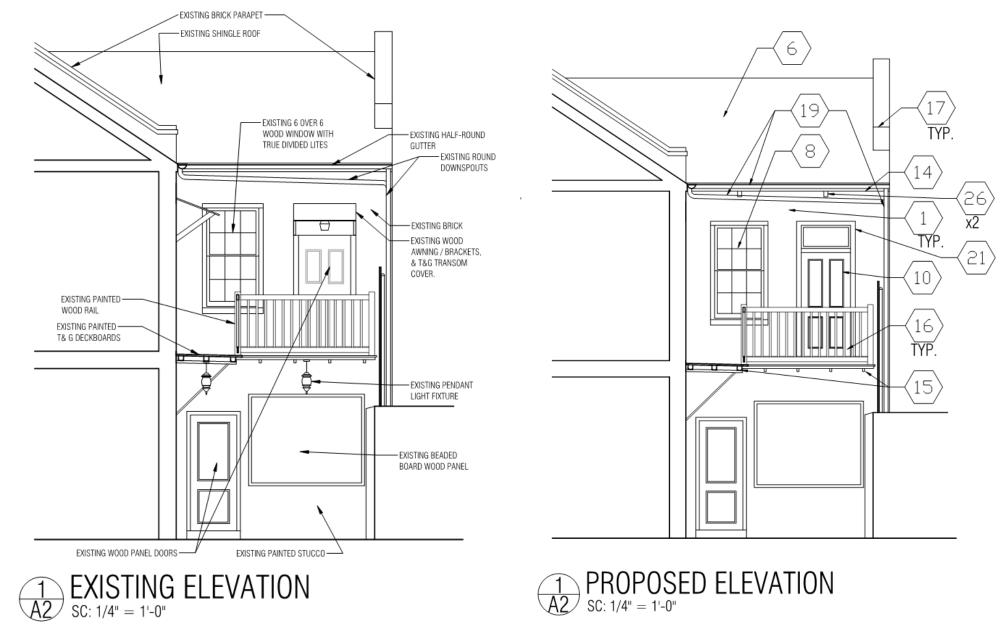
410 Bourbon



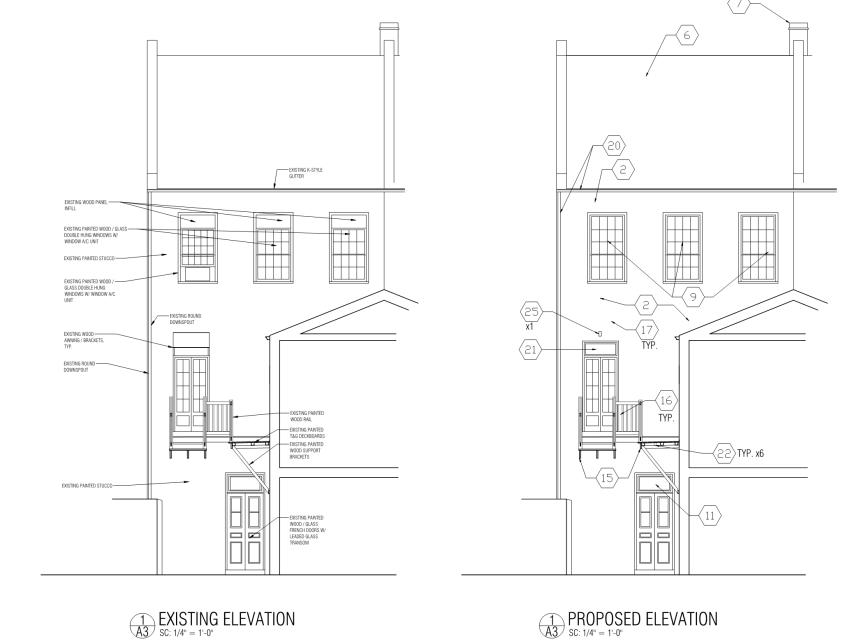












VCC Architectural Committee

May 24, 2022



